


COURSE STRUCTURE

Bachelor of Engineering

Electrical Engineering

Under Choice Based Credit System (CBCS)





Semester I

Sr.	Subject Name	Subject	Credit	Tea	_	Sche /eek	me Per	The	Ma	inatio arks Prac	n etical	
No.	Subject Nume	Code	Credit	Th	Tu	P	Total	E	M	V	I	Total Marks
1	Engineering Mathematics-I	FEB110001	5	3	2	0	5	70	30	30	20	150
2	Elements Of Mechanical Engineering	FEB110202	5	4	0	2	6	70	30	30	20	150
3	Communication Skill	FEB110003	4	3	1	0	4	70	30	30	20	150
4	Elements Of Electrical Engineering	FEB110304	5	4	0	2	6	70	30	30	20	150
5	Physics	FEB110005	4	3	0	2	5	70	30	30	20	150
6	Basic Workshop	FEB110206	2	0	0	4	4	0	0	50	50	100
	Total		25	17	3	10	30	350	150	200	150	850

Semester II

Sr.	Subject Name	Subject	Credit	Те	achin Per	_		The	Ma	inatio arks Prac		
No.	Subject Name	Code	Credit	Th	Tu	P	Total	E	M	V	I	Total Marks
1	Engineering Mathematics - II	FEB120001	5	4	1	0	5	70	30	30	20	150
2	Basic Electronics	FEB120302	4	3	0	2	5	70	30	30	20	150
3	Computer Programming With C	FEB120403	5	4	0	2	6	70	30	30	20	150
4	Engineering Graphics	FEB120204	5	3	0	4	7	70	30	50	50	200
5	Environmental Science(Mandatory Course)	FEB120105	0	2	2	0	4	70	30	0	0	100
	Total		19	16	3	8	27	350	150	140	110	750

Semester III

Sr.	Cubicat Nama	Credit	Teaching Scheme	Examination	Total
No.	Subject Name	Credit	Per Week	Marks	Marks



— Faculty of Engineeering –





		·				(Gujar	at Private Sta	ite Unive	rsity Act	4 01 2018,)	
		Subject						The	ory	Prac	tical	
		Code										
				Th	Tu	P	Total	E	M	V	I	
1	Effective Technical Communication	FEB130001	3	2	0	2	4	70	30	30	20	150
2	Indian Constitution	FEB130002	0	2	0	0	2	50	0	0	0	50
3	Engineering Mathematics —III (Probability & Statistics)	FEB130301	4	3	0	2	5	70	30	30	20	150
4	Electrical Circuit Analysis	FEB130302	5	3	1	2	6	70	30	30	20	150
5	Analog & Digital Electronics	FEB130303	5	4	0	2	6	70	30	30	20	150
6	Control Systems Engineering	FEB130304	4	3	0	2	5	70	30	30	20	150
	Total		21	17	1	10	28	400	150	150	100	800

Semester IV

Sr.	Subject Name	Subject	Credit	Teac		Sche 'eek	eme Per	The	Ma	ination rks Pract		
No.	Subject Nume	Code	Creat	Th	Tu	P	Total	E	M	V	I	Total Marks
1	Essence of Indian Knowledge Tradition	FEB140001	0	3	0	0	3	70	30	0	0	100
2	Electrical Machines-I	FEB140301	5	4	0	2	6	70	30	30	20	150
3	Electromagnetic Fields	FEB140302	4	3	1	0	4	70	30	30	20	150
4	Internet of Things	FEB140303	5	4	0	2	6	70	30	30	20	150
	Power Plant Engineering	FEB140304	3	•	Ů		0	, 0	30		20	100
5	Power Electronics- I	FEB140305	5	4	0	2	6	70	30	30	20	150
	Total		19	18	1	6	25	350	150	120	80	700

Semester V

Sr.	Subject Name	C	Credit	Teaching Scheme Per	Examinat	tion Marks	Total
No.	Subject Name		rean	Week	Theory	Practical	Marks



— Faculty of Engineeering –





						(Guja	rat Private St	ate Unive	rsity Act 4	of 2018)		
		Subject Code		Th	Tu	P	Total	E	M	V	I	
1	Engineering Economics and	FEB150001	3	3	0	0	3	70	30	0	0	100
	Management											
2	Electrical Machines – II	FEB150301	4	3	0	2	5	70	30	30	20	150
3	Power Electronics- II	FEB150302	4	3	0	2	5	70	30	30	20	150
4	Microprocessors	FEB150303	4	3	0	2	5	70	30	30	20	150
5	Elements of Electrical Design	FEB150304	3	2	0	2	4	70	30	30	20	150
6	Electrical Power Systems -I	FEB150305	4	3	0	2	5	70	30	30	20	150
	Total		22	17	0	10	27	420	180	150	100	850

Semester VI

Sr.	Subject Name	Subject	Credit	Tea	_	Sche 'eek	me Per	The	Ma	inatio arks Prac	n etical	
No.	Subject Name	Code	Credit	Th	Tu	P	Total	E	M	v	I	Total Marks
1	Electrical Power Systems - II	FEB160301	4	3	0	2	5	70	30	30	20	150
2	Electrical Measurements	FEB160302	4	3	0	2	5	70	30	30	20	150
3	Electrical Drives	FEB160303	3	2	0	2	4	70	30	30	20	150
4	High Voltage Engineering	FEB160304	3	2	0	2	4	70	30	30	20	150
5	Electrical Machine Design- I	FEB160305	3	2	0	2	4	70	30	30	20	150
6	Cyber Security	FEB160001	3	0	2	2	4	0	0	80	20	100
	Total		20	12	2	12	26	350	150	230	120	850

Semester VII

				Tea	ching	Sche	eme Per			inatio arks	n	
Sr. No.	Subject Name	Subject Code	Credit		W	eek	<u> </u>	The	eory	Prac	ctical	
				Th	Tu	P	Total	E	M	V	I	Total Marks



— Faculty of Engineeering –





	Titania 1	EED170201				(6	ujarat Private !	State Uni	versity A	Ct 4 01 20	10)	
1	Electrical Machine Design- II	FEB170301	3	2	0	2	4	70	30	30	20	150
2	Power System Protection	FEB170302	4	3	0	2	5	70	30	30	20	150
3	Signal and System	FEB170303	4	3	0	2	5	70	30	30	20	150
4	Inter connected power system	FEB170304	4	3	0	2	5	70	30	30	20	150
5	Project- I	FEB170305	6	0	0	12	12	0	0	80	20	100
	Total		21	11	0	20	31	280	120	200	100	700

Semester VIII

				Te	eachin	g Sc	heme	I		inatior arks	1	
Sr.	Subject Name	Subject	Credit		Per	Wee	k	The	ory	Pract	tical	
No.		Code		Th	Tu	P	Total	E	M	V	I	Total Marks
1	Power Quality and FACTS	FEB180301	3	2	0	2	4	70	30	30	20	150
2	Industrial Instrumentation	FEB180302	3	2	0	2	4	70	30	30	20	150
3	Computer Aided Design for Electrical Engineering	FEB180303	4	3	0	2	5	70	30	30	20	150
4	Project-II	FEB180304	6	0	0	12	12	00	00	80	20	100
	Total		16	7	0	18	25	210	90	170	80	550



— Faculty of Engineeering — Hansaba College of Engineering & Technology





FEB110001: ENGINEERING MATHEMATICS-I

Sr.	Content	Total Hrs	% Weightage
1	Rolle's Theorem, Lagrange's and Cauchy's Mean Value Theorems, Taylor's and Maclaurian's theorems and their examples, Indeterminate forms and L' Hospital Rule, Improper integrals, Convergence and divergence of improper integrals, Beta and Gamma functions and their properties. Applications of definite integrals to evaluate surface areas and volumes of revolutions.	09	15%
2	Convergence and divergence of sequence, tests for convergence of sequence: The Sandwich Theorem, The continuous function theorem and bonded monotonic sequence Convergence and divergence of series, tests for convergence of Series: Comparison test, Cauchy's integral test, De' Alembert's ratio test, Cauchy's root test, Leibniz's rule for alternating series, Power series, Radius of convergence of power series, Taylor's and Maclaurian's series. Fourier Series of periodic functions, Fourier Series of even and odd functions, Half range sine and cosine series, Parseval's theorem.	10	25%
3	Limit and continuity of function of several variables, partial derivatives, directional derivatives, total derivatives, Chain rule, derivatives of implicit functions, Euler's theorem on homogeneous functions, Taylor's and Maclaurin's expansion for function of two variables, Extrema of function of several variables, Application of Lagrange method of undetermined multipliers, Tangent plane and normal line	10	25%
4	Multiple Integration: Double integrals, change of order of integration, Change of variables, Applications: areas and volumes Triple integrals, orthogonal curvilinear coordinates, Simple applications involving cubes, sphere and rectangular parallelepipeds; Jacobian, Multiple integral by substitution	08	15%
5	Algebra of Matrices, Inverse and rank of a matrix, rank-nullity theorem; System of linear equations; Symmetric, skew-symmetric and orthogonal matrices; Determinants; Eigenvalues and eigenvectors; Diagonalization of matrices; Cayley-Hamilton Theorem	08	20%



Faculty of Engineeering





Reference Books:

- 1. Maurice D. Weir, Joel Hass, Thomas' Calculus, Early Transcendentals, 13e, Pearson, 2014.
- 2. Howard Anton, Irl Bivens, Stephens Davis, Calculus, 10e, Wiley, 2016.
- 3. James Stewart, Calculus: Early Transcendentals with Course Mate, 7e, Cengage, 2012.
- 4. Elementary Linear Algebra, Applications version, Anton and Rorres, Wiley India Edition.
- 5. T. M. Apostol, Calculus, Volumes 1 & 2, Wiley Eastern

Course Outcome:

After completion of the course, the students will be able to:

- **CO-1:** To apply differential and integral calculus to improper integrals and to determine applications of definite integral. Apart from some other applications they will have a basic understanding of indeterminate forms, Beta and Gamma functions
- **CO-2:** To apply the various tests of convergence to sequence, series and the tool of power series and Fourier series for learning advanced Engineering Mathematics
- **CO-3:** To compute directional derivative, maximum or minimum rate of change and optimum value of functions of several variables
- CO-4: Mathematics has the potential to understand the core Technological studies
- **CO-5:** To compute the areas and volumes using multiple integral techniques
- **CO-6:** To perform matrix computation in a comprehensive manner

		Expected Mapping with Programme Outcomes (1- Weak Correlation; 2- Medium correlation; 3- Strong Correlation)													
Course		(1- Weak	. Correl	ation; 2-	- Mediui	n correl	ation; 3	- Strong	Correlati	ion)				
Outcomes	PO-	PO-	PO-	PO-	PO-	PO-	PO-	PO-	PO-	PO-10	PO-	PO-			
	1	2	3	4	5	6	7	8	9	PO-10	11	12			
CO-1	2	2	3	-	1	2	-	3	2	-	2	3			
CO-2	3	-	2	1	3	-	1	2	3	1	-	2			
CO-3	3	1	3	2	-	1	1	2	-	2	1	3			
CO-4	3	2	-	-	3	2	2	-	3	3	2	3			
CO-5	-	1	2	2	-	1	-	2	3	1	-	3			
COR-6	1	-	-	3	2	1	-	2	2	2	2	3			





FEB110202: ELEMENTS OF MECHANICAL ENGINEERING

Sr No.	Subject Content	Teaching Hours	Weightage (%)
1	Introduction: Prime movers and its types, Concept of Force, Pressure, Energy, Work, Power, System, Heat, Temperature, Specific heat capacity, Change of state, Path, Process, Cycle, Internal energy, Enthalpy, Statements of Zeroth Law and First law.	4	
2	Energy: Introduction and applications of Energy sources like Fossil fuels, Nuclear fuels, Hydel, Solar, wind, and bio-fuels, Environmental issues like Global warming and Ozone depletion	3	25%
3	Properties of gases: Gas laws, Boyle's law, Charle's law, Combined gas law, Gas constant, Relation between Cp and Cv, Various non flow processes like constant volume process, constant pressure process, Isothermal process, Adiabatic process, Poly-tropic process	5	
4	Properties of Steam: Steam formation, Types of Steam, Enthalpy, Specific volume, Internal energy and dryness fraction of steam, use of Steam tables, steam calorimeters	6	
5	Heat Engines: Heat Engine cycle and Heat Engine, working substances, Classification of heat engines, Description and thermal efficiency of Carnot; Rankine; Otto cycle and Diesel cycles	5	30%
6	Steam Boilers: Introduction, Classification, Cochran, Lancashire and Babcock and Wilcox boiler, Functioning of different mountings and accessories	-	
7	Internal Combustion Engines: Introduction, Classification, Engine details, four-stroke/ two-stroke cycle Petrol/Diesel engines, Indicated power, Brake Power, Efficiencies	4	
8	Pumps: Types and operation of Reciprocating, Rotary and Centrifugal pumps, Priming	3	20%
9	Air Compressors: Types and operation of Reciprocating and Rotary air compressors, significance of Multistage	3	
10	Refrigeration & Air Conditioning: Refrigerant, Vapor compression refrigeration system, vapor absorption refrigeration system, Domestic Refrigerator, Window and split air conditioners	4	
11	Couplings, Clutches and Brakes: Construction and applications of Couplings (Box; Flange; Pin type flexible; Universal and Oldham), Clutches (Disc and Centrifugal), and Brakes (Block; Shoe; Band and Disc)	3	25%
12	Transmission of Motion and Power: Shaft and axle, Belt drive, Chain drive, Friction drive, Gear drive	4	



- Faculty of Engineeering -





References Books:-

- 1. Elements of Mechanical Engineering by N M Bhatt and J R Mehta, Mahajan Publishing House
- 2. Basic Mechanical Engineering by Pravin Kumar, Pearson
- 3. Fundamental of Mechanical Engineering by G.S. Sawhney, PHI Publication New Delhi
- 4. Elements of Mechanical Engineering by Sadhu Singh S. Chand Publication
- 5. Introduction to Engineering Materials by B.K. Agrawal Tata Mcgraw Hill Publication, New Delhi Course Outcomes:-

After learning the course the students should be able to

- **CO1** To understand the fundamentals of mechanical systems
- CO2 To understand and appreciate significance of mechanical engineering in different fields of engineering
- CO3 Enhancement of fundamental knowledge of Thermodynamics
- CO4 Enhancement of fundamental knowledge of Fluid Mechanics and I.C. Engines
- CO5 Acquiring knowledge of materials and their properties for engineering applications
- **CO6** Evaluate properties of steam. Demonstrate various types of boilers and their relative merits and demerits. Learning problem solving in particular domain.

			E	xpecte	d Map _l	ping wi	th Prog	gramm	e Outc	omes		
Course		(1- N	Weak C	orrelat	ion; 2-	Mediun	n correi	lation;	3- Stron	ig Corre	lation)	
Outcomes	PO-	PO-	PO-	PO-	PO-	PO-	PO-	PO-	PO-	PO-	PO-	PO-
	1	2	3	4	5	6	7	8	9	10	11	12
CO-1	3	3	3	-	2	2	2	2	2	2	-	2
CO-2	3	2	3	-	2	2	3	-	3	3	2	-
CO-3	3	-	-	-	3	2	2	-	2	2	-	-
CO-4	3	2	2	1	2	-	3	2	-	1	-	-
CO-5	3	3	3	2	2	1	2	1	-	-	-	-
CO-6	3	2	3	2	3	2	2	1	1	-	-	-







FEB110001: COMMUNICATION SKILL

Sr No.	Subject Content	Teaching Hours	Weightage (%)
1	Basics of Communication Definition, Principles, Process, Functions, Methods and Barriers to communication with remedies	3	10%
2	Vocabulary and Verbal Ability Parts of Speech, Verb Forms, Collocations, Words often Confused, One Word Substitutes, Word Analogies, Para jumbles, Verbal Ability for competitive exams, Practice Exercises for Vocabulary and Verbal Ability	5	15%
3	Receptive Language Skills: Listening & Reading Listening Skill: Significance of listening comprehension for engineers, definition, process and pre-requisites of effective listening, hearing vs listening, modes of listening, traits of a sharp listener, Practice of Listening Comprehension Reading Skill: Significance of reading comprehension for engineers, definition, types and purposes of reading, useful strategies for effective reading comprehension, Practice of Reading Comprehension	10	25%
4	Productive Language Skill - I: Speaking Presentation Skills: Significance of presentation skills for engineers, definition and components, brainstorming and steps to prepare effective presentation, Boredom factors and its avoidance, Practice of Oral Presentation Group Discussion and Debate: Definition and significance of group discussion, pre-requisites, objectives and characteristics of group discussion, group discussion in organization and group discussion as a part of selection process, Practice of Group Discussion Job Interviews: Definition, significance, purpose and types of interviews, types of job interview, stages of job interview, process of job interview, success and failure factors in job interview, Practice through Mock Interview	12	25%
5	Productive Language Skill - II: Writing Informal vs. formal writing, significance of written communication ability for success in professional career, features of effective written communication (7 Cs), features that make writing effective (appearance and language) Formal Writing: (A) Official and Business Letters: significance, characteristics, layout, letter to various authorities, making inquiry, inviting quotation, lodging complaint, offering adjustment, sales promotion, Practice of preparing drafts of different types of	12	35%



- Faculty of Engineeering





Approved By Govt. of Gujarat
(Recognized by UGC under Section 22 & 2(f) of 1956)

 (Gujarat Private State University Act 4 of 2018)
letters
(B) Advertisement and Press Release: significance, types, lay-out,
Practice of preparing various drafts of advertisements and
press-release
(C) Resume: description, layout, dos and don'ts, Practice of
Resume writing
(D) Notice and e-mail: Significance, Layout, Practice of drafting
Notice and e-mails

Reference Books

- 1. M Ashraf Rizvi, Effective Technical Communication, Tata McGraw-Hill Education
- 2. V. K. Jain & Omprakash Biyani, Business Communication, S. Chand & Company
- **3.** Raymond Murphy, Essential English Grammar: A Self-study Reference and Practice Book for Elementary Students of English with Answer, Cambridge University Press
- **4.** AndreaJ. Rutherford, Basic Communication Skills for Technology, Pearson Education Asia
- **5.** Cambridge 1 to 12, Cambridge University Press

Course Outcome:

After completion of the course, the students will be able to:

- **CO-1:** Use various forms of vocabulary in varied situations in oral and written communication.
- **CO-2:** Understand the phonetics and the transcription pattern to learn correct pronunciation
- **CO-3:** Comprehend the dynamics of various rules of grammar and check its validation while they speak and write language correctly.
- **CO-4:** Use grammar effectively to make themselves competent Listener, Speaker, Reader and Writer by exposing to various set of situations.
- CO-5: Write various formal and informal documents of day to day life and professional set up.
- **CO-6:** Demonstrate the qualities of writing in diverse situation by using the nuances such as conciseness, clarity, accuracy, organization, and coherence.





				Expect	ed Map	ping w		gramme		mes	,		
Course		(1- Weak Correlation; 2- Medium correlation; 3- Strong Correlation)											
Outcomes	Outcomes PO-										PO-	PO-	
	1	2	3	4	5	6	7	8	9	PO-10	11	12	
CO-1	3	-	2	1	3	-	2	3	2	2	2	2	
CO-2	3	2	-	-	3	1	-	3	1	-	1	1	
CO-3	3	2	2	3	3	2	2	1	3	2	-	3	
CO-4	3	-	1	2	2	3	1	3	-	2	-	3	
CO-5	3	3	-	1	1	3	3	-	2	-	2	2	
CO-6	3	1	3	-	-	1	1	3	1	3	2	3	





FEB110304: Elements of Electrical Engineering

Unit	Description in detail	Teaching Hours	Weightage
I	Introduction Of D.C. Circuits: Introduction, Ohm's Law, Application of Kirchhoff's Law, Nodal Analysis, Mesh Analysis, Series-Parallel Of Resistance, Ideal and Practical Energy Sources, Line Regulation and Load Regulation, Source Transformation, Star-Delta Transformation, Temperature Coefficient Batteries and Fuel Cell: Introduction of Batteries; The Simple cell, E.M.F and internal resistance of a cell; Primary and Secondary cells, Cell capacity; Types & Specifications of Batteries; Charging & Discharging of Battery; Safe disposal of Batteries; Fuel cell: Principle & Types of fuel cell.	10	18 %
П	Electrostatic & Capacitor: Electric charge and Laws of electrostatics; Definitions - Electric field, lines of force, electric field intensity, electric flux and flux density; Electrostatic induction; Gauss's law and its application; Dielectric strength; Capacitor; Capacitor in series and parallel, Energy stored in a capacitor. Electro Magnetics: Faradays Laws; Lenz's Law; Fleming's Rules; Effect of magnetic field on current carrying conductor; Magnetic circuits; Statically and dynamically induced EMF; Concepts of self-inductance, mutual inductance and coefficient of coupling; Inductance in series and parallel; Hysteresis and Eddy current losses; Energy stored in magnetic fields	14	25 %
III	Single Phase A.C. Circuits: Generation of sinusoidal voltage, Definition of average value, root mean square value, form factor and peak factor; Phasor representation of alternating quantities; Analysis with phasor diagrams of R, L, C, R-L, R-C and R-L-C circuits; Concepts of Real power, Reactive power, Apparent power and Power factor, Series, Parallel and Series - Parallel circuits; Power in AC circuit, Power factor improvement; Resonance in series and parallel circuits, Q-factor, Bandwidth and Selectivity. Three Phase A.C. Circuits: Necessity and Advantages of three phase systems, Generation of three phase power, Phase sequence, Balanced supply and Balanced load; Relationship between line and phase values of balanced three phase circuit; Power Measurement in balanced three phase circuits. Measure 3-Phase power bye watt-mater methods.	15	50 %
IV	Electrical Wiring & Illumination: Types of wires and cables; Types of Connectors & Switches; System of wiring, domestic and industrial wiring; Simple control circuit in domestic installation. Types of lamps, fixtures & reflectors; Illumination schemes for domestic, industrial & commercial premises; Lumen requirements for different categories	04	07 %



— Faculty of Engineeering —





Safety & protection:		
Safety precautions in handling electrical appliances; Electric shock,		
First aid for electric shock other hazards of electrical laboratories &		
safety rules; Grounding & Earthling - Importance of grounding and		
earthing, equipment for grounding, Methods of earthling; Circuit	<u> </u>	
protection devices: Fuses, MCB, ELCB & Relays.	ļ	

Reference Books:

- 1. B.L. Theraja (2012), Electrical Technology, Vol 1, S. Chand.
- 2. D.P. Kothari and I.J. Magrath (2013), Theory and Problems in Basic Electrical Engineering, Prentice Hall. India.
- 3. Parker Smith (2003), Problems in Electrical Engineering, CBS Publishers

Suggested Readings:

- 1. V. D. Toro, "Electrical Engineering Fundamentals", Prentice Hall India, 1989.
- 2. Basic Electrical Engineering Nagsarkar and Sukhija, Oxford University Press

Online Resources:

- 1. Preparation of videos for showing real life applications, Preparation of animations for understanding the concepts,
- 2. Preparation of Pictures with annotations to explain the concepts.

Practical / Activities:


- 1. To perform Ohms Law
- 2. To perform Kirchhoff's Law.
- 3. To study about different types of Fuel Cell and Battery
- 4. To perform R-L Series circuit
- 5. To study Resonance in AC-RLC series Circuit
- 6. To study about Star-Delta connection.
- 7. To study about power measurement using Two Watt-Meter Method.
- 8. To Study about MCB, ELCB and Fuse.
- 9. To study about different types of cable.
- 10. To study about different types of Fuel Cell and Battery.

Course Outcome:

After completion of the course, the students will be able to:

CO-1:Understand electrical current, potential difference, power and energy, sources of electrical energy, resistance and its behavior with temperature.

CO-2: Use the Ohm's Law and the Kirchhoff's Law and star delta transformation for solving resistive series, parallel and series-parallel circuits.





CO-3: Define Electric field, lines of force, electric field intensity, electric flux, flux density and permittivity. Capacitor, charging and discharging phenomena of capacitors and calculations of capacitance for capacitors connected in series and parallel circuits.

CO-4: Understand Concepts of Real power, Reactive power, apparent power and Power factor and perform calculations of these quantities for series and parallel R-L-C circuits.

CO-5: Understand the importance of safety and the precaution to be taken while working with electrical equipment and accessories. Understand the working principle, usage and construction of circuit protection devices such as fuse, MCB, ELCB & Relays

CO-6: Design simple analog signal processing functions using operational amplifiers.

Course Outcomes		Expected Mapping with Programme Outcomes (1- Weak Correlation; 2- Medium correlation; 3- Strong Correlation)												
	PO-1	PO-2	PO-3	PO-4	PO-5	PO-6	PO-7	PO-8	PO-9	PO-10	PO-11	PO-12		
CO-1	3	-	-	-	2	3	2	2	2	3	1	1		
CO-2	2	2	2	3	2	-	-	1	-	2	-	-		
CO-3	2	3	-	2	2	2	2	-	-	2	-	-		
CO-4	3	2	3	1	1	-	-	-	-	-	-	-		
CO-5	2	2	2	2	-	-	-	-	-	2	-	-		
CO-6	-	2	2	2	2		-	1	-	2	3	-		







FEB110005: PHYSICS

Sr No.	Subject Content	Teaching Hours	Weightage (%)
1	 MODULE 1: ELECTRONIC MATERIALS Free electron theory Density of states and energy band diagrams, Kronig-Penny model (to introduce origin of band gap), Energy bands in solids, E-k diagram, Direct and indirect bandgaps, Types of electronic materials: metals, semiconductors, and insulators, Density of states, Occupation probability, Fermi level, Effective mass, Phonons. 	8	22
2	 MODULE 2: SEMICONDUCTORS Intrinsic and extrinsic semiconductors Dependence of Fermi level on carrier-concentration and temperature (equilibrium carrier statistics) Carrier generation and recombination, Carrier transport: diffusion and drift, p-n junction, Metal-semiconductor junction (Ohmic and Schottky), Semiconducto materials of interest for optoelectronic devices 	10	27
3	 MODUL-3 LIGHT SEMICONDUCTOR INTERACTION Optical transitions in bulk semiconductors: absorption, spontaneous emission, and stimulated emission; Joint density of states Density of states for photons, Transition rates (Fermi's golden rule) Optical loss and gain; Photovoltaic effect, Exciton Drude model. 	06	17
4	 Module 4: Measurements Four-point probe and Van Der Pauw measurements for carrier density, Resistivity and hall mobility Hot-point probe measurement, capacitance-voltage measurements, Parameter extraction from diode I-V characteristics, DLTS, band gap by UV-Vis spectroscopy, absorption/transmission. 	06	17



Faculty of Engineeering -





	N. C.	(Gujarat Private State University Act 4 of	2018)
	Module 5: Superconductivity		
	Introduction of Superconductivity		
	Properties of superconductor		
	Effect of magnetic field		
	Meissner effect		
	Pressure effect		
5	Impurity effect	06	17
	Isotopic mass effect	06	
	Mechanism of Superconductivity : BCS Theory		
	Penetration depth : Magnetic field		
	Josephson's junction and its application		
	Application of superconductors		
	^-		

Reference Books:

- 1. 1. J. Singh, Semiconductor Optoelectronics: Physics and Technology, McGraw-Hill Inc. (1995).
- 2. 2. B. E. A. Saleh and M. C. Teich, Fundamentals of Photonics, John Wiley & Sons, Inc., (2007).
- 3. 3. S. M. Sze, Semiconductor Devices: Physics and Technology, Wiley (2008).
- 4. 4. A. Yariv and P. Yeh, Photonics: Optical Electronics in Modern Communications, Oxford
- 5. University Press, New York (2007).
- 6. 5. P. Bhattacharya, Semiconductor Optoelectronic Devices, Prentice Hall of India (1997).
- 7. Engineering Physics by Dattu R Joshi, McGraw hill Publications.

Course Outcome:

After completion of the course, the students will be able to:

- **CO-1:** The student will demonstrate the ability to think in core concept of their engineering application by studying
 - various topics involved in branch specific applications.
- **CO-2:** The student will demonstrate understanding of basic theory, properties and applications of Superconductivity.
- **CO-3:** The student will gain knowledge of basic theoretical and mathematical concept of electronic materials.
- **CO-4:** The student will demonstrate understanding of basic principles, properties and applications associated with
 - semiconducting materials.
- **CO-5:** The student will demonstrate understanding of basic theory and properties associated with optoelectronic materials.
- **CO-6:** The student will demonstrate understanding of basic principles, properties, type and application Lasers.





Course		Expected Mapping with Programme Outcomes (1- Weak Correlation; 2- Medium correlation; 3- Strong Correlation)													
Outcomes	Outcomes PO-											PO-			
	1	2	3	4	5	6	7	8	9		11	12			
CO-1	3	3	2	2	2	2	2	-	2	2	2	2			
CO-2	3	3	2	2	-	2	2	-	-	-	2	1			
CO-3	3	3	2	2	3	2	-	-	1	2	3	1			
CO-4	3	3	2	2	-	2	2	-	-	-	2	1			
CO-5	3	3	2	2	-	2	2	-	-	-	2	1			
CO-6	3	2	2	2	2	2	2	-	-	2	2	2			





FEB110206: BASIC WORKSHOP

Sr No.	Subject Content	Teaching Hours	Weightage (%)
1	Introduction: Workshop layout, Importance of various sections/shops of workshop, Types of jobs done in each shop, General safety rules and work procedure in workshop	6	15
2	Fitting: Select appropriate fitting tools for the Required application, Prepare the simple jobs as per specification using fitting tools, Safety precautions	8	20
3	Tin Smithy: Demonstration of various tin smithy tools and sheet metal operations such as shearing, bending and joining, Preparation of tin smithy job, Safety precautions	6	15
4	Carpentry: Types, sketch, specification, material, applications and methods of using of carpentry tools-saws, planner, chisels, hammers, pallet, marking gauge, vice, try square, rule, etc, Types of woods and their applications, Types of carpentry hardwires and their uses, Demonstration of carpentry operations such as marking, sawing, planning, chiseling, grooving, boring, joining, etc, Preparation of wooden joints, Safety precautions.	8	20
5	Pipefitting: Types, specification, material and applications of pipe fittings, Types, specifications, material, applications and demonstration of pipe fitting tools, Demonstration of pipe fitting operations such as marking, cutting, bending, threading, assembling, dismantling, etc, Preparation of pipe fitting jobs	6	15
6	Metal joining: 1Select appropriate equipment and consumables for required application, Prepare the simple jobs as per specification using proper metal joining and cutting method, Safety precautions	6	15

References Books:-

- 1. Work shop technology by Hajra Chaudhary
- 2. Work shop technology by Chapmen

Course Outcomes:

- **CO1** To acquire skills in basic engineering practice
- **CO2** To acquire practical skills in the trades
- CO3 Understand modern manufacturing operations, including their capabilities, limitations, and how to design economically.
- **CO4** Welding and soldering operations
- CO5 Identify and apply suitable tools for machining processes including turning,





facing, thread cutting and tapping

Course	Expected Mapping with Programme Outcomes (1- Weak Correlation; 2- Medium correlation; 3- Strong Correlation)											
Outcomes	PO- 1	PO- 2	PO- 3	PO- 4	PO- 5	PO- 6	PO-	PO- 8	PO- 9	PO- 10	PO- 11	PO- 12
CO-1	3	3	3	-	2	2	2	2	2	2	-	2
CO-2	3	2	3	-	2	2	3	-	3	3	2	-
CO-3	3	-	-	-	3	2	2	-	2	2	-	-
CO-4	3	2	2	1	2	-	3	2	-	1	-	-
CO-5	3	3	3	2	2	1	2	1	-	-	-	-





FEB110007: INDUCTION PROGRAM

Initial Phase (First Day)

Following are the activities to be carried on the first day:

- Orientation Programme
- Know your Department/Institute
- Know your university
- Know hostel and other amenities
- Information about Student Diary and Induction Program

Regular phase (13 Days)

The Regular Phase consists of 13 days, each day is of 6 hours. It covers all the 8 different activity modules. For each module, the objectives, suggested activities and guidelines are provided herewith. Institute can use additional relevant activities in additional in suggested activities for each of the phases.

Module Name	Objectives	Suggested Activities
Physical Activity (24 hours)	 Improve bone health Improve cardio respiratory and muscular fitness Understand the anatomy, basic biomechanical principles at Examine the effect of nutrition, rest and other lifestyle factors that contribute to the better health. 	 Running/Jogging Brisk Walk Cycling Heavy yard work Swimming Yoga/Pranayam Aerobics Outdoor Sports/Indoor Games(In addition to cricket, Volleyball, Badminton, Chess, Carom, Table Tennis, Other games like Critical Thinking, Math skill developing Games, Memory Games can be included.) Calculate Body mass index of each students and explain their fitness level from it. Tree Plantation Gardening

Guidelines:

- Half an hour Yoga/Pranayam followed by physical activities including various games.
- Refer this link for Yoga/Pranayam https://s3-ap-southeast-1.amazonaws.com/ministry- of-yoga/images/1528106718.pdf







Module Name	Objectives	Suggested Activities
2. Creative Arts (12 hours)	 Develop creativity and imagination through a range of complex activities. Improve the student's ability to control materials, tools and techniques. Develop increasing confidence in the use of visual and tactile elements and materials. 	 Crafting Painting Sculpture Pottery Music Dance

Guidelines:

- Use any activities leading to creative thing and practice.
- Show the video demonstrating the creative ideas and thinking.
- Show the video demonstrating phenomenon performance using innovation in different areas of humanity and social science.
- Demonstrate the story of leaders with the context of how with their creative vision, with all odds they achieved success.

|--|







3.
Universal
Human
Values
(12 hours)

- 1. Impart universal human values in students.
- 2. Enable students to live in harmony within themselves, with family, with society and the nature
- 3. Initiate the process of self exploration and self investigation within themselves about their understanding of happiness.
- 1. Showing Motivational Movies.
- 2. Social Activities like visit of orphanage, old age home, blind peoples' school etc.
- 3. Swachchhata Mission Activities.
- 4. Awareness regarding environmental issues and remedies.
- 5. Spread awareness about blood donation, organ donation, precaution to avoid malaria in monsoon etc.
- 6. Discuss autobiography of legendary persons who practiced universal human values in their life and work.
- 7. Conduct universal human values group discussions.

Guidelines:

• Use the materials and activities covered in AICTE Guidelines. The faculties trained from institute will take leadership role to rollout it at institute level.

Module Name	Objectives	Suggested Activities
4. Literary (12 hours)	 Inculcate the habit of active (or interactive) consumption of the best content available in literature. Develop thinking skills. Improve reading abilities and attitude. 	 Digital literacy and use of Internet Basic Mathematics for Solving Real World Problems Use of Scientific Calculator in Engineering General Knowledge Quiz Competition Vedic Mathematics

Guidelines:

- Use the video lectures to literate students in different skills needed for day-to-day life and need.
- Motivate students to create the nature of inquiry and reading habits.
- Arrange the various competitions like Elocution, Essay writing, Storytelling, Book reviews etc.
- Writing the review of the well known books, movies etc and sharing

Withing the review of the well known books, movies etc and sharing.						
Module Name	Objectives	Suggested Activities				



- Faculty of Engineeering





5. Proficienc y modules	1		English general diagnostic test to rmine student's English proficiency level. Mentoring students to improve in English
(6 hours)	3. 1 1 1 4. 1	Learn the mining vocabulary, idioms, and expressions and understand their meanings in context. Develop ability to write a paragraph about general topics by using the English language correctly. Realize the importance of English language as a global business language.	proficiency according to his/her proficiency level based on test.

Guidelines:

- An MCQ test of **45 minutes** should be conducted covering basic grammar and vocabulary.
- Group the students in three groups based on test result in three proficiency levels:
 - Unsatisfactory
 - Satisfactory
 - o Good
- Following activities are to be used to uplift proficiency levels of students.
 - Motivational movies, documentary
 - Language games
 - Essay/story writing
 - Ice breaking games.
- Separate set of activities from suggested list should be used for different groups.

Module Name	Objectives	Suggested Activities
6. Lectures by Eminent people (3 hours)	 Motivation through knowing experience of successful person. Meet and interact with eminent personalities of different fields. 	 To conduct lecture by eminent people. Interaction with leaders, experts, entrepreneurs, contributors and successful personalities







Guidelines:

- 3 expert lectures each of 1 hour per week.
- Multiple divisions can be combined in an expert lecture.
- External expert should be invited.
- Expert can be from academic, industry, research organization, social organization etc.
- An individual successful person in any of the field can be invited.
- The aspect to be addressed may be social / economical / engineering / entrepreneurship/ spiritual/ humanity science.

Module Name	Objectives	Suggested Activities
7. Visit to Local Area and Industry (1 Full day)	 To familiarize students with the local area. Sensitise with the different aspects of the life including social services and heritage 	 A full day visit covering at least 2 or 3 places. List of possible places A. Centre of excellence B. Elite Academic Institutes C. Research institute D. Hospitals E. Industry visit D. Heritage places

Guideline and References:

- Institute can arrange visit to public, social or specifies places to give insight of the activities and overall socio-economic contribution of such places.
- The uniqueness or impact of such visits should be highlighted.

Module Name	Objectives	Suggested Activities
8. Innovation (3 hours)	 Introduce the student about innovation in different fields Make students aware about innovative and modern practices and products in their own branch Create awareness about support available for start-up and innovation 	technology/products. 4. Awareness regarding SSIP Scheme of Government of Gujarat



Faculty of Engineeering







Guideline:


- Video lectures from leaders and innovators.
- TeDx Talks.
- Government Policy documents for different schemes.

Closing Phase (Last Day)

The closing phase is the last day of the Induction Program and covering conclusion and summary of the Induction Program.

Conclusion and summary:

- Guiding students for preparation of student report about Induction Program.
- Instruct students regarding submission and examination of the Induction Program.
- Address by HODs/Senior faculties regarding branch/discipline and career option in respective branch.
- Introduce about the engineering and its importance in life and their responsibilities towards the society.





FEB120001: ENGINEERING MATHEMATICS – II

Sr No.	Subject Content	Teaching Hours	Weightage (%)
1	Vector Fields, Vector derivatives, Arc length, Curvature and Torsion, Gradient of Scalar Field, Directional Derivative, Divergence of a Vector Field, Curl of a Vector Field Scalar line integrals, vector line integrals, scalar surface integrals, vector surface integrals, Theorems of Green, Gauss and Stokes.	09	25%
2	Laplace Transform, Properties of Laplace Transform, Laplace transform of periodic functions. Finding inverse Laplace transform by different methods, convolution theorem. Evaluation of integrals by Laplace transform, solving ODEs and PDEs by Laplace Transform method. Fourier Integral transform, Fourier Cosine Integral and Fourier Sine Integral	10	25%
3	First order ordinary differential equations, Exact, linear and Bernoulli's equations, Euler's equations, Equations not of first degree: equations solvable for p, equations solvable for y, equations solvable for x and Clairaut's type.	06	10%
4	Ordinary differential equations of higher orders, Second order linear homogeneous differential equations with variable coefficients, Cauchy-Euler equation, Existence and Uniqueness of solution, Linear Dependence and Independence of solution, Wronskian, Non homogeneous Ordinary differential equations, method of undetermined coefficient, method of variation of parameters	11	25%
5	Series solution of Ordinary differential equations, Power series solutions; Legendre's equation, Legendre polynomials, Frobenius method, Bessel functions of the first kind and their properties	09	15%

Reference Books:





- 1. Erwin Kreyszig, Advanced Engineering Mathematics, 10th Edition, John Wiley and Sons.
- 2. Peter O'Neill, Advanced Engineering Mathematics, 7th Edition, Cengage.
- 3. Dennis G. Zill, 4th edition, Advanced Engineering Mathematics, 4th Edition, Jones and Bartlett Publishers.
- 4. Maurice D. Weir, Joel Hass, Thomas' Calculus, Early Transcendental, 13e, Pearson, 2014.

Course Outcomes:-

After completion of the course, the students will be able to:

- **CO-1:** To apply mathematical tools needed in evaluating vector calculus and their usage like Work, Circulation and Flux
- **CO-2:** To apply the Laplace transform as tools which are used to solve differential equations and Fourier Integral representation
- **CO-3:** To apply effective mathematical tools for the solutions of first order ordinary differential Equations
- **CO-4:** To apply effective mathematical methods for the solutions of higher order ordinary Differential equations
- **CO-5:** To implement the solution for engineering problem
- **CO-6:** To use series solution methods and special functions like Bessel's' functions

Course		Expected Mapping with Programme Outcomes (1- Weak Correlation; 2- Medium correlation; 3- Strong Correlation)												
Outcomes	PO-	PO-	PO-	PO-	PO-	PO-	PO-	PO-	PO-	PO-	PO-	PO-		
	1	2	3	4	5	6	7	8	9	10	11	12		
CO-1	3	-	2	1	3	-	2	3	2	2	2	2		
CO-2	3	2	-	-	3	1	-	3	1	-	1	1		
CO-3	3	2	2	3	3	2	2	1	3	2	-	3		
CO-4	3	-	1	2	2	3	1	3	-	2	-	3		
CO-5	3	3	-	1	1	3	3	-	2	-	2	2		
CO-6	3	1	3	-	-	1	1	3	1	3	2	3		



FEB120302: BASIC ELECTRONICS

Sr. No.	Topic	Teaching Hrs.
	Circuit Concepts: Electrical Quantities and Electrical Elements, Lumped Circuit	
1	and distributed circuit Elements, Kirchhoff's Laws, Meters and Measurements,	14
	Analogy between Electrical and other Non-Electrical Physical Systems, A case	
	study.	
	Circuit Analysis Techniques: Thevenin and Norton Equivalent Circuits,	
	Reciprocity and Maximum Power Transfer Theorem, Node-Voltage and Mesh-	
	Current Analysis, Superposition and Linearity, Star to Delta and Delta to Star	
	Transformation, Computer Aided Circuit Analysis, A Case Study.	
	Analog Building Blocks and Operational Amplifiers Basic ideas:	
	The Amplifier Block, Ideal Operational Amplifier block diagram and its	
2	characteristics, Parameters of Operational Amplifiers, Applications of Operational	
	Amplifiers, A case study.	
	Digital Building Blocks: Digital System Building Blocks, Digital System	
	Components, Computer Systems, Computer Networks, A case study	
	Signal Processing: Signals and Spectral Analysis, Modulation, Sampling and	
3	Multiplexing, Interference and Noise, A case Study	14
	Communication Systems: Waves, Transmission Lines, waveguides and Antenna,	
	Fundamentals Analog Communication Systems, Digital Communication Systems,	
	Optical Communication Systems, Satellite Communication Systems, Wireless	
	Communication Systems ,A Case Study	
	Basic Control Systems: Feedback Control Systems, Digital Control Systems, A	
4	Case Study	6

Reference Books:

1. Introduction to Electrical Engineering, M S Sarma, Oxford University Press List of Suggested Experiments:

The practical/exercises should be properly designed and implemented with an attempt to develop different types of skills so that students are able to acquire the competency. Following is the list of Practicals.

Sr. No.	Unit	Practical/Exercise	Apprx.Hrs.
	No.		Required
1	Ι	To study and perform practical on series connection of Resistance	2
2	II	To study and perform practical on Parallel connection of	2
		Resistance	
3	III	To study and Perform Half wave Rectifier	2
4	III	To study and Perform Full wave Rectifier	2







5	IV	To study and verify Reciprocity Theorem	2
6	IV	To study and verify Maximum Power Transfer Theorem	2
7	IV	To study about block diagram of Op-Amp	2
8	V	To study and perform inverting Op-Amp	2
			2
9	V	To study and perform Non-inverting Op-Amp	2
10	V	To study about logic gates	2
11	VI	To study and perform Half adder	2
12	VI	To study and perform Full adder	2
13	VII	To study and perform AM modulation and demodulation	2
14	VII	To study and perform FM modulation and demodulation	2

Open Ended Problems:


1. Most of the electronic system and instruments operates with DC power. The student can be given a project a design a miniature regulated dc power supply, battery eliminator or charger for electronic devices, circuits and systems. The project can be given with modification to display the voltage and current on seven segments LED or LCD. There can be several

designs for such projects. The project can be extended formultiple voltages those may be

Needed for various applications such as for op-amp based circuits. Different student group May be provided with different voltage and current specifications for the dc power supply.

Note: This project can be divided into several parts.

- 2. The electronic counter can be interesting circuit to design. The students may be asked to design counter to count occurrence of events or objects. They may be asked to design from 2 to 4 digits. The project may need understanding of sensor and transducer as well as signal conditioning circuits. The project may extend to design digital clock.
- 3. The design of fastest finger first circuit. This project may be given for several inputs. It can be learning with fun. The students will learn about different switches and their operations. The interfacing with digital and analog circuits.
- 4. The design of oscillator circuits electronic oscillators are important circuits to be used for various applications. Students can explore analog and digital integrated circuits for design of oscillators of different frequencies and amplitude. This may extended for design of signal generators.
- 5. The design of water level indicator and controller may be given to students. In this case student can learn various types of level sensing mechanism and simple on-off control scheme implemented using analog electronic or digital electronic circuits.





6. Design a simple electronic circuit whose output voltage varies with temperature and light.

Major Equipment's:

- (1) CRO (At least20MHz)
- (2) Function Generator (Frequency range up to 20 MHz) need to have sine, square wave output.
- (3) Dual Power Supply (0-12V/15VDC)/3A
- (4) Micrometers for measurement of voltage and current with suitable ranges.
- (5) Multimeter
- (6) Various Electronics Components including different types of Op Amps and digitalICs.

COURSE OUTCOMES (Basic Electronics-FEB120302)

After completion of the course, the students will be able to:

- CO-1:Determine the behavior of simple passive electrical circuits with independent voltage and current. Sources.
- CO-2: Design simple analog signal processing functions using operational amplifiers.
- CO-3Design simple combinational and sequential functions using gates and flip-flops.
- CO- 4: Explain the functioning of digital system components including DACs, ADCs, memory and display devices,
- CO-5: Explain the organization of computer systems and computer networks.
- CO-6: Determine the properties of simple signal processing systems.

	Expected Mapping with Programme Outcomes														
Course	(1- We	(1- Weak Correlation; 2- Medium correlation; 3- Strong Correlation)													
Outcomes	PO-	PO-	PO-	PO-	PO-	PO-	PO-	PO-	PO-	PO-10	PO-	PO-			
	1	2	3	4	5	6	7	8	9	10-10	11	12			
CO-1	2	2	2	-	2	3	2	2	2	3	1	1			
CO-2	2	2	2	3	-	-	-	1	-	2	-	-			
CO-3	2	2	-	2	2	-	2	-	-	-	2	-			
CO-4	3	-	1	1	1	-	-	-	-	-	-	2			
CO-5	2	2	2	2	-	-	-	-	-	2	-	-			
CO-6	-	2	2	2	2		-	1	-	2	3	-			



———— Faculty of Engineeering ———
Hansaba College of Engineering & Technology





FEB120403: COMPUTER PROGRAMMING WITH C

Objective: An introduction to computer concepts, logic, and computer programming.

Credit:5 L-T-P:4-0-2

Unit	Description in detail	Hours	Weightage
I	Introduction to Computer and Programming: Introduction, Architecture and functions of various components of computer, Concepts of Hardware and software, Types of software, Compiler and interpreter, Concepts of Machine level, Assembly level and high level programming, Algorithms, Flowchart, Programming Languages, Types of Languages C Fundamentals: Features of C Language, Basic Structure of C Program, Character Set, C Tokens, Keywords and Identifiers, Constants, Variables, Data Types, Declaration of Variables, Declaration of Storage Classes ,Operators and Expressions, Managing Input and Output Operations	10	20%
II	Control Structure in C: Simple if Statement nested if, if-else, Nesting of if Else, The Else if Ladder, switch-case, Looping constructs: for, while, do-while, Nesting Looping, break and continue, goto statement. Arrays and String: One-dimensional arrays, Multi-dimensional arrays, String variables, Arithmetic Operations on Characters, Comparison of Strings, Table of Strings, String Storage, Built-instring functions	10	23%
III	Functions: Concepts of user defined functions, prototypes, definition of function, parameters, parameter passing, calling a function, recursive function, Macros, Pre-processing Recursion: Recursion, as a different way of solving problems. Example programs, such as Finding Factorial, Fibonacci series, Ackerman function etc. Quick sort, Merge sort.	9	22%
IV	Pointers: Introduction, Understanding of pointers, Accessing the address of a variable, Declaring and initializing pointers, Accessing a variable through its pointers, Pointers expressions, Pointer increments and scale factor, Pointers and arrays, Pointers and Character Strings, Pointers on pointers, Pointer as function argument, Functions returning pointer, Pointers to functions, Pointers and structures. Dynamic Memory Allocation: Introduction to Dynamic memory allocation, malloc, calloc and realloc	8	19%
V	Structure and Unions: Introduction, Structures definition, Giving values to members, Structure initialization, Comparison of structure variables, Arrays of structures, Arrays within structure,	8	16%







(Gujarat Private State	University Act 4 o	T 2018)
Structure and function, Unions, Size of structures, Bit fields.		
File Management: Introduction, Defining and opening a file,		
Closing a file, Input/output operations on files, Error handling	ļ	
during I/O operations, Random access to files, Command line	ļ	
arguments.	ļ	

Reference Books:

- 1. Programming in ANSI C by Balagurusamy, 7th Ed., Tata McGraw Hill
- 2. Programming with C, Second edition, by Gottfried, Tata McGraw-Hill Publishing
- 3. Company Limited.
- 4. Let Us C by YashvantKanetkar, 12th Ed., BPB Publication
- 5. Programming in C by Ashok N. Kamthane, 2nd Ed., Pearson Education
- 6. Let us C, Yashavant P. Kanetkar, BBP Publications, Delhi
- 7. "Computer programming", Pearson Education, 2007 by Ashok N. Kamthane.
- 8. Computer Concepts and Programming in C, R.S. Salaria, Khanna Publishing.

Course Outcome:

After learning the course the students should be able to:

- CO-1: Understand the fundamentals and structure of a C programming language
- CO-2: Apply the loops, arrays, functions and string concepts in C to solve the given problem
- CO-3: Apply the pointers and text input output files concept to find the solution for the given applications.
- CO-4: Use the Enumerated, Data types, Structures and Unions

Course	Expected Mapping with Programme Outcomes													
	(1- Weak Correlation; 2- Medium correlation; 3- Strong Correlation)													
Outcomes	PO-1	PO-2	PO-3	PO-4	PO-5	PO-6	PO-7	PO-8	PO-9	PO-10	PO-11	PO-12		
CO-1	1	-	-	-	-	-	-	-	-	-	-	-		
CO-2	-	3	1	-	-	-	-	-	-	-	-	-		
CO-3	-	3	1	-	-	-	-	-	-	-	-	-		
CO-4	1	3	-	-	-	-	-	-	-	-	-	-		





FEB120204: ENGINEERING GRAPHICS

Sr No.	Subject Content	Teaching Hours	Weightage (%)
1	INTRODUCTION TO ENGINEERING GRAPHICS: Scope of Engineering Drawing in all Branches of Engineering, Uses of Drawing Instruments and Accessories, Introduction to Drawing Standards BIS-SP-46, Representative Fraction, Types of Scales (Plainand Diagonal Scale), Dimensioning Terms and Notations, Types of Arrowheads, Lines, Lettering, Numbering and Dimensioning.	03	5%
2	ENGINEERING CURVES: Classification of Engineering Curves, Application of EngineeringCurves, Constructions of Engineering Curves - Conics, Spirals, Involutes and Cycloids with Tangents and Normal.	05	10%
3	PROJECTIONS OF POINTS AND STRAIGHT LINES:- Introduction to principal planes of projections, Notation System- Points in First, Second, Third and Fourth quadrants, Projections of line Parallel to Two and Perpendicular to one of the principal planes, Line parallel to one and inclined to two principal planes, Line inclined to all the three principal planes, True length of the line and its inclination with the reference planes	06	15%
4	PROJECTIONS OF PLANES: Projections of various planes -Polygonal, Circular and Elliptical shape inclined to one of the Reference Plane and inclined to two Reference Planes; Concept of Auxiliary Plane of Projections.	06	10%
5	PROJECTIONS OF SOLIDS AND SECTIONS OF SOLIDS: Classifications of Solids, Projections of right and regular solids with their axis Parallel to Two and Perpendicular to one of the principal planes, axis parallel to one and inclined to two principal planes, axis inclined to all the three principal planes. Section of solids and the true shape of the section	07	15%
6	DEVELOPMENT OF SURFACES : Methods of Development of Lateral Surfaces of Right Regular Solids, Parallel Line Development and Radial Line Development, Applications of Development of Surfaces.	06	15%







	(Odjalat 11	ivate State Offiver sit	y ACT 4 01 2010)
7	ORTHOGRAPHIC PROJECTIONS:		
	Projections on Principal Planes from Front, Top and Sides		
7	of the Pictorial view of an Object, First Angle Projection	05	15%
	and Third Angle Projection method; Full Sectional		
	Orthographic Views -Side and Front, Offset Cutting views.		
	ISOMETRIC VIEW/DRAWING AND ISOMETRIC		
8	PROJECTIONS:	04	15%
0	Isometric Scale, Conversion of orthographic views into	04	
	isometric projection, isometric view or drawing		

References Books:-

- 1. ENGINEERING GRAPHICS P. J. Shah; S. Chand & Co., New Delhi Publications.
- 2. Engineering Drawing
- 3. N.D. Bhatt & V.M. Panchal; Charotar Publishing House
- 4. Engineering Graphics I and II ByArunoday Kumar Tech Max Publication, Pune

COURSE OUTCOMES:

After completion of the course, the students will be able to:

- **CO1** To know and understand the conventions and the method of engineering drawing.
- CO2 Identify the Drawing Symbols, Conventions used in Engineering Drawing
- **CO3** Construct the Different types of Engineering Curves.
- CO4 To improve their visualization skills so that they can apply these skill in developing new products.
- Apply Descriptive Geometry Principles to Solve Engineering Problems Involving Points, Lines, Planes and Solids
- CO6 To improve their technical communication skill in the form of communicative drawings

		Expected Mapping with Programme Outcomes										
Course		(1- Weak Correlation; 2- Medium correlation; 3- Strong Correlation)										
Outcomes	PO-	PO-	PO-	PO-	PO-	PO-	PO-	PO-	PO-	PO-	PO-	PO-
	1	2	3	4	5	6	7	8	9	10	11	12
CO-1	3	3	3	-	2	2	2	2	2	2	-	2
CO-2	3	2	3	-	2	2	3	-	3	2	2	-
CO-3	3	-	-	-	3	2	2	-	2	2	-	-
CO-4	3	3	3	1	2	-	2	2	-	1	-	-
CO-5	3	3	3	2	2	1	2	1	-	-	-	-
CO-6	3	2	3	2	2	1	2	1	1	1	-	-



— Faculty of Engineeering







FEB120105: ENVIRONMENTAL SCIENCE

Contents:-

Sr No.	Subject Content	Teaching Hours	Weightage (%)
1	Introduction to Environment: Definition and Components of Environment, Relationship between the different components of Environment, Man and Environment relationship, Impact of technology on Environment, Environmental Degradation, Multidisciplinary nature of the Environment studies, its scope and importance in the present day Education System	02	08%
2	Ecology and Ecosystems: Introduction: Ecology- Objectives and Classification, Concept of an ecosystem- structure and functions of ecosystem Components of ecosystem- Producers, Consumers, Decomposers Bio-Geo- Chemical Cycles- Hydrologic Cycle, Carbon cycle, Energy Flow in Ecosystem, Food Chains, Food webs ,Ecological Pyramids Natural Resources: Renewable and Nonrenewable resources, exploitation and Conservation, Role of individual in conservation of natural resources.	04	14%
3	ENVIRONMENTAL POLLUTION: a) Water Pollution: Introduction — Water Quality Standards, Sources of Water Pollution, Classification of Water pollutants, Effects of water pollutants b) Air Pollution: Composition of air, Structure of atmosphere, Ambient Air Quality Standards, Classification of air pollutants, Sources of common air pollutants like PM, SO 2, NO X, Auto exhaust, Effects of common air pollutants c) Noise Pollution: Introduction, Sound and Noise, Noise measurements, Causes and Effects d) Solid Waste: Generation and management e) Bio-medical Waste: Generation and management f) E-waste: Generation and management	12	42%







		ivate State Offiversi	
	GLOBAL ENVIRONMENTAL ISSUES:		
	Sustainable Development, Climate Change, Global		
	Warming and Green House Effect, Acid Rain,	04	14%
	Depletion of Ozone layer, Carbon Footprint, Cleaner	04	1470
	Development Mechanism (CDM), International Steps		
4	for Mitigating Global Change		
	BASIC CONCEPT OF GREEN BUILDING AND		
	SMART CITIES & CONCEPT OF 4R's		
5	Green Building: Introduction, Objectives,	06	22%
	Fundamental Principles, Benefits of Green Building,	VO	2270
	Examples of Green Building Smart Cities: Concept,		
	Principles, Application of 4R's		

References Books:-

- 1. Textbook of Environmental Studies for Undergraduate Courses by ErachBharucha Second Edition, 2013 Publisher: Universities Press (India) Private Ltd, Hyderabad.
- 2. Basics of Environmental Studies by Prof Dr N S Varandani ,2013 Publisher: LAP Lambert

Academic Publishing, Germany


3. Environmental Studies by AninditaBasak ,2009 Publisher: Drling Kindersley(India)Pvt. Ltd

Pearson

- 4. Textbook of Environmental Studies by Deeksha Dave & S S Kateva, Cengage Publishers.
- 5. Environmental Sciences by Daniel B Botkin& Edward A Keller Publisher: John Wiley & Sons.
- 6. Environmental Studies by R. Rajagopalan, Oxford University Press
- 7. Environmental Studies by Benny Joseph, TMH publishers
- 8. Environmental Studies by Dr. Suresh K Dhameja, 2007 Published by : S K Kataria& Sons New Delhi
- 9. Basics of Environmental Studies by U K Khare, 2011 Published by Tata McGraw Hill

Course Outcomes:-

- **CO-1:** Identify the types of pollution in society along with their sources and have idea how to deal with them.
- **CO-2:** Realize the global environmental issues.
- **CO-3:** Conceptualize the principles of Green Buildings and Smart cities.
- **CO-4:** Implement the concept of recycle and reuse in all fields of engineering.
- **CO-5:** Student will understand Ecology and Ecosystem of nature.
- **CO-6:** Understand Renewable and Nonrenewable resources and how to use & save them.





								(Guja	ial Filvale 3	tate University	ALL 4 01 2016			
		Expected Mapping with Programme Outcomes												
Course	(1- Weak Correlation; 2- Medium correlation; 3- Strong Correlation)													
Outcomes PO-									PO-					
	1	2	3	4	5	6	7	8	9	10	11	12		
CO-1	3	2	2	2	-	2	3	2	1	1	2	2		
CO-2	3	3	1	-	-	1	3	2	2	-	1	1		
CO-3	3	2	2	1	1	1	3	2	-	-	2	2		
CO-4	3	2	2	-	2	2	2	2	-	1	2	2		
CO-5	3	-	-	-	-	1	3	1	-	-	1	1		
CO-6	3	2	-	-	-	1	3	2	-	-	1	1		






FEB130001: EFFECTIVE TECHNICAL COMMUNICATION

Sr No.	Subject Content	Teaching Hours	Weightage (%)
1	Dynamics of Communication: Definition and process, Kinesics, Proxemics, Paralinguistic features, Importance of Interpersonal and Intercultural Communication in today's organizations	06	20%
2	Technical Writing: Report writing, technical proposal, technical description, Businessletters(sales, order, complaint, adjustment, inquiry, recommendation, appreciation, apology, acknowledgement, coverletter), Agenda of meeting, Minutes of meeting, Resume writing Technical Communication: Public speaking, Group discussion, Presentation strategies, Interview skills, Negotiation skills, Critical and Creative thinking incommunication	14	45%
3	Ethics in Engineering: Scope of engineering ethics, Accepting and sharing responsibility, Responsible professionals and ethical corporations, resolving ethical dilemmas, Making moral choices.	04	12%
4	Etiquettes: Telephone etiquettes, Etiquettes for foreign business trips, Visits offoreign counterparts, Etiquettes for small talks, respecting privacyLearning to say NO, Time management	05	16%
5	Self-development and Assessment: Change, Grow, Persist, Prioritize, Read, Learn, Listen, Record,Remember, Asses, Think, Communicate, Relate, Dream.	03	07%

Reference Book:

- 1. Raman and Sharma, Technical Communications, OUP, New Delhi, 2017
- 2. Lata and Kumar, Communication Skills, OUP, New Delhi, 2018
- 3. Mike Martin and Roland Scherzinger, Ethics in Engineering, McGraw Hill, New York, 2014
- 4. Mohapatra and Sreejesh S., Case Studies in Business Ethics and Corporate Governance, Pearson, UP, 2013
- 5. Ramesh and Ramesh, The Ace of Soft Skills, Pearson, UP, 2019





6. Sherfield, Montgomery and Moody, Cornerstone: Developing Soft Skills, UP, 2009

COURSE OUTCOMES:

After completion of the course, the students will be able to:

CO-1: Define and discuss dynamics of Verbal and Non-Verbal aspects of Communication.

CO-2:Write various formal documents of technical and professional communication.

CO-3: Communicate in diverse formal situations taking place in organizations.

CO-4: Illustrate and examine the knowledge of ethical aspects of engineering.

CO-5: Demonstrate and explain social and professional etiquettes.

CO-6:Plan self-development and practice self-assessment.

		Expected Mapping with Programme Outcomes										
Course		(1- Weak Correlation; 2- Medium correlation; 3- Strong Correlation)										
Outcomes	PO-	PO-										
	1	2	3	4	5	6	7	8	9	10	11	12
CO-1	-	-	-	2	-	-	-	2	2	3	-	3
CO-2	-	-	-	2	-	1	-	1	-	3	1	3
CO-3	-	-	-	-	-	1	-	1	1	3	1	3
CO-4	-	-	-	-	-	1	1	3	2	3	1	3
CO-5	-	-	-	-	-	1	1	1	1	3	1	2
CO-6	-	1	1	1	-	1	-	-	2	3	-	3





FEB130002: INDIAN CONSTITUTION

Sr No.	Subject Content	Teaching Hours	Weightage (%)
1	Meaning of the constitution law and constitutionalism, History of Indian Constitution, Salient features and characteristics of the Constitution of India Meaning of the constitution law and constitutionalism, Background, Timeline of Formation of IC, Constituent Assembly, Membership, Drafting, Provision of Preamble, Implementation, Structures – Parts, Schedules & Articles, Appendix, Influence of other constitution, Special characteristics	05	17%
2	Fundamental Rights, Right to Equality under Article –14, Right to certain Freedom under Article 19 History, Right to Freedom, Right to Equality, Right against Exploitation, Right to Freedom of Religion, Right to Education & Culture, Right to Constitutional Remedies, Background, Provisions given under the article, Case – studies, Background, Provisions given under the article, Case – studies	06	21%
3	Scope of the Right to Life and Personal Liberty under Article 21, Fundamental Duties and its legal status, The Directive Principles of State Policy – Its importance and Implementation Background, Provisions given under the article, Case – studies, Background, Article 51-A, Implementations, Case – studies, Background, Part 4, Article – 36, 41, 43 Implementations, Article – 44, 45,48, 48A, 51, Implementations	05	18%
4	Federal structure and distribution of legislative and financial powers between the Union and the States (PART - I), Parliamentary Form of Government in India – The constitution powers and status of the President of India, Powers and Procedure for Amendments in Indian Constitution Political, Economic and Constitutional relations between the Union and States, Union List over the State List and the Concurrent List, History of Parliament, Houses of Parliament, Powers Article 53, Powers and Duties , Legislative, Executive, Judicial, Appointment, Financial, Diplomatic, Military, Pardoning, Emergency, Selection & Election Process, Background, Types, Procedure, Responsible Article	07	25%



Hansaba College of Engineering & Technology





	History of amendments in Indian Constitutional, Emergency Provisions: National Emergency, President Rule, Financial Emergency, Local Self Government – Constitutional Scheme in India		
5	Key amendments in Indian constitution, Background, Types, Procedure, Responsible Article, Background, Brief History, GVK Rao Committee, L.MSinghvi Committee, Timeline of Formation, Present scenario, Functions.	05	18%

Reference Books:

- 1. Constitutional Law of India, Dr. J.N. Pandey, Central Law Agency
- 2. Introduction to the Consitution of India, Durga Das Basu, LexisNexis.
- 3. Indian Constitutional Law, M.P. Jain, LexisNexis
- 4. V.N.Shukla's Constitution of India, Mahndra Pal Singh, Eastern Book Company
- 5. Constitutional Law I Structure, Udai Raj Rai, Eastern Book Company

COURSE OUTCOMES:

- **CO-1:**Enhance human values, create awareness about law enactment and importance of Constitution.
- **CO-2:** To Understand the Fundamental Rights and Fundamental Duties of the Indian Citizen to instil morality, social values, honesty, dignity of life and their social Responsibilities.
- **CO-3:** Create Awareness of their Surroundings, Society, Social problems and their suitable solutions while keeping rights and duties of the citizen keeping in mind.
- **CO-4:** Understand distribution of powers and functions of Local Self Government.
- **CO-5:** Understand the National Emergency, Financial Emergency and their impact on Economy of the country.
- **CO-6:** Explain the importance of Traditional knowledge in Agriculture and Medicine.



								(Guja	ial Filvale 3	tate University	ACT 4 01 2010,			
		Expected Mapping with Programme Outcomes												
Course	(1- Weak Correlation; 2- Medium correlation; 3- Strong Correlation)													
Outcomes	PO-	PO-	PO-	PO-	PO-	PO-	PO-	PO-	PO-	PO-	PO-	PO-		
	1	2	3	4	5	6	7	8	9	10	11	12		
CO-1	3	2	2	2	3	2	2	-	-	2	2	2		
CO-2	3	-	-	-	-	1	-	-	-	-	1	1		
CO-3	3	2	2	2	2	-	2	-	-	2	-	-		
CO-4	3	-	-	2	-	2	-	-	-	2	-	-		
CO-5	3	2	-	1	1	-	3	-	-	-	2	-		
CO-6	3	2	2	-	-	1	1	-	-	3	2	2		





FEB130101: ENGINEERING MATHEMATICS – III

Sr No.	Subject Content	Teaching Hours	Weightage (%)
1	Probability Probability spaces, conditional probability, independence; Discrete random variables, Independent random variables, the multinomial distribution, Poisson approximation to the binomial distribution, infinite sequences of Bernoulli trials, sums of independent random Variables, Moments, Variance of a sum, Correlation coefficient, Chebyshev's Inequality, Continuous random variables and their properties, distribution functions and densities, normal, exponential and gamma densities, Expectation of Discrete Random Variables	10	22%
	Bivariate Distributions		
2	Bivariate distributions and their properties, distribution of sums and quotients, conditional densities, Bayes' rule	04	08%
	Statistics	04	U8%
3	Measures of Central tendency: Moments, skewness and Kurtosis, Probability distributions: Binomial, Poisson and Normal, evaluation of statistical parameters for these three distributions, Correlation and regression, Rank correlation, Curve fitting by the method of least squares- fitting of straight lines, second degree parabolas and more general curves, Test of significance, Large sample test for single proportion, difference of proportions, single mean, difference of means, and difference of standard deviations, Test for single mean, difference of means and correlation coefficients, test for ratio of Variances – Chi-square test for goodness of fit, independence of attributes	14	30%
4	Numerical Methods Solution of polynomial , transcendental equations, Bisection method, Newton-Raphson method , Regula- Falsi method, Finite differences, Interpolation using Newton's forward and backward difference formulae, Central difference interpolation, Gauss's forward and backward formulae, Numerical integration:Trapezoidal rule , Simpson's 1/3rd and 3/8 rules, Ordinary	16	35%



Hansaba College of Engineering & Technology





	(Gujarat Priv	ate State Univers	sity Act 4 of 2018)
	differential equations: Taylor's series, Euler and		
	modified Euler's methods, Runge- Kutta method of		
	fourth order for solving first and second order equations,		
	Milne's and Adam's predicator-corrector methods,		
	Partial differential equations: Finite difference solution		
	two dimensional Laplace equation and Poisson equation,		
	Implicit and explicit methods for one dimensional heat		
	equation (Bender-Schmidt and Crank-Nicholson		
	methods), Finite difference explicit method for wave		
	equation		
	Partial Differential Equations		
5	First order partial differential equations, solutions of	02	05%
	first order linear and non-linear PDEs		

Reference Book:

- 1. D. Poole, Linear Algebra: A Modern Introduction, 2nd Edition, Brooks/Cole, 2005.
- 2. Erwin Kreyszig, Advanced Engineering Mathematics, 9th Edition, John Wiley & Sons, 2006.
- 3. S. J. Farlow, Partial Differential Equations for Scientists and Engineers, Dover Publications, 1993.
- 4. R. Haberman, Elementary Applied Partial Differential equations with Fourier Series and Boundary Value Problem, 4th Ed., Prentice Hall, 1998.
- 5. Ian Sneddon, Elements of Partial Differential Equations, McGraw Hill, 1964.
- 6. J. W. Brown and R. V. Churchill, Complex Variables and Applications, 7th Ed., Mc- Graw Hill, 2004.
- 7. P. Kandasamy, K. Thilagavathy, K. Gunavathi, Numerical Methods, S. Chand & Company, 2nd Edition, Reprint 2012.
- 8. S.S. Sastry, Introductory methods of numerical analysis, PHI, 4th Edition, 2005.
- 9. N.P. Bali and Manish Goyal, A text book of Engineering Mathematics, Laxmi
 Publications, Reprint, 2010.
- 10. Veerarajan T., Engineering Mathematics (for semester III), Tata McGraw-Hill, New Delhi, 2010.

Course Outcomes:-





- **CO-1:** solve algebraic equation related to electric engineering problem by using numerical methods and understand convergent of it
- **CO-2:** find unknown value of given data by using various interpolation methods and curve fitting
- CO-3: calculate integration and solve differential equations by using numerical methods
- **CO-4:** understand the terminologies of basic probability and their probability functions and apply it in electrical problems
- **CO-5:** understand the central tendency methods and apply it in electrical problems
- **CO-6:** observe and analyze the behavior of various discrete and continuous probability distributions

Солидо	Expected Mapping with Programme Outcomes (1- Weak Correlation; 2- Medium correlation; 3- Strong Correlation)											
Course Outcomes	PO-											
	1	2	3	4	5	6	7	8	9	10	11	12
CO-1	3	2	1	1	2	2	2	-	2	2	-	1
CO-2	3	2	2	1	2	2	2	-	2	1	-	-
CO-3	3	2	-	1	1	-	3	-	2	-	-	-
CO-4	3	2	-	1	1	-	3	-	2	1	-	-
CO-5	3	3	2	1	1	-	3	-	2	-	-	-
CO-6	3	2	1	1	1	-	3	-	2	2	-	-





FEB130302: ELECTRICAL CIRCUIT ANALYSIS

Unit	Description in detail	Teaching Hours	Weightage
I	Differential, multi-stage and operational amplifiers Differential amplifier; power amplifier; direct coupled multi-stage amplifier; internal structure of an operational amplifier, ideal op-amp, non-idealities in an op-amp (Output offset voltage, input bias current, input offset current, slew rate, gain bandwidth product) Linear applications of op-amp Idealized analysis of op-amp circuits. Inverting and non-inverting amplifier, differential amplifier, instrumentation amplifier, integrator, active filter, P, PI and PID controllers and lead/lag compensator using an op-amp, voltage regulator, oscillators (Wein bridge and phase shift). Analog to Digital Conversion.	10	18 %
II	Nonlinear applications of op-amp Hysteretic Comparator, Zero Crossing Detector, Square-wave and triangular-wave generators. Precision rectifier, peak detector. Combinational Digital Circuits Standard representation for logic functions, K-map representation, simplification of logic functions using K-map, minimization of logical functions. Don't care conditions, Multiplexer, De-Multiplexer/Decoders, Adders, Subtractors, BCD arithmetic, carry look ahead adder, serial adder, ALU, elementary ALU design, popular MSI chips, digital comparator, parity checker/generator, code converters, priority encoders, decoders/drivers for display devices, Q-M method of function realization	14	25 %
III	Sequential circuits and systems A 1-bit memory, the circuit properties of Bi-stable latch, the clocked SR flip flop, J- K-T and D types flip-flops, applications of flip-flops, shift registers, applications of shift registers, serial to parallel converter, parallel to serial converter, ring counter, sequence generator, ripple(Asynchronous) counters, synchronous counters, counters design usingflip flops, special counter IC's, asynchronous sequential counters, applications of counters.	28	50 %
IV	A/D and D/A Converters Digital to analog converters: weighted resistor/converter, R-2R Ladder D/A converter, specifications for D/A converters, examples of D/A converter lCs, sample and hold circuit, analog to digital converters: quantization and encoding, parallel comparator A/D converter, successive approximation A/D converter, counting A/D converter, dual slope A/D converter, A/D converter using voltage to frequency and voltage to time conversion, specifications of A/D converters, example of A/D converter ICs	04	07 %

Reference Books:







- 1. A. S. Sedra and K. C. Smith, "Microelectronic Circuits", New York, Oxford University Press, 1998.
- 2. J. V. Wait, L. P. Huelsman and G. A. Korn, "Introduction to Operational Amplifier theory and applications", McGraw Hill U. S., 1992.
- 3. J. Millman and A. Grabel, "Microelectronics", McGraw Hill Education, 1988.
- 4. P. Horowitz and W. Hill, "The Art of Electronics", Cambridge University Press, 1989.
- 5. P.R. Gray, R.G. Meyer and S. Lewis, "Analysis and Design of Analog Integrated Circuits", John Wiley & Sons, 2001.

Suggested Readings:

- 1. Ramakant A Gayakwad, Op- Amps and Linear Integrated Circuits, Prentice Hall of India
- 2. R. P. Jain, "Modern Digital Electronics", McGraw Hill Education, 2009.
- 3. M. M. Mano, "Digital logic and Computer design", Pearson Education India, 2016.
- 4. A. Kumar, "Fundamentals of Digital Circuits", Prentice Hall India, 2016.

Online Resources:

- 1. Preparation of videos for showing real life applications, Preparation of animations for understanding the concepts,
- 2. Preparation of Pictures with annotations to explain the concepts.

Practical / Activities:

- 1. To Study the different parameter of op-amp.
- 2. To analyze Frequency response of inverting amplifier and non-inverting amplifier.
- 3. To Study of op-amp as inverting amplifier and non-inverting amplifier.
- 4. OPAMP circuits –integrator, differentiator, and comparator.
- 5. Phase shift and Wein's Bridge oscillator with amplitude stabilization using OPAMPs.
- 6. Waveform generation Square, triangular and saw tooth wave form generation using OPAMPs.
- 7. Application of op-amp as low pass filter, high pass filter and band-pass filter.
- 8. Verification of function of Half/Full adder circuits.
- 9. Verification of function of Binary to Grey code conversion.
- 10. Verification of function of Latch and flip-flop.
- 11 Verification of counter circuit like binary up/down counter, decimal counter, ring counter, Johnson counter etc.
 - 11. Verification of Specification and Performance indices of D/A and A/D converters

COURSE OUTCOMES (ELECTRICAL CIRCUIT ANALYSIS - FEB130302)

After completion of the course, the students will be able to:

CO-1: Apply the knowledge of basic circuital laws and simplify the dc and ac networks using reduction techniques.





- **CO-2:** Analyze the dc and ac circuits using mesh and nodal analysis and network simplification theorems. Analyze the series and parallel resonant circuits
- **CO-3:** Infer and evaluate transient response, steady state response of series, parallel and compound circuits.
- **CO-4:** Develop Laplace transformed network for steady state and transient analysis.
- **CO-5:** Analyze dc and ac circuits and time domain response using Advance Tools like MATLAB, PSIM, etc.
- **CO-6:** Can find the transient response F the circuit and can apply Laplace and Fourier Transforms for simple electrical circuits.

Course		Expected Mapping with Programme Outcomes (1- Weak Correlation; 2- Medium correlation; 3- Strong Correlation)												
Outcomes	PO- 1	PO-	PO- 3	PO- 4	PO- 5	PO- 6	PO- 7	PO- 8	PO- 9	PO-10	PO- 11	PO- 12		
CO-1	3	3	2	3	-	-	-	-	-	1	-	2		
CO-2	3	3	1	2	1	1	1	-	-	1	-	1		
CO-3	3	3	1	2	1	1	1	-	-	-	-	1		
CO-4	3	3	1	2	2	1	1	-	-	-	-	-		
CO-5	3	3	-	1	3	1	1	1	-	1	-	-		
CO-6	3	3	-	1	3	1	1	-	-	1	-	-		



FEB130303: ANALOG & DIGITAL ELECTRONICS

Unit	Description in detail	Teaching Hours	Weightage
I	Differential, multi-stage and operational amplifiers Differential amplifier; power amplifier; direct coupled multi-stage amplifier; internal structure of an operational amplifier, ideal op-amp, non-idealities in an op-amp (Output offset voltage, input bias current, input offset current, slew rate, gain bandwidth product) Linear applications of op-amp Idealized analysis of op-amp circuits. Inverting and non-inverting amplifier, differential amplifier, instrumentation amplifier, integrator, active filter, P, PI and PID controllers and lead/lag compensator using an op-amp, voltage regulator, oscillators (Wein bridge and phase shift). Analog to Digital Conversion.	10	18 %
П	Nonlinear applications of op-amp Hysteretic Comparator, Zero Crossing Detector, Square-wave and triangular-wave generators. Precision rectifier, peak detector. Combinational Digital Circuits Standard representation for logic functions, K-map representation, simplification of logic functions using K-map, minimization of logical functions. Don't care conditions, Multiplexer, De-Multiplexer/Decoders, Adders, Subtractors, BCD arithmetic, carry look ahead adder, serial adder, ALU, elementary ALU design, popular MSI chips, digital comparator, parity checker/generator, code converters, priority encoders, decoders/drivers for display devices, Q-M method of function realization	14	25 %
III	Sequential circuits and systems A 1-bit memory, the circuit properties of Bi-stable latch, the clocked SR flip flop, J- K-T and D types flip-flops, applications of flip-flops, shift registers, applications of shift registers, serial to parallel converter, parallel to serial converter, ring counter, sequence generator, ripple(Asynchronous) counters, synchronous counters, counters design usingflip flops, special counter IC's, asynchronous sequential counters, applications of counters.	28	50 %
IV	A/D and D/A Converters Digital to analog converters: weighted resistor/converter, R-2R Ladder D/A converter, specifications for D/A converters, examples of D/A converter ICs, sample and hold circuit, analog to digital converters: quantization and encoding, parallel comparator A/D converter, successive approximation A/D converter, counting A/D converter, dual slope A/D converter, A/D converter using voltage to frequency and voltage to time conversion, specifications of A/D converters, example of A/D converter ICs	04	07 %

Reference Books:





- 1. A. S. Sedra and K. C. Smith, "Microelectronic Circuits", New York, Oxford University Press, 1998
- 2. J. V. Wait, L. P. Huelsman and G. A. Korn, "Introduction to Operational Amplifier theory and applications", McGraw Hill U. S., 1992.
- 3. J. Millman and A. Grabel, "Microelectronics", McGraw Hill Education, 1988.
- 4. P. Horowitz and W. Hill, "The Art of Electronics", Cambridge University Press, 1989.
- 5. P.R. Gray, R.G. Meyer and S. Lewis, "Analysis and Design of Analog Integrated Circuits", John Wiley & Sons, 2001.

Suggested Readings:

- 1. Ramakant A Gayakwad, Op- Amps and Linear Integrated Circuits, Prentice Hall of India
- 2. R. P. Jain, "Modern Digital Electronics", McGraw Hill Education, 2009.
- 3. M. M. Mano, "Digital logic and Computer design", Pearson Education India, 2016.
- 4. A. Kumar, "Fundamentals of Digital Circuits", Prentice Hall India, 2016.


Online Resources:

- 3. Preparation of videos for showing real life applications, Preparation of animations for understanding the concepts,
- 4. Preparation of Pictures with annotations to explain the concepts.

Practical / Activities:

- 1. To Study the different parameter of op-amp.
- 2. To analyze Frequency response of inverting amplifier and non-inverting amplifier.
- 3. To Study of op-amp as inverting amplifier and non-inverting amplifier.
- 4. OPAMP circuits –integrator, differentiator, and comparator.
- 5. Phase shift and Wein's Bridge oscillator with amplitude stabilization using OPAMPs.
- 6. Waveform generation Square, triangular and saw tooth wave form generation using OPAMPs.
- 7. Application of op-amp as low pass filter, high pass filter and band-pass filter.
- 8. Verification of function of Half/Full adder circuits.
- 9. Verification of function of Binary to Grey code conversion.
- 10. Verification of function of Latch and flip-flop.
 - 11 erification of counter circuit like binary up/down counter, decimal counter, ring counter, Johnson counter etc.
 - 12 Verification of Specification

- **CO-1:** Students will able to describe the functioning and selection of OP-AMP as per application.
- **CO-2:** Students will able to design and testing of OP-AMP based circuits.
- **CO-3:** Students will be able to design and implement Combinational and Sequential logic circuits.





CO-4: Students will be able describe the process of Analog to Digital conversion and Digital to Analog conversion.

CO-5: Understanding to characteristics of different Analog and digital electronic devices.

CO-6: Understanding the troubleshooting of different Analog and digital electronic devices.

				Expect	ed Map	ping w	ith Prog	gramme	Outcor	nes		
Course												
Outcomes												
	1	2	3	4	5	6	7	8	9	PO-10	11	12
CO-1	3	3	2	2	1	-	-	1	-	-	-	-
CO-2	3	2	2	2	2	-	-	-	-	-	-	-
CO-3	3	2	2	2	2	-	1	-	-	-	-	-
CO-4	3	2	2	2	2	-	1	-	-	-	-	-
CO-5	3	2	2	2	2	1	2	-	-	-	-	-
CO-6	3	2	2	-	3	1	1	-	-	-	-	-



FEB130304: CONTROL SYSTEM ENGINEERING

Unit	Description in detail	Teaching Hours	Weightage
I	Introduction Of Control Systems: Introduction to Control Systems: Introduction, Brief History of Automatic Control, Examples of Control Systems, Comparison Between Closed Loop And Open Loop Control Systems. Block Diagram Representation & Signal Flow Graphs: Mathematical Models of Systems: Differential Equations of Physical Systems, Linear Approximations of Physical Systems Basic definitions, advantages and disadvantages of block diagram, Block diagram reduction rules, Examples based on block diagram reduction techniques, Important definitions related to SFG, comparison of block diagram and SFG methods, Mason's gain Formula for SFG, Formation of SFG from equations and electrical networks.	13	30 %
П	Time Response Analysis: Transient and steady state response, stability and sensitivity, various test signals, steady state error, First and Second order system analysis, Damping Ratio, Time Domain Specifications The Time Response and the State Transition Matrix. System Stability Analysis: - The Stability of Linear Feedback Systems: The Concept of Stability The Routh-Hurwitz Stability Criterion, The Relative Stability of Feedback Control Systems, The Stability of State Variable Systems.	15	30 %
III	Root Locus: Introduction, General Rules for Constructing Root Loci. Root-locus Technique. The Root Locus Procedure, Parameter Design by the Root Locus Method, Sensitivity and the Root Locus, Three-Term (PID) Controllers. Frequency Domain Analysis:- Bode Plot, Nyquist plot Mapping Contours in the s-Plane, The Nyquist Criterion, Relative Stability and the Nyquist Criterion, Time-Domain Performance Criteria in the Frequency Domain, System Bandwidth, The Stability of Control Systems with Time Delays	16	30 %
IV	The Design of Feedback Control Systems: Approaches to System Design, Cascade Compensation Networks, Phase-Lead Design Using the Bode Diagram, Phase-Lead Design Using the Root Locus, System Design Using Integration Networks.	5	10 %

Reference Books:

- 1. Modern Control System by Richarc C. Drof and Robert H. Bishop, 11th Edition Person Int.
- 2. Modern Control Engineering by Katsuhiko Ogata, 4th Edition, Prentice Hall of India.
- 3. Automatic Control Systems by Benjamin C.Kuo, 8th Edition, FaridGolnaraghi, John Wiley & Sons
- 4. Control Systems Engineering by Nagrath and Gopal New Age Publication
- 5. Feedback and Control Systems by Joseph J Distefano 2nd Edition TMH
- 6. Feedback Control Systems by Dr. S.D. Bhide, R.A. Barapate, S. Satyanarayan, Tech-Max
- 7. Publication, Pune.





- **8.** Modern Control System Theory by Dr. M. Gopal, New Age International Publishers,
- **9.** 2nd edition, 1996.

Suggested Readings:

- 3. Control Systems by AshfaqHussain, HaroonAshfaq, DhanpatRai& Co.
- 4. Design of Feedback Control Systems by Stefani, Shahian, Savant, Hostetter, Oxford
- 5. University Press
- 6. Linear Control Systems by B.S.Manke, Khanna Publishers
- 7. Modern Control Engineering By Katsuhiko Ogata, 4th Edition, Prentice Hall of India

Online Resources:

- 1. Open source Math Tools:
 - http://maxima.sourceforge.net/
 - http://www.sagemath.org/
 - http://www.scilab.org/

Practical / Activities:

- 1. To Analysis Open Loop Control system.
- 2. To Analysis feedback control system.
- 3. To give different applications of control system.
- 4. To Analysis response of Type "0" Control system.
- 5. To Analysis response of Type "1" Control system.
- 6. To Analysis response of Type "2" Control system.
- 7. To Analysis Test Signal Generator.
- 8. Introduction to MATLAB/SCILAB Tool.
- 9. To Simulate Root Locus using MATLAB/SCILAB.
- 10. To Simulate Bode Plot using MATLAB/SCILAB.
- 11. To Simulate Nyquist Plot using MATLAB/SCILAB.

Draw chart of any close loop control system.

- **CO-1:** Apply systems theory to complex real world problems in order to obtain models that are expressed using differential equations, transfer functions, and state space equations
- **CO-2:** Predict system behavior based on the mathematical model of that system where the model may be expressed in time or frequency domain
- **CO-3:** Analyze the behavior of closed loop systems using tools such as root locus, Routh Hurwitz, Bode, Nyquist, and Matlab
- **CO-4:** Design controllers using classical PID methods, root locus methods, and frequency domain methods.
- CO-5: Devise a safe and effective method of investigating a system identification problem in the lab
- CO-6: Write a report that effectively communicates the results of an analysis or design.





								(Gujo	il at Filvate	State University	ACT 4 01 2010	1			
				Expect	ed Map	ping wi	ith Prog	ramme	Outcor	nes					
Course (1- Weak Correlation; 2- Medium correlation; 3- Stron											g Correlation)				
Outcomes	tcomes PO-											PO-			
	1	2	3	4	5	6	7	8	9	10-10	11	12			
CO-1	3	3	2	2	1	-	-	3	-	-	-	1			
CO-2	3	2	2	2	2	-	-	2	-	-	-	1			
CO-3	3	2	2	2	2	-	1	2	-	-	-	1			
CO-4	3	2	2	2	2	-	1	1	-	-	-	1			
CO-5	3	2	2	2	2	1	2	1	-	-	-	1			
CO-6	3	2	2	-	3	1	1	-	-	-	-	1			





FEB140001: ESSENCE OF INDIAN KNOWLEDGE TRADITION

Sr No.	Subject Content	Teaching Hours	Weightage (%)
1	Basic Structure of Indian Knowledge System	24	60%
2	Modern Science and Indian Knowledge System.	06	15%
3	Yoga	03	07%
4	Holistic Health care	03	08%
5	Case Studies	04	10%

References Books:-

- 1. V. Sivaramakrishna (Ed.), Cultural Heritage of India-Course Material, Bharatiya Vidya Bhavan, Mumbai, 5th Edition, 2014
- 2. Swami Jitatmanand, Modern Physics and Vedant, Bharatiya Vidya Bhavan
- 3. Fritz of Capra, Tao of Physics
- 4. Fritz of Capra, The wave of Life
- 5. V N Jha (Eng. Trans,), Tarkasangraha of Annam Bhatta, Inernational Chinmay Foundation, Velliarnad, Amaku,am
- 6. Yoga Sutra of Patanjali, Ramakrishna Mission, Kolkatta
- 7. GN Jha (Eng. Trans.) Ed. R N Jha, Yoga-darshanam with Vyasa Bhashya, VidyanidhiPrakasham, Delhi, 2016
- 8. RN Jha, Science of Consciousness Psychotherapy and Yoga Practices, VidyanidhiPrakasham, Delhi, 2016
- 9. P R Sharma (English translation), ShodashangHridayam

COURSE OUTCOMES:

- CO-1: Ability to understand, connect up and explain basics of Indian Traditional knowledge modern scientific perspective
- CO-2: Identify the concept of Traditional knowledge and its importance.
- CO 3: Explain the need and importance of protecting traditional knowledge.
- CO 4: Illustrate the various enactments related to the protection of traditional knowledge.





CO 5: Interpret the concepts of Intellectual property to protect the traditional knowledge.

CO 6: Explain the importance of Traditional knowledge in Agriculture and Medicine.

			E	xpecte	d Map	ping wi	th Prog	gramm	e Outc	omes			
Course		(1- Weak Correlation; 2- Medium correlation; 3- Strong Correlation)											
Outcomes	PO-	O-											
	1	2	3	4	5	6	7	8	9	10	11	12	
CO-1	3	-	-	-	2	3	2	2	2	3	1	1	
CO-2	2	2	2	1	2	-	-	1	-	2	-	-	
CO-3	2	3	-	1	1	-	2	-	-	2	-	-	
CO-4	3	3	3	1	1	2	2	-	-	-	-	-	
CO-5	2	2	2	2	2	-	-	-	-	2	-	-	
CO-6	-	3	2	2	2	3	-	1	-	2	3	-	





FEB130301: ELECTRICAL MACHINE-1

Sr No.	Subject Content	Teaching Hours	Weightage (%)
1	Electromechanical Energy Conversion: Principle, Singly Excited Magnetic System and Doubly Excited Magnetic system. Physical concept of torque production; Electromagnetic torque and Reluctance torque. Concept of General terms pertaining to Rotating Machines: Electrical & Mechanical degree, Pole pitch, Coil, Generated EMF in full pitched coil, Generated EMF in a short pitched Coil, EMF polygon, Distribution factor, Pitch factor. MMF produced by Distributed Windings, MMF of a coil, MMF of single phase distributed Winding, MMF waveform of Commutator machines.	8	15
2	D.C. Machines: Working principle, construction and methods of excitation. Armature Winding: Introduction of simplex lap and wave windings.DC generators: EMF equation – methods of excitation – separately and self-excited – shunt, series, compound - armature reaction – effects of armature reaction – demagnetizing & cross magnetizing ampere-turns – compensating windings – inter poles - commutation – methods to improve commutation - voltage build-up – no load characteristics – load characteristics – losses and efficiency – power flow diagram –parallel operation – applications of DC generators.	14	30
3	D.C. Motors: Principle of operation – back EMF – classification – torque equation – losses and efficiency – power flow diagram – performance characteristics of shunt, series and compound motors – starting of DC motors – necessity and types of starters – design of starters – speed control – methods of speed control – solid state speed control (block diagram) – testing – Swinburne's test – Hopkinson's test – separation of losses – retardation test – field test of dc motors – application of DC motor.	7	15
4	Transformers: Principle, construction and operation of single phase transformers, phasor diagram, equivalent circuit, voltage regulation, losses and efficiency, Testing- Open & short circuit tests, Polarity test, Sumpner's test, Separation of hysteresis and eddy current losses, Autotransformers - Construction, Principle, Applications and Comparison with two winding transformer, Three phase Transformer: Construction, various types of connection and their comparative features, 3-phase	21	40



Hansaba College of Engineering & Technology





(Gujarat Private State University Act 4 of 2018) transformer connections - Δ - Δ , Y-Y, Δ -Y, Y- Δ , V-V - vector groupings Yy0, Dd0, Yd1, Yd11, Dy1, Dy11, Scott connection - three winding transformer - tertiary winding - per unit impedance. Parallel operation of single phase and three phase transformers.Excitation phenomenon in transformers, Harmonics in single phase and three phase transformers, Tap changing Transformers - No load and on load tap changing transformers, Cooling methods of transformers. Special Transformers: Potential transformer, Current transformer, Pulse transformer, Audio frequency transformer, Grounding transformer.

References Books:-

- 1. Nagrath I J and Kothari D P, Electric Machines, Tata McGraw Hill
- 2. Ghosh, Electrical Machine, Pearson Education
- 3. P.S. Bhimbra, Electrical Machinery, Khanna Publishers
- 4. Clayton & Hancock, Performance & Design of DC machines, ELBS
- 5. MG Say, Theory, Performance & Design of A.C. Machines, CBS Publishers.
- 6. rving L. and Kosow, Electric Machinery and Transformers, Prentice-Hall of India
- 7. George Mcphersion ,"An Introduction to Electrical Machines and Transformers", John Wiley &Sons, NY

List of Suggested Practical:-

- To obtain Magnetizing Characteristics, Internal & External Characteristic of Self Excited DC Shunt Generator. Also obtain the critical filed resistance of the machine from magnetizing Characteristics.
- 2. To conduct direct load test on a D.C. Compound generator with a) Shunt field alone b) Cumulative and differential compounding for short and long shunt connections.
- 3. To obtain Speed-Torque characteristics of DC Series Motor and DC Shunt Motor.
- 4. To determine the efficiency of two similar shunt machines by regenerative method. (Hopkinson's Test.)
- 5. To perform filed test on D.C. series motor.
- 6. To determine the various losses in a D.C. machine and separation of its core losses.





- 7. To perform direct load test on a D.C. shunt motor and plot variation of (a) Input current (b) Speed(c) Torque (d) Efficiency versus output power.
- 8. To separate hysteresis and eddy current losses of a single phase transformer at rated voltage, frequency by conducting no load tests at different frequencies keeping V/f constant.
- 9. To operate two single phase transformers of different KVA ratings in parallel and plot the variation of currents shared by each transformer versus load current.
- 10. To conduct Sumpner test on two identical single phase transformers and determine their efficiency at various loads.
- 11. To conduct open circuit and short circuit test on a three phase three winding transformer and determine the equivalent circuit parameters.
- 12. To conduct Sumpner test on two identical single phase transformers and determine their efficiency at various loads.
- 13. Speed control of DC Shunt Motor using a) Armature control and b) field control methods. Also perform Swinburne's test on DC Shunt Motor.

List of open source software/learning Website:-

Lab Work: The necessary no. of Kits, breadboard, equipment, accessories and instruments etc... to be provided to conduct the above practical in a group of max. 4 students

List of Open Source Software/learning website:

Open Source Software:

- LTSpice for circuit simulation,

Web-based tools for design:

- http://www.fairchildsemi.com/support/design-tools/power-supply-webdesigner/
- http://www.ti.com/lsds/ti/analog/webench/overview.page

Circuit Lab:

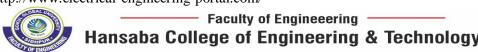
- https://www.circuitlab.com/editor/

Open source Math Tools:

- http://maxima.sourceforge.net/
- http://www.sagemath.org/
- http://www.scilab.org/
- http://www.gnu.org/software/octave/

Learning website

- http://www.electrical-engineering-portal.com/







- http://nptel.iitm.ac.in/courses.php

Active learning Assessment:-

Preparation of power-point slides: which may include videos, Animations, pictures, graphics for better understanding of theory and practical work. The faculty will allocatechapters/ parts of chapters to groups of students so that the entire syllabus can be covered. The power-pointslides should be put up on the web-site of the College/ Institute, along with the names of the students of the group, the name of faculty and the department.

COURSE OUTCOMES (Electrical Machines-I-FEB140301)

After completion of the course, the students will be able to:

CO-1: Understand working principle, performance, control and applications of DC Machines and Transformer.

CO-2:Carry out test and conduct performance experiments on DC machine and Transformer.

CO-3: To identify different part and function of DC machine and Transformer.

CO-4: To solve problems related to DC machine and Transformer.

CO-5: Understand various tests to be performed on transformers and induction machines to evaluate their performances.

CO-6: Analyse the working of three phase transformer, auto transformer and parallel operation of transformers.

				Expect	ed Map	ping wi	th Prog	gramme	Outcor	nes		
Course (1- Weak Correlation; 2- Medium correlation; 3- Strong Correlation)											ion)	
Outcomes	PO-	PO-	PO-	PO-	PO-	PO-	PO-	PO-	PO-	PO-10	PO-	PO-
	1	2	3	4	5	6	7	8	9	PO-10	11	12
CO-1	3	2	3	2	2	3	1	2	2	1	3	1
CO-2	3	2	2	1	2	2	-	-	-	-	-	-
CO-3	2	3	2	2	-	-	2	1	1	3	2	2
CO-4	3	2	2	-	-	2	3	-	-	2	-	-
CO-5	2	2	3	1	2	-	-	2	2	2	-	-
CO-6	3	3	1	2	3	3	1	2	-	3	3	-



FEB140302: Electromagnetic Fields

Sr No.	Subject Content	Teaching Hours	Weightage (%)
1	Vector Analysis Scalars and Vectors, Vector Algebra, The rectangular coordinate system, Vector components and unit vectors, The vector field, The dot product, The cross product, Circular cylindrical co-ordinates, Spherical co-ordinate system Coulomb's law and Electric Field Intensity The experimental law of Coulomb, Electric field intensity, Field due to a continuous volume charge distribution, Field of a line charge, Field of a sheet charge. Electric Flux Density, Gauss' law and Divergence Electric flux density, Gauss' law, Application of Gauss' law: some symmetrical charge distributions, Application of Gauss' law to differential volume element, Divergence, Maxwell's first equation, The divergence theorem	11	28
2	Energy and Potential Energy expended in moving a point charge in electric field, The line integral, Definition of potential and potential difference, The potential field of a point charge, The potential field of a system of charges, Potential gradient, The dipole, Energy density in the electrostatic field Current and Conductors Current and current density, Continuity of current, Metallic conductors, Conductor properties and boundary conditions, Semiconductors. Dielectrics and capacitance The nature of dielectric materials, Boundary conditions for perfect dielectric materials, Capacitance, Several capacitance examples, Capacitance of a two wire line	10	25
3	Poisson's and Laplace's Equation Derivation of Poisson's and Laplace's equations, Uniqueness theorem, Example of the solution of Laplace's equation Example of solution of Poisson's equation The Steady Magnetic Field Biot Savart law, Ampere's circuital law, Curl, Stoke's theorem, Magnetic flux and magnetic flux density, The scalar and vector magnetic potentials, Derivation of steady magnetic field laws.	7	19



Hansaba College of Engineering & Technology





	(Gujarat Pri	ivate State Universit	y ACT 4 01 2018)
4	Magnetic Forces, Materials and Inductance Force on a moving charge, Force on a differential current element, Force between differential current elements, Force and torque on a closed circuit, The nature of magnetic materials, Magnetization and permeability, Magnetic boundary conditions, The magnetic circuit, Potential energy and forces on magnetic materials, Inductance and mutual inductance Time Varying Fields and Maxwell's equation Faraday's Law, Displacement current, Maxwell's equation in point form, Maxwell's equation in integral form Effects of Electromagnetic Fields Electromagnetic Interference and Compatibility (EMI/EMC), EMI Sources, Effects of EMI, Methods to eliminate EMI, EMC Standards, Advantages of EMC standards, Biological effects of EMI/EMR (Electromagnetic Interference, Electromagnetic radiation)	10	28

References Books: -

- 1. Engineering Electromagnetics by W.H. Hayt and J A Buck, Tata McGraw Hill Publications
- 2. Electromagnetic Field Theory and Transmission Lines by G.S.N. Raju, Pearson Education
- 3. Fundamentals of Electromagnetics by A.V. Mahatme, University Science Press
- 4. Elements of Electromagnetics by Matthew N.O. Sadiku, Oxford University Press
- 5. Electromagnetics with Applications by Kraus and Fleisch, Tata McGraw Hill Publications
- 6. Fundamentals of Engineering Electromagnetics by Sunil Bhooshan, Oxford University Press

List of open source software/ learning Website:-

Numerical based on solving Engg. Electromagnetics problems using MATLAB for tutorials are available in CD accompanied with the book of "Fundamentals of Engineering Electromagnetic by Sunil Bhooshan" Matlab Experiments manual for Electromagnetic by Dr. M.H. Bakr

Active learning Assessment:-

Preparation of power-point slides: which may include videos, animations, pictures, graphics for better understanding of theory and practical work. The faculty will allocate chapters/ parts of chapters to groups of students so that the entire syllabus can be covered. The power-point slides should be put up





on the web-site of the College/ Institute, along with the names of the students of the group, the name of faculty and the department.

COURSE OUTCOMES (Electromagnetic Fields-FEB140302)

- **CO-1:**. To differentiate different types of coordinate systems and use them for solving the problems of electromagnetic field theory.
- **CO-2:**. To describe static electric and magnetic fields, their behavior in different media, associated laws, boundary conditions and electromagnetic potentials.
- **CO-3:**To use integral and point form of Maxwell's equations for solving the problems of electromagnetic field theory.
- **CO-4:**To describe time varying fields, propagation of electromagnetic waves in different media, pyonting theorem, their sources & effects and to apply the theory of electromagnetic waves in practical problems.
- **CO-5:**To apply concepts of Wave reflection and refraction, Smith Chart in practical Field.
- **CO-6:**Understand the concepts related to Faraday's law, induced emf and Maxwell's equations.

				Expect	ed Map	ping wi	ith Prog	ramme	Outcor	mes			
Course		(1- Weak Correlation; 2- Medium correlation; 3- Strong Correlation)											
Outcomes	nes PO-												
	1	2	3	4	5	6	7	8	9	PO-10	11	12	
CO-1	3	2	3	2	2	3	1	2	2	1	3	1	
CO-2	3	2	3	2	2	2	-	-	3	2	-	-	
CO-3	2	2	3	-	-	-	2	2	1	2	3	2	
CO-4	3	2	3	2	1	2	-	-	-	2	-	-	
CO-5	2	3	1	1	2	-	2	2	1	2	2	2	
CO-6	3	3	1	2	2	3	-	2	3	3	3	-	





FEB140303: INTERNET OF THINGS

Sr No.	Subject Content	Teaching Hours	Weightage (%)
1	IoT& Web Technology The Internet of Things Today, Time for Convergence, Towards the IoT Universe, Internet of Things Vision, IoT Strategic Research and Innovation Directions, IoT Applications, Future Internet Technologies, Infrastructure, Networks and Communication, Processes, Data Management, Security, Privacy & Trust, Device Level Energy Issues, IoT Related Standardization, Recommendations on Research Topics.	8	15%
2	M2M to IoT – A Basic Perspective— Introduction, Some Definitions, M2M Value Chains, IoT Value Chains, An emerging industrial structure for IoT, The international driven global value chain and global information monopolies. M2M to IoT-An Architectural Overview— Building an architecture, Main design principles and needed capabilities, An IoT architecture outline, standards considerations	12	30%
3	IoT Architecture -State of the Art – Introduction, State of the art, Architecture Reference Model- Introduction, Reference Model and architecture, IoT reference Model, IoT Reference Architecture- Introduction, Functional View, Information View, Deployment and Operational View, Other Relevant architectural views	12	30%
4	Introduction, IoT applications for industry: Future Factory Concepts, Brownfield IoT, Smart Objects, Smart Applications, Four Aspects in your Business to Master IoT, Value Creation from Big Data and Serialization, IoT for Retailing Industry, IoT For Oil and Gas Industry, Opinions on IoT Application and Value for Industry, Home Management, eHealth. Internet of Things Privacy, Security and Governance Introduction, Overview of Governance, Privacy and Security Issues, Contribution fromFP7 Projects, Security, Privacy and Trust in IoT-Data-Platforms for Smart Cities, FirstSteps Towards a Secure Platform, Smartie Approach. Data Aggregation for the IoTinSmart Cities, Security	14	25%

References Books: -

- Vijay Madisetti and ArshdeepBahga, "Internet of Things (A Hands-on-Approach)",1st Edition, VPT, 2014
- 2. Francis daCosta, "Rethinking the Internet of Things: A Scalable Approach to Connecting Everything", 1st Edition, Apress Publications, 2013





3. CunoPfister, Getting Started with the Internet of Things, O"Reilly Media, 2011, ISBN: 978-1-4493-1

List of Suggested Practical:-

- 1. Define and Explain Eclipse IoT Project.
- 2. List and summarize few Eclipse IoT Projects.
- 3. Sketch the architecture of IoT Toolkit and explain each entity in brief.
- 4. Demonstrate a smart object API gateway service reference implementation in IoT toolkit.
- 5. Write and explain working of an HTTP- to-CoAP semantic mapping proxy in IoT toolkit.
- 6. Describe gateway-as-a-service deployment in IoT toolkit.
- 7. Explain application framework and embedded software agents for IoT toolkit.
- 8. Explain working of Raspberry Pi.
- 9. Connect Raspberry Pi with your existing system components.
- 10. Give overview of Zetta.

List of open source software/learning Website:-

- 1. https://github.com/connectIOT/iottoolkit
- 2. https://www.arduino.cc/
- 3. http://www.zettajs.org/

Active learning Assessment:-

Preparation of power-point slides, which include videos, animations, pictures, graphics for better understanding theory and practical work — The faculty will allocate chapters/ parts of chapters to groups of students so that the entire syllabus to be covered. The power-point slides should be put up on the web-site of the College/ Institute, along with the names of the students of the group, the name of the faculty, Department and College on the first slide.

COURSE OUTCOMES (INTERNET OF THINGS -FEB140303)

- **CO-1:**Understand the vision of IoT from a global context.
- **CO-2:** Understand the application of IoT.
- **CO-3:** Determine the Market perspective of IoT.
- **CO-4:** Use of Devices, Gateways and Data Management in IoT.
- **CO-5:** Able to understand the application areas of IOT





CO-6: Able to understand building blocks of Internet of Things and characteristics.

Course	Expected Mapping with Programme Outcomes (1- Weak Correlation; 2- Medium correlation; 3- Strong Correlation)											
Outcomes	PO- 1	PO- 2	PO- 3	PO- 4	PO- 5	PO- 6	PO- 7	PO- 8	PO- 9	PO-10	PO- 11	PO- 12
CO-1	2	2	2	2	1	2	1	2	2	2	2	2
CO-2	3	3	3	2	3	2	2	3	2	-	3	3
CO-3	2	1	2	-	2	-	3	-	-	3	-	2
CO-4	2	-	-	2	-	-	-	2	-	1	2	2
CO-5	2	2	2	-	3	3	2	3	3	-	-	-
CO-6	3	-	1	3	1	-	3	2	2	-	1	-





FEB140304: POWER PLANT ENGINEERING

Sr No.	Subject Content	Teachin g Hours	Weightag e (%)
1.	Introduction: Amount of generation of electric power from Conventional and non-conventional sources of energy in Gujarat and India and some developed countries of the world. Steam power station: Schematic arrangement, advantages and disadvantages, choice of site, efficiency of steam power station, Types of prime movers, Characteristic, speed control & auxiliaries. Environmental aspectsFor selecting the sites and locations of thermal power stations. Hydro power station: Schematic arrangement, advantages and disadvantages, choice ofSite constituents of hydro power plant, Hydro turbine. Environmental aspects for selecting the sites and locations of hydro power stations	08	20%
2	Nuclear power station: Schematic arrangement, advantages and disadvantages, selection Of site, types of reactors, Hazards, Environmental aspects for selecting the sites and locations of nuclear power stations. Gas turbine power plant: Schematic arrangement, advantages and disadvantages of Gas Turbine power plant. Open cycle and Closed cycle gas turbine power plant, Combined cycle power plant, Comparison of various power plants Diesel power station: Introduction, Schematic arrangement, Advantages and disadvantages, Choice and characteristic of diesel engines, auxiliaries.	09	20%





		State University	401 2016)
	Power Generation by Non Conventional Energy Sources:		
	Introduction: Need of Renewable energy		
	Fossil fuel based systems		
	 Impact of fossil fuel based systems 		
	 Non-conventional energy – seasonal variations and 		
	availability		
	 Renewable energy – sources and features 		
	 Distributed energy systems and dispersed generation (DG) 		
	Wind Power Conversion System:		
	Introduction to wind energy		
	 basic principles of wind energy conversion 		
	 forces on the blade 		
	 power in the wind – maximum power 		
3	 wind energy conversion – wind data and (qualitative 	12	30%
3	treatment only) energy estimation	12	3070
	Basic components of wind energy conversion systems		
	 classifications of WECS-HAWT, VAWT, Geared wind 		
	• power plants (WPPs), direct-drive WPPs and Hybrid		
	(semi geared)		
	• WPPs		
	Schemes of electric generation Squirmal Coop Industrian Congretons (SCIC), wound not an		
	Squirrel Cage Induction Generators (SCIG), wound rotor (NULC) deaths find (DEIG) around a standard and a		
	• (WRIG), doubly-fed (DFIG), wound rotor synchronous		
	generator (WRSG), Permanent magnet synchronous		
	generator (PMSG)		
	Comparison/ advantages and disadvantages of WECS. Situation and disadvantages of WECS.		
	Site selection considerations. Numerical		
	Tariff and Economic aspects in power Generation:		
	Terms commonly used in system operation, various factors		
	affecting cost of generation: Load curves, load duration curves,		
	Connected load, maximum load, Peak load, base load and peak		
	load power plants, load factor, Plant capacity factor, Plant use		
	factor, Demand factor, diversity factor, Cost of power plant,		
	Tariffs, Photovoltaic Power Conversion systems:		
	Solar radiation spectrum.		
	Radiation measurement.		
4	 Applications of solar thermal systems 	13	30%
•	1. Heating	15	3070
	2. Cooling		
	3. Drying		
	4. Distillation		
	5. Power generation		
	 Solar Photovoltaic(SPV) systems 		
	1. Operating principle		
	2. Photovoltaic cell concepts		
	3. Types of solar cells, fabrication of SPV cells		
	4. Cell, module, array (Series and parallel		



Hansaba College of Engineering & Technology





connections)

- 5. SPV system components and their characteristics, applications
- 6. Block diagram of general SPV system
- 7. Battery sizing and Array sizing
 - Applications of Solar Photovoltaic systems
- 1. Battery charging
- 2. Pumping
- 3. Lighting
 - Green Building (Solar thermal, Solar PV)
- 1. Sizing residential systems
- 2. Batteries and Inverters
 - Present Status of PV in India


Governmental incentives, Numerical

Reference Book

- 1. A Text book of Power System Engineering, A Chakrabarti, M. L Soni, P. V. Gupta, U. S. Bhatnagar, Dhanpat Rai Publication
- 2. Renewable Energy Technologies, Solanki, Chetan S., PHI Learning, New Delhi, 2011
- 3. Wind Power Technology, Earnest, Joshua, PHI Learning, New Delhi, 2013
- **4.** Renewable Energy Sources for Sustainable Development, N.S. Rathore and N. L. Panwar, New India Publishing Agency, New Delhi
- 5. Wind Power in Power System, Thomas Ackermann, John Willey &Sons, 2005
- 6. Renewable Energy Resources, J. Twidell and T. Weir, E & F N Spon Ltd, London, 1999
- 7. Electric Power Generation: Transmission and Distribution, S. N. Singh, PHI Learning, New
- **8.** Electrical Power, Dr. S.L. Uppal

List of Suggested Experiments:

- 1. Interpret the line diagram of Thermal Power Station (T.P.S.) and main cycles & explain Working of T. P. S.
- 2. Prepare technical report of visit to a nearby T.P.S./Prepare a report on thermal power Stations in Gujarat by collecting data from Internet
- 3. Study on load curve preparation and its interpretation.
- 4. Prepare technical report of visit to a nearby H.P.S./Prepare a report on Hydro power stations in Gujarat by collecting data from Internet.
- 5. Visit the website of MNRE/GEDA and prepare a report.
- 6. Draw and Interpret schematic diagram of gas based power plant
- 7. Study and working of various Equipments used in Diesel power plant/Diesel power plant





- 8. Study and working of various Equipments used in Nuclear power plant/Nuclear power plant
- 9. Study of Substation layout and equipments used in substations
- 10. Solar insolation measurement using Optical pyranometer
- 11. Solar cell/module/Array modelling, I-V char and performance analysis
- 12. PV module design and output analysis
- 13. Energy Conversion in Wind. (Prototype Wind Mill of 500W)
- 14. Case studies of Commercial/ Industrial/ Residential PV energy conservation systems and their economic analysis
- 15. Visit of Wind farm. Analysis of various aspects of wind farm
- 16. Study of Lead Acid Battery as a energy storage.
- 17. Wind power and annual energy estimation from wind data.
- 18. Pay back analysis, financial work sheet of a renewable energy project

Major Equipment:

- 1. Model s of various equipments used in power plants/ power plants
- 2. Solar module.
- 3. Optical pyranometer
- 4. Storage batteries charging/discharging
- 5. 2 kW concentrated solar power (CSP) system
- 6. 1 kW direct-drive small wind turbines
- 7. 5 kW geared small wind turbine


List of Open Source Software/learning website:

MATLAB/Scilab

- 1. Solar cell/module/Array modelling and I-V curve
- 2. Simulation of Battery charging/discharging

COURSE OUTCOMES (Power Plant Engineering- FEB140304)

- **CO-1:**Describe the working of thermal power station (TPS) using single line diagram and state the functions of the major equipment and auxiliaries of a TPS.
- **CO-2:**Explain hydro energy conversion process with block diagrams and identify the appropriate site for it.
- **CO-3:**Explain the working of Nuclear power station.
- **CO-4:**Describe the working of Diesel power station and Gas turbine power plant.
- **CO-5:**Discuss the working principle and basic components of the hydro electric plants and the economic principles and safety precautions involved with it.





CO-6:Discuss and analyze the mathematical and working principles of different electrical equipments involved in the generation of power.

	Expected Mapping with Programme Outcomes											
Course	ourse (1- Weak Correlation; 2- Medium correlation; 3- Strong Correlation)											
Outcomes	PO-	PO-	PO-	PO-	PO-	PO-	PO-	PO-	PO-	DO 10	PO-	PO-
	1	2	3	4	5	6	7	8	9	PO-10	11	12
CO-1	3	2	3	2	2	3	2	2	2	1	3	1
CO-2	2	3	2	2	3	1	-	-	2	3	-	-
CO-3	1	2	3	-	2	-	2	3	1	2	1	1
CO-4	2	1	-	2	2	1	2	-	-	2	-	-
CO-5	2	2	2	1	1	-	3	1	2	2	2	2
CO-6	3	3	1	2	3	2	-	2	3	1	2	-

Hansaba College of Engineering & Technology





FEB140305: POWER ELECTRONICS-I

Sr No.	Subject Content	Teaching Hours	Weightage (%)
1	Thyristor Fundamentals Construction of SCR, Operating modes, Two transistor analogy, Static & dynamic characteristics, Gate characteristics, Turn on & turn off methods (Commutation methods), Series and Parallel operations of SCRs: Need, String efficiency, Issues, Static and Dynamic Equalizing circuit and Means to minimize the effect of mis-match Isolation of gate and base drive using pulse transformer and Opto-couplers Gate Drive/Triggering circuits: R trigger, RC trigger, Cosine Triggering, UJT and Programmable UJT as an oscillator and triggering circuit based on them Ratings, Cooling and Heat sinks, Thermal Modeling, di/dt and dv/dt protection, Design of Snubber Circuit, Over Voltage and Over Current protections, Gate protections, Electro Magnetic Interference(EMI) and Shielding. Introduction to Power Semiconductor Devices and Thyristor family Construction and Characteristics of Power diodes, Power Transistors, Power MOSFET, Insulated Gate Bipolar transistors (IGBTs) SCR, DIACs, TRIACs, Light Activated SCRs (LASCRs), Reverse Conducting Thyristor, (RCT), Asymmetrical SCR (ASCR), Gate turn-off Thyristors (GTOs), Integrated Gate-Commutated Thyristors (IGCTs), MOS controlled Thyristors (MCTs), Power Integrated circuits (PICs), Intelligent Modules.	14	40
2	Phase Controlled (AC to DC) Converters Review of half-wave and full-wave diode rectifier (with RL load); Principle of phase controlled converter operation; Operation of 1- phase half wave converter with R, RL and RLE load; Significance of free-wheeling diode; 1-phase full wave converter: Center-tapped and Bridge Configuration; Operation and analysis with R,RL, RLE load; Analysis; Gating Requirements; Conversion (Rectification) and Inversion mode of operation; Operation and analysis of 1-phase Semi-converter/ Half-controlled converter: Asymmetric and Symmetric Configurations; 3-phase converters: Operation of half wave converter; Full wave fully controlled converters: Analysis and operation with different type of loads; Rectification and Inversion Mode; Semi-controlled converter; Dual Converter: Principle and operation; 1-phase and 3- phase configurations; Simultaneous and Non-simultaneous operation Effect of source and load inductances, Power factor improvement techniques, Applications of AC-DC converters	7	22



Hansaba College of Engineering & Technology





	(Oujai at Frivate	State University AC	1 4 01 2010)
3	DC to DC Converters The chopper, Basic principle of DC chopper, Classification of DC choppers, Control strategiesBasic DC-DC converter (switch regulator) topologies: Principle, operation and analysis for Stepdown (Buck), Step-up (Boost), Step up/down (Buck-Boost), Continuous conduction and Discontinuous conduction operationChopper configurations: Voltage Commutated, Current Commutated, Load Commutated Chopper Multi-phase chopper, Application of DC to DC Converter. DC Drives with phase controlled converters Basic characteristics of DC motors, Two zone operation, Four quadrant operation (Operating modes), Principles of DC motor speed controlSingle phase separately excited drives: Half Wave converter, Semi-converter and Fully Controlled converter based drives; Braking operation of separately excited driveSingle phase Series DC motor drive: Semi-converter and Fully Controlled converter based drives3-phase separately excited drives: Half Wave converter, Semi-converter and Fully Controlled converter based drives.	10	29
4	DC drives with dc-dc converters Principle of power control (motoring control) of separately excited and series motor with DC-DC Converter; Steady-state analysisPrinciple of Regenerative Braking; Chopper configuration for Regenerative braking; Analysis for minimum and maximum speed for Regenerative Braking; Combined regenerative and rheostatic brake control; Two and four quadrant DC-DC converter drives	4	9

References Books:-

- 1. M D Singh and K B Khanchandani, "Power electronics", TMH, New Delhi, 2nded., 2007.
- 2. Muhammad H. Rashid, "Power Electronics -Circuits, Devices and Applications", Prentice Hall of India, 3rd ed., 2003.
- 3. Vedam Subramanyam, "Power Electronics –Devices, Converters and Applications", New Age International Publishers Pvt. Ltd., Bangalore, 2nded. 2006.
- 4. P.S. Bimbhra, "Power Electronics", Khanna Publishers, New Delhi, 2012...
- 5. Ned Mohan, Undeland and Robbins, "Power Electronics –Converters, Applications and Design", John Willey & sons, Inc., 3rd ed., 2003.
- 6. V.R.Moorthi, "Power Electronics", Oxford University press, 2005.
- 7. G..K. Dubey, S.R. Doradla, A. Joshi, and R.M.K. Sinha, "Thyristorised Power Controllers", New Age International Ltd. Publishers, 1986 (Reprint 2008).

List of SuggestedPractical:-





- 1. To test different type of semiconductor devices with the help of data sheet, physical appearance and series.
- 1. Static and dynamic characteristics of an SCR.
- 2. Output characteristics and transfer characteristics of Power MOSFET.
- 3. R and RC triggering scheme and to determine the firing angle control range.
- 4. Principle of voltage commutation and current commutation to turn off an SCR.
- 5. Line synchronized UJT triggering and its use for firingthe SCRs of ac-dc converter
- 6. Use of Triac as a Fan regulator
- 7. Performance 1- Φ semi-converter & 1- Φ fully controlled (bridge) converter with R and RL load.
- 8. Time ratio control for regulating the output voltage of a step-down chopper
- 9. Time ratio control for regulating the output voltage of a step-up chopper
- 11. Performance of three phase fully controlled and half-controlled converter with R and R-L load
- 12. Speed control of DC separately excited motor with phase controlled converter or DC-DC converter.

COURSE OUTCOMES (Power Electronics- I- FEB140305)

- **CO-1:** Explain the construction and characteristics of Power semiconductor devices and fundamental of thyristors and family.
- **CO-2:** To Analyze ac to dc and dc to dc converters. .
- **CO-3:** To design ac to dc and dc to dc converters.
- **CO-4:** Apply the knowledge of power electronic converter for speed control of DC motors.
- **CO-5:** Simulate power electronic converters and their control scheme.
- **CO-6**: Analyze and design various power converter systems.

		Expected Mapping with Programme Outcomes													
Course		(1- Weak Correlation; 2- Medium correlation; 3- Strong Correlation)													
Outcomes	PO-	PO-	PO-	PO-	PO-	PO-	PO-	PO-	PO-	PO-	PO-	PO-	PO-10	PO-	PO-
	1	2	3	4	5	6	7	8	9	PO-10	11	12			
CO-1	2	2	2	2	1	2	1	2	2	2	2	2			
CO-2	3	3	3	2	-	2	-	3	2	3	3	3			
CO-3	2	2	2	-	-	-	-	-	-	3	2	2			
CO-4	2	3	3	2	-	-	-	-	-	1	2	3			
CO-5	2	2	2	-	-	3	-	-	3	3	2	3			
CO-6	3	2	1	3	1	-	-	-	2	3	1	2			







FEB150001: ENGINEERING ECONOMICS AND MANAGEMENT

Sr. No.	Торіс	Teaching Hrs.	Weightage
1	Introduction to Economics; Definitions, Nature, Scope, Difference between Microeconomics & Macroeconomics Theory of Demand & Supply; meaning, determinants, law of demand, law of supply, equilibrium between demand & supply Elasticity; elasticity of demand, price elasticity, income elasticity, cross elasticity Theory of production; production function, meaning, factors of production (meaning & characteristics of Land, Labour, capital & entrepreneur), Law of variable proportions & law of returns to scale Cost; meaning, short run & long run cost, fixed cost, variable cost, total cost, average cost, marginal cost, opportunity cost. Break even analysis; meaning,	08	20%
2	Markets; Meaning, types of markets & their characteristics (Perfect Competition, Monopoly, Monopolistic Completion, Oligopoly) National Income; meaning, stock and flow concept, NI at current price, NI at constant price, GNP, GDP, NNP,NDP, Personal Basic economic problems; Poverty-meaning, absolute & relative poverty, causes, measures to reduce Unemployment: meaning, types, causes, remedies Inflation; meaning, types, causes, measures to control Money; Meaning, functions, types, Monetary policy- meaning, objectives, tools, fiscal policy-meaning, objectives, tools Banking; meaning, types, functions, Central Bank- RBI; its functions, concepts; CRR, bank rate, repo rate, reverse repo rate, SLR.	13	30 %
3	Introduction to Management; Definitions, Nature, scope Management & administration, skill, types and roles of managers Management Principles; Scientific principles, Administrative principles, Maslow's Hierarchy of needs theory Functions of Management; Planning, Organizing, Staffing, Directing, Controlling (meaning, nature and importance) Organizational Structures; meaning, principles of organization, types-formal and informal, line, line & staff, matrix, hybrid (explanation with	14	33 %



Hansaba College of Engineering & Technology





(Oujarat Private State	to omitorally met 4 of	2010)
merits and demerits), span of control, departmentalization. IntroductiontoMarketingmanagement; MarketingMix, con cepts of marketing, demandforecasting and methods, market segmentation Introduction to Finance Management; meaning, scope, sources, functions		
Introduction to Production Management; Definitions, objectives, functions, plant layout-types & factors affecting it, plant location- factors affecting it. Introduction to Human Resource Management; definitions, objectives of manpower planning, Corporate Social Responsibility; meaning, importance Business Ethics; meaning, importance	07	17 %

Reference Books:

- 1. Engineering Economics, R.Paneerselvam, PHI publication
- 2. Fundamentals of Management: Essential Concepts and Applications, PearsonEducation, Robbins S.P. and Decenzo David A.
- 3. Economics: Principles of Economics, N Gregory Mankiw, Cengage Learning
- 4. Principles and Practices of Management by L.M.Prasad
- 5. Principles of Management by Tripathy and Reddy.
- 6. Modern Economic Theory, By Dr. K. K. Dewett& M. H. Navalur, S. ChandPublications

Practical / Activities:

- 1. Preparation of power-point slides, which include videos, animations, pictures, graphics for better understanding theory.
- 2. The faculty will allocate chapters/ parts of chapters to groups of students so that the entire syllabus to be covered
- 3. The power-point slides should be put up on the web-site of the College/ Institute, along with the names of the students of the group, the name of the faculty, Department and College on the first slide. The best three works should submit to GGU.



Course Outcome:

- **CO-1:** The course is intended to provide basic understanding of Economics and Management to engineering students with following aspects: To impart knowledge, with respect to concepts, principles and practical applications of Economics. Which govern the functioning of a firm/organization under different market conditions.
- **CO-2:** To help the students to understand the fundamental concepts and principles of management; the basic roles, skills, functions of management, various organizational structures and basic knowledge of marketing.
- **CO-3:** Identify the characteristics of various methods used for the generation of financial management decisions
- **CO-4:** Develop and analyze information on investment planning and cost controls, and conduct cost/benefit analysis.
- CO-5: Quantify and include elements of uncertainty and risk into an economic analysis.
- **CO-6:** Use modern computer-based tools such a spreadsheet in performing engineering economic analysis.

Course	Expected Mapping with Programmed Outcomes												
Outcomes	(1- Weak Correlation; 2- Medium correlation; 3- Strong Correlation)												
Outcomes	PO-1	PO-2	PO-3	PO-4	PO-5	PO-6	PO-7	PO-8	PO-9	PO-10	PO-11	PO-12	
CO-1	1	2	2	2	1	2	3	2	-	-	2	2	
CO-2	1	2	2	2	1	1	2	2	-	-	3	2	
CO-3	1	1	1	2	2	1	1	1	-	-	3	2	
CO-4	1	1	-	2	2	-	1	1	-	1	2	1	
CO-5	1	-	-	1	3	-	-	1	1	1	1	1	
CO-6	1	-	-	1	3	-	1	ı	1	1	1	1	



FEB150301: Electrical Machines- II

Unit	Description in detail	Teaching Hours	Weightage
I	Poly-phase Induction Motor: Construction, Types of motor, working principle, Rotating magnetic field. Operating parameters at different load, No-load & blocked rotor test, Equivalent circuit, Phasor diagram, Circle diagram, Efficiency and slip scale with the help of circle diagram, Effect of rotor resistance on performance of motor, Double cage motor and its equivalent circuit, Introduction to machine dynamics. Starters of poly-phase induction motor including soft starter, Methods of speed control of 3- phase motor, Schematic diagram and advantages of Variable Voltage Variable Frequency drive. Electrical transients in induction machine, Magnetic levitation: Principle, advantages and application of linear induction motor. Effect of harmonics, Harmonic torques, Cogging & Crawling, Effect of unbalanced voltages on performance of motor. Performance of motor with variable voltage and frequency. Testing of induction motor as per IS, Energy efficient motors.	22	40 %
II	Single phase A. C. motors: Double field revolving theory, Starting & running performance of 1-phase induction Motor, Equivalent circuit of 1phase induction motor, Types of single-phase motors, Principle and operation of split phase, Resistance start, Capacitor start and capacitor start & run induction motor, Shaded pole induction motor, Fractional horse power motors. Induction Generator Principle of operation and application, Its load and p. f. control	6	15 %
Ш	Synchronous Machines: Construction, Types, Applications, Working principle. Equation of induced emf with and without harmonics in MMF, pitch factor and distribution factor, MMF of distributed windings, Torque equation, Machine efficiency, Armature reaction and its compensation, Short circuit ratio, Effect of change in excitation, Effect of change in torque and speed, Voltage regulation, Determination of voltage regulation by Synchronous impedance method, MMF method, ZPF method and AIEE method, Synchronization: Importance and Methods of synchronization. Operating characteristic, Load angle and Power flow equations, Capability curves, Two reaction model of Salient pole machines, Parallel operation, Load sharing between parallel connected generators, Effect of unequal voltages & unequal percentage impedance, Governor characteristics, Introduction to single phase generators, Slip test for measurement of direct axis	20	40 %



Hansaba College of Engineering & Technology





	(Gujarat Private Sta	te University Act 4 o	† 2018)
	and quadrature axis reactance for salient pole machine, Sudden		
	short circuit of Synchronous machine, Hunting of synchronous		
	machines and its prevention. Methods of starting of synchronous		
	motors, Different torques in Synchronous motor, Stability,		
	Synchronous condenser, Synchronous phase modifiers, V-curves		
	and O-curves of Synchronous motors, Auto Synchronous		
	Motor:Construction, principle of operation, equivalent excitation		
	current for various rotor connections, circle diagram.		
	Commutator motors:		
IV	Construction and working principle of Schrage motor, Universal	3	5 %
	motor and Repulsion motor.		

Reference Books:

- 10. B L Theraja, Electrical Technology Vol II, S Chand Publications
- 11. J B Gupta ,Electrical Machines, S K Kataria Publications
- 12. I J Nagrath and D P Kothari, Electric Machines, Tata McGraw Hill
- 13. Ghosh, Electrical Machine, Pearson Education

Suggested Readings:


- 8. P.S. Bhimbra, Electrical Machinery, Khanna Publishers
- 9. MG Say, Theory, Performance & Design of A.C. Machines, CBS Publishers

Online Resources:

- 14. 1. Open Source Software:
- 15. LTSpice for circuit simulation,
- **16.** KiCAD for CAD application
- 17. Web-based tools for design:
- **18.** http://www.fairchildsemi.com/support/design-tools/power-supply-webdesigner/
- 19. http://www.ti.com/lsds/ti/analog/webench/overview.page
- 20. Circuit Lab:
- 21. https://www.circuitlab.com/editor/
- **22.** Open source Math Tools:
- 23. http://maxima.sourceforge.net/
- 24. http://www.sagemath.org/
- 25. http://www.scilab.org/

Practical / Activities:

- 12. To perform no load and blocked rotor test on a three-phase induction motor to find out its performance parameters with the help of (a) Equivalent circuit (b) Circle diagram
- 13. To perform direct load test on a three-phase induction motor to find out its performance parameters at different load conditions.





- 14. To study the construction of a three-phase induction motor with the help of a cut section model.
- 15. To study about the starters of three phase induction motors.
- 16. To study about the speed control methods for three phase induction motors.
- 17. To perform no load and blocked rotor test on single phase induction motor to obtain its equivalent circuit.
- 18. To study about the induction generator.
- 19. To perform the speed control and power factor control of a Schrage motor.
- 20. To perform open circuit, short circuit and resistance measurement tests on a synchronous generator (alternator) and to find out its voltage regulation by different methods. (a) Synchronous impedance method (b) MMF method (c) ZPF method (d) AIEE method
- 21. To obtain the direct axis and quadrature axis synchronous reactance of a salient pole machine with the slip test.
- 22. To perform the synchronization of two three phase alternators (or one alternator with grid) using different methods. (a) Lamps dark method (b) Two bright one dark method (c) Synchro scope
- 23. To obtain the V-curves of a synchronous motor

COURSE OUTCOMES (ELECTRICAL MACHINES- II- FEB150301)

- **CO-1:** Understand the construction, working principle, performance and applications of Poly-phase induction motor, single phase motors, synchronous generator (Alternator), synchronous motor and commutator motors.
- **CO-2:** Carry out test and conduct performance experiments on on above machines.
- **CO-3:** To solve the numerical problems related to above machines.
- **CO-4:** Understand the Application of Poly-phase induction motor, single phase motors, synchronous generator (Alternator), synchronous motor and commutator motors.
- CO-5: Analyze and apply the concept of steady state analysis and electrical transients in polyphase machine
- **CO-6:** Assess the performance of different machines using different testing methods.

Course	Expected Mapping with Programme Outcomes												
Outcomes	(1- Weak Correlation; 2- Medium correlation; 3- Strong Correlation)												
Outcomes	PO-1	PO-2	PO-3	PO-4	PO-5	PO-6	PO-7	PO-8	PO-9	PO-10	PO-11	PO-12	
CO-1	3	3	2	1	1	-	-	2	-	-	-	1	
CO-2	3	2	2	2	2	1	-	1	1	1	1	-	
CO-3	3	2	1	3	2	1	-	1	-	1	1	-	
CO-4	3	2	1	-	3	1	-	-	1	1	1	2	
CO-5	3	2	1	1	3	1	-	-	-	1	1	-	
CO-6	3	1	1	1	3	1	-	-	1	1	1	-	





FEB150302: POWER ELECTRONICS-II

Sr No.	Subject Content	Teachi ng Hours	Weight age (%)
1	Performance parameters of Inverters; Classification of Inverters: Voltage source inverters and Current source inverters; Single phase inverters: series, parallel and bridge type (Half wave and Full wave) inverters; Forced Commutated, Line commutated and Self-Controlled Switches based Inverters; Three phase bridge inverters: 180 degree conduction, 120 degree conduction and their comparison PWM Inverters: Principle of PWM control, PWM techniques classifications, Unipolar and Bipolar PWM, Effect of Switching frequency on Harmonic Spectrum, Sinusoidal PWM, Third harmonic PWM, Selective Harmonic Elimination, Hysteresis band current control PWM, Space vector pulse width modulation technique, Comparison of PWM techniques, Voltage and frequency control of single phase and three-phase inverters, Harmonic Cancellation techniques Gating circuits for switches of inverter, Gate driver ICs having high side and low side reference output for driving switches of legs of inverters (like IR25604) Current Source Inverters: single phase and three phase ASCI and selfcontrolled switch based inverters; Comparison of Voltage and Current source Inverters.	15	38%
2	AC VOLTAGE CONTROLLERS Concept of On-Off or integral cycle control and Phase control; Various single phase full wave ac-ac controllers with R, L and RL load; Analysis for phase control and integral cycle control; Gating requirements; Sequence Control of AC regulators; 3-phase full wave converter configurations with Y and Δ connected loads and their analysis with R load; AC Voltage controller with PWM control; Basic principle of matrix converter CYCLOCONVERTERS Introduction; Basic Principle; Single to single-phase cycloconverters; Three-phase half-wave cycloconverters; Cycloconverters for three phase output; Output voltage equation; Output harmonics in cycloconverter; Comparison between cycloconverter and DC link Converter; Load Commutated cycloconverter	8	20%



Hansaba College of Engineering & Technology





	(Gujarat Private	State University	401 2018)
3	INDUCTION MOTOR DRIVES Comparison of ac & dc drive; their selection for particular application; Review of Induction Motor fundamentals: Equivalent circuit, Characteristics, Basic Equations and speed control methods; motoring and braking (3 Hrs) Soft starting: Stator voltage control with AC voltage controller; Sixstep VSI inverter based drives; PWM-VSI drives; Braking and multiquadrant operation of VSI drives; Cycloconverter based induction motor drive; Variable frequency control from a current source; Slip power control using Rotor resistance along-with chopper; Closed loop control schemes; Effect of non-sinusoidal wave form on AC machine performance; (6 Hrs)	9	18
4	SYNCHRONOUS Motor Drives Three phase synchronous motors; variable speed drives; variable frequency control; self-controlled synchronous motor drive employing load commutated thyristor inverter, self-controlled synchronous motor drive employing a cycloconverter.	3	8%

Reference Books:

- 1. M D Singh and K B Khanchandani, "Power electronics", TMH, New Delhi, 2nd ed., 2007.
- 2. Muhammad H. Rashid, "Power Electronics Circuits, Devices and Applications", Prentice Hall of India, 3rd ed., 2003.
- 3. Vedam Subramanyam, "Power Electronics Devices, Converters and Applications", New Age International Publishers Pvt. Ltd., Bangalore, 2nd ed. 2006.
- 4. P.S. Bimbhra, "Power Electronics", Khanna Publishers, New Delhi, 2012...
- 5. Ned Mohan, Undeland and Robbins, "Power Electronics Converters, Applications and Design", John Willey & sons, Inc., 3rd ed., 2003.
- 6. V.R.Moorthi, "Power Electronics", Oxford University press, 2005.


Suggested Readings:

- 1. IEEE research paper on Electrical Power Convertor
- 2. LTSpice for circuit simulation,
- 3. KiCAD for CAD application

Online Resources:

- 1. http://www.electrical-engineering-portal.com/
- 2. http://nptel.iitm.ac.in/courses.php

Practical / Activities:







- 1. SCR based 1-phase ac voltage controller
- 2. SCR based 3-phase ac voltage controllers for (i) star connected load with neutral (ii) SCR based 3-phase ac voltage controller (star connected load without neutral)
- SCR based 1-phase cycloconverter working on the principle of integral half cycle control.
- 4. SCR based 3-phase to 1- phase cycloconverter
- 5. Performance of 1-phase bridge inverter with R and R-L load
- 6. Harmonic spectrum of output voltage for unipolar and bipolar PWM controlled half-bridge and full bridge converter.
- 7. Performance of 3-phase bridge inverter operating with 120° and 180° conduction mode.
- 8. Simulation of SVPWM and its effectiveness over SPWM
- 9. Performance of V/F controlled induction motor drive
- 10. Closed loop speed control of Induction Motor using stator voltage control
- 11. Simulation of 1-phase bridge type cycloconverter in MATLAB Coding for selective harmonic elimination technique

- **CO-1:** Relate basic semiconductor physics to properties of power devices, and combine circuit mathematics and characteristics of linear and non-linear devices.
- **CO-2:** Describe basic operation and compare performance of various power semiconductor devices, passive components and switching circuits
- **CO-3:** Design and Analyze power converter circuits and learn to select suitable power electronic devices by assessing the requirements of application fields.
- **CO-4:** Formulate and analyze a power electronic design at the system level and assess the performance
- **CO-5:** Identify the critical areas in application levels and derive typical alternative solutions, select suitable power converters to control Electrical Motors and other industry grade apparatus.
- **CO-6:** Recognize the role power electronics play in the improvement of energy usage efficiency and the applications of power electronics in emerging areas.





Course Outcomes	Expected Mapping with Programmed Outcomes (1- Weak Correlation; 2- Medium correlation; 3- Strong Correlation)												
	PO-1	PO-2	PO-3	PO-4	PO-5	PO-6	PO-7	PO-8	PO-9	PO-10	PO-11	PO-12	
CO-1	3	2	2	1	-	-	-	-	-	-	-	-	
CO-2	3	2	2	2	-	-	-	-	-	-	-	-	
CO-3	3	3	2	1	1	-	-	1	-	-	-	1	
CO-4	3	3	1	2	1	-	-	1	-	1	-	1	
CO-5	3	3	2	2	-	1	1	-	1	-	1	1	
CO-6	3	1	2	1	-	2	2	-	1	-	1	2	





FEB150303: Microprocessors

Unit	Description in detail	Teaching Hours	Weightage
I	Introduction to Microprocessor, Components of a Microprocessor: Registers, ALU and control & timing, System bus (data, address and control bus), Microprocessor systems with bus organization, Microprocessor Architecture and Operations, Memory, I/O devices, Memory and I/O operations	10	25 %
II	8085 Microprocessor Architecture, Address, Data and Control Buses, 8085 Pin Functions, Demultiplexing of Buses, Generation Of Control Signals, Instruction Cycle, Machine Cycles, T-States, Memory Interfacing	8	20 %
III	Assembly Language Programming Basics, Classification of Instructions, Addressing Modes, 8085 Instruction Set, Instruction and Data Formats, Writing, Assembling & Executing A Program, Debugging The Programs	8	20 %
IV	Writing 8085 assembly language programs with decision, making and looping using data transfer, arithmetic, logical and branch instructions	8	20 %
V	Stack & Subroutines, Developing Counters and Time Delay Routines, Code Conversion, BCD Arithmetic and 16-Bit Data operations		15 %

Reference Books:

- 1. Microprocessor Architecture, Programming, and Applications with the 8085, Ramesh S. Gaonkar Pub: Penram International.
- 2. Microprocessors and Interfacing, N. Senthil Kumar, M. Saravanan, S. Jeevanathan, S. K. Shah, Oxford
- 3. Advanced Microprocessors, Daniel Tabak, McGrawHill
- 4. Microprocessor & Interfacing Douglas Hall, TMH
- 5. 8086 Programming and Advance Processor Architecture, Savaliya M. T., WileyIndia
- 6. The 8088 and 8086 Microprocessors, Triebel & Singh, Pearson Education

Suggested Readings:

- 1. 8086 Programming and Advance Processor Architecture, Savaliya M. T., WileyIndia
- 2. The 8088 and 8086 Microprocessors, Triebel & Singh, Pearson Education





Online Resources:

- 1. Open-source simulator for 8085 processor
- 2. www.nptel.ac.in
- 3. www.intel.com
- 4. www.cpu-world.com

Practical / Activities:

Practical list should be prepared based on the content of the subject and following guidelines should be useful.

- 1. 8085 assembly language programmers covering all the instructions.
- 2. Interfacing practical's using I/O instructions
- 3. Following list gives some programming examples. Teacher can prepare their own list in same manner keeping above guidelines and syllabus in mind.
- 4. Write an 8085-assembly language program for exchanging two 8-bit numbers stored in memory locations 2050h and 2051h.
- 5. Write an 8085-assembly language program to add two 8-bit numbers stored in memory locations 2050h and 2051h. Store result in location 2052h.
- 6. Write an 8085-assembly language program to add two 16-bit numbers stored in memory.
- 7. Write an 8085-assembly language program to add two decimal numbers using DAA instruction.
- 8. Write an 8085-assembly language program to find the minimum from two 8-bit numbers.
- 9. Write an 8085-assembly language program to get the minimum from block of N 8-bit numbers.
- 10. Write an 8085-assembly language program to add block of 8-bit numbers.
- 11. Write an 8085-assembly language program to find the number of 1's binary representation of given 8-bit number.
- 12. Write an 8085-assembly language program to count the length of string ended with 0dh starting from location 2050h.
- 13. Write an 8085-assembly language program to covert given hex digit to its equivalent ASCII number.
- 14. Write an 8085-assembly language program to compute even parity and insert it as MSB in 8-bit number.
- 15. Write a subroutine to exchange two 8-bit numbers. Use it to reverse an array of 8-bit numbers.

COURSE OUTCOMES (MICROPROCESSORS- FEB150303)

After completion of the course, the students will be able to:

CO-1: List and specify the various features of microprocessor, memory and I/O devices including concepts of system bus.





- **CO-2:** Identify the various elements of 8085 microprocessor architecture, its bus organization including control signals.
- **CO-3:** Describe the 8085 processor addressing modes, instruction classification and function of each instruction and write the assembly language programs using 8085 instructions.
- CO-4: Explain the concepts of memory and I/O interfacing with 8085 processor with Programmable devices.
- **CO-5:** List and describe the features of advance microprocessors.
- **CO-6:** Understand the real time application of microprocessors

Course		Expected Mapping with Programme Outcomes (1- Weak Correlation; 2- Medium correlation; 3- Strong Correlation)												
Outcomes	PO-1	PO-2	PO-3	PO-4	PO-5	PO-6	PO-7	PO-8	PO-9	PO-10	PO-11	PO-12		
CO-1	3	2	3	2	3	1	2	-	-	-	-	-		
CO-2	2	1	2	1	2	-	1	-	-	-	-	-		
CO-3	2	1	2	1	2	1	1	-	-	-	-	-		
CO-4	1	-	2	1	2	-	-	-	-	-	-	-		
CO-5	1	-	2	1	1	-	-	-	-	-	-	-		
CO-6	1	1	3	-	1	-	-	-	-	-	-	-		





FEB150304: ELEMENTS OF ELECTRICAL DESIGN

Sr. No.	Торіс	Teaching Hrs.	Weightage
	GENERAL DESIGN ASPECTS:		
1	Basic principles of magnetic circuits – use of B-H curves in magnetic circuit; Calculations of MMF for air gap and teeth; Real and apparent flux density; Field Form; Air gap flux distribution factor (field form factor); Magnetising current calculation; Leakage Reactance calculation for various types of slots, Iron loss calculation concepts; Insulating Materials & Classifications.	06	20%
	DESIGN OF STARTERS AND FIELD REGULATORS: Introduction and review of A.C. and D.C. starters; Schematic diagrams of control circuit and power circuit for starters with		
	contactors and timers. Design of starters and Field regulators.		
2.	DESIGN OF SMALL TRANSFORMERS AND CHOKE	06	20%
	COILS: Design of Small single-phase transformers; Design of variable air gap single phase and three phase choke coil; Design of ballast		
	ARMATURE WINDINGS:		
3	DC WINDINGS: Simplex & Duplex windings; Lap & Wave windings; Applications; Basic terms related to armature windings; Dummy Coils; Equalizer connections; Split coils.		
	AC WINDINGS :	08	20%
	Introduction; No. of phases; Phase spread; Concentric winding, Hemitropic winding; Whole coil winding; Mush winding; Double layer windings; Integral slot lap and wave winding; Fractional slot lap and wave windings; Performance analysis of various windings		
4	ESTIMATION AND COSTING FOR RESIDENTIAL AND COMMERCIAL WIRING: Preparation of schematic diagrams and estimation of cost of		
	wiring for Tenaments, Row houses, Bungalows, Flats, Multi - Storied Buildings,		
	Commercial Complexes like Offices, Hospitals, Hotels and Theatres.	11	40 %
	DESIGN CONSIDERATION OF ELECTRICAL		
	INSTALLATION:		
	Types of load, Electrical Supply Systems, Wiring systems, Load Assessment, Permissible voltage drops & Conductor		



Faculty of Engineeering







	(Oujurat i livate ot	ate offiver sity Act 4 of	2010)
size calculations, Design of Control panel.	Estimation and		
costing for service connections.			

Reference Books:

- 1. A course in electrical machine Design A. K. Sawhney
- 2. Electrical Machine Design R. K. Agrawal
- 3. Design of Electrical Machine V. N. Mittle
- 4. Elements of Electrical Design J G Jamnani

Suggested Readings:

- A. Web-based tools for design:
 - 1. www.vlab.co.in

Online Resources:


- 1. http://www.electrical-engineering-portal.com/
- 2. http://nptel.iitm.ac.in/courses.php

Practical / Activities:

- 4. During the laboratory hours, the design problems based on the syllabus should be assigned to the students..
- 5. After carrying out the detailed design, drawing sketches and winding diagrams should be prepared by the students.
- 6. Minimum five drawing sheets must be prepared and evaluated at the end of the term.

Course Outcome:

- **CO-1:** Explain the basic concepts related to design of electrical equipment.
- **CO-2:** Understand the analysis of starters, field regulators, small transformers and choke coils.
- **CO-3:** Design the starters, field regulators, small transformers and choke coils.
- **CO-4:** Understand design expect of electrical installation
- **CO-5:** Draw and explain the winding diagrams for AC and DC machines.
- **CO-6:** Understand the estimate the cost of wirings.





Солисо				Exped	Expected Mapping with Programmed Outcomes								
Course	(1- Weak Correlation; 2- Medium correlation; 3- Strong Correlation)												
Outcomes	PO-1	PO-2	PO-3	PO-4	PO-5	PO-6	PO-7	PO-8	PO-9	PO-10	PO-11	PO-12	
CO-1	2	1	2	2	1	-	-	3	-	-	-	-	
CO-2	2	1	1	1	2	-	-	2	-	-	-	-	
CO-3	2	2	1	2	2	-	1	2	-	-	-	-	
CO-4	2	2	1	1	2	-	1	1	-	-	-	1	
CO-5	2	2	-	2	2	1	2	1	-	-	-	1	
CO-6	2	2	-	-	-	1	1	-	-	-	-	1	





FEB150305: Electrical Power System-I

Unit	Description in detail	Credit	Weightage
I	Supply Systems: Electric supply system, Typical AC power supply scheme, Comparison of DC and AC transmission, Advantages of high transmission voltage, Various systems of power transmission, Comparison of conductor material in the overhead system, Comparison of conductor material in the underground system, Comparison of various systems of transmission, Elements of a transmission line, Economics of power transmission, Economical choice of conductor size, Economical choice of transmission voltage, Requirement of satisfactory electric supply. Mechanical Design of Transmission Lines: Main components of overhead lines, Conductor materials, Line supports, Insulators, Types of insulators, Potential distribution over suspension insulators, String efficiency, Methods of improving string efficiency, Sag in overhead lines, and sag calculations.	12	30%
II	Inductance and Resistance of Transmission Line: Introduction, Definition of inductance, Flux linkages of an isolated current carrying conductor, Inductance of a single phase two wire line, Conductor types, Flux linkages of one conductor in the group, Inductance of composite conductor lines, Inductance of three phase lines, Double circuit three phase lines, Bundled conductors, Resistance, Skin effect and proximity effect, Magnetic field induction. Capacitance of Transmission Lines: Introduction, Electric field of a long straight conductor, Potential difference between two conductors of a group of parallel conductors, Capacitance of a two-wire line, Capacitance of 3-phase line with equilateral spacing, Capacitance of a 3-phase line with unsymmetrical spacing, Effect of earth on transmission line capacitance, Method of GMD, Bundled conductors, Electrostatic induction.	14	35%
III	DC and AC Distribution: Distribution system, Classification of the distribution system, AC distribution, DC distribution, Connection scheme of the distribution system, Types of DC distributors, DC distribution calculations, DC distributor fed at one end, Uniformly loaded distributor fed at one end, Distributor with both concentrated and uniform loading, Ring distributor, Ring main distributors with interconnector, AC distribution calculations, Methods of solving AC distribution problems, 3-phase unbalanced loads, 4-wire star-connected unbalanced load, Ground detectors.	6	15%
IV	Representation of Power System Components: Introduction, Single phase representation of balanced 3-phase networks, The	9	10%



Hansaba College of Engineering & Technology





one-line diagram, and impedance or reactance diagram, Per unit system, Advantages of per unit system, Per unit representation of a transformer, Per unit impedance diagram of a power system, Complex power, The steady-state model of synchronous machine, Power factor and power control, Salient pole synchronous generator, Loading capability diagram, Power transformer, Transmission of electric power, System protection, Representation of load.

Underground Cables: Underground cables, Construction of cables, Classifications of cables, Cables for 3-phase service, Insulation resistance of a single core cable, Capacitance of a single core cable, Dielectric stresses in a single core cable, Most economical conductor size in a cable, Grading of cables, Capacitance grading and inter sheath grading, Capacitance of 3-core cable and measurement of capacitance.

Reference Books:

- 1. Modern Power System Analysis by **D. P. Kothari** and **I. J. Nagrath**: Fourth Edition: McGraw Hill [3,4,6]
- 2. Principles of Power System by **V.K. Mehta** and **Rohit Mehta**: Reprint 2014: S. Chand [1,2,5,7]
- 3. Power System Analysis: **John J. Grainger** and **W. D. Stevenson** Jr. Tata McGraw-Hill International
- 4. Power System Analysis: C. L. Wadhwa, 5th Edition, New Age International Publishers

Suggested Readings:

- 10. Electrical India *magazine*: https://www.electricalindia.in/
- 11. Video Lectures by Ankit Goyal (GATE AIR1):
 - https://www.youtube.com/watch?v=zeSEFsR-jZA&list=PLs5 Rtf2P2r5tl TgUqApSbUX720qkBTL
 - https://www.youtube.com/watch?v=XqPKifid5wc&list=PLs5_Rtf2P2r6Mlz9 ObmcKx-SfNbIFfyVh
 - https://www.youtube.com/watch?v=-
 QBLU4Qw2dU&list=PLs5
 Rtf2P2r6OYRAop3T2lf5uOdWjl6EG

Online Resources:

5. https://en.wikipedia.org/wiki/Electric_power_system





6. https://www.journals.elsevier.com/international-journal-of-electrical-power-and-energy-systems

Course Outcome (Theory):

After learning the course, the students should be able to:

- 1. Compare various means of electricity generation and evaluate load curves, tariff structures, and improvement of power factor and load power factor.
- 2. Carry out the mechanical design of the overhead line.
- 3. Compute resistance, inductance, and capacitance of overhead lines and underground cables.
- 4. Acquire knowledge about electrical supply systems, substation equipment & layout, and methods of neutral grounding.

Practical / Activities:

- 12. Understand the basics of the power system.
- 13. Model & representation of system components used in power system.
- 14. Understand the use of cables in the distribution network.
- 15. Understand the concept of mechanical designing transmission line parameters.
- 16. To study the electrical supply system of India.
- 17. To make a case study about the distribution system of India.

Extra Activities:

- 1. Survey of generation scenario and power plants of Gujarat.
- 2. Survey different types of power plants in India to observe the power and energy supplied by them daily, their rates of energy, daily schedule, etc.

COURSE OUTCOMES (ELECTRICAL POWER SYSTEM – I FEB150305)

- **CO-1:** Ability to design and analyse the real time electrical transmission system with respect to various electrical parameters considering environmental and economic obligations
- **CO-2:** Develop the ability to implement the appropriate safety equipments for design of electrical power system with enhancing the efficiency of the transmission and distribution system with environment friendly technology.
- **CO-3:** Ability to implement the knowledge of basic mathematical ,physical and electrical principles to formulate significant electrical hazards.





- **CO-4:** Judge the suitability of installing overhead and underground power transmission strategies considering electrical, mechanical, environmental, performance, safety and economic constraints.
- **CO-5:** Chose the appropriate type of power generating station following norms and guidelines related to cost, environment, societal and ethical issues. Also review the different tariff systems available and determine the one most appropriate for a given scenario to optimize the revenue earned.
- **CO-6:** Recognize the need to continuously follow the advancements in technology and incorporating them in the present system to improve efficiency

		Expected Mapping with Programme Outcomes										
Course		(1- Weak Correlation; 2- Medium correlation; 3- Strong Correlation)										
Outcomes	PO-	PO-										PO-
	1	2	3	4	5	6	7	8	9	10	11	12
CO-1	3	-	3	3	-	3	3	-	3	3	2	2
CO-2	3	1	-	1	-	3	-	3	3	2	2	2
CO-3	3	1	-	2	-	-	3	-	3	1	-	2
CO-4	3	1	-	-	-	3	3	-	3	1	2	1
CO-5	3	-	-	-	-	3	3	3	3	-	1	1
CO-6	3	-	3	-	-		3	3	-	-	-	3





FEB160301: ELECTRICAL POWER SYSTEM - II

Unit	Description in detail	Teaching Hours	Weightage
I	Current and Voltage Relations on a Transmission Line: Representation of line, The short transmission line, The medium- length line, The long transmission line: Solution of the differential equations, The long transmission line: Interpretation of the equations, The long transmission line: Hyperbolic form of the differential equations, The equivalent circuit of a long line, Power flow through a transmission line (Circle diagrams), and Reactive compensation of transmission lines.	08	15 %
II	Symmetrical Three-Phase Faults: Transients in RL Series circuits, Short-Circuit currents and the reactances of Synchronous machines, Internal voltages of loaded machines under transient conditions, The bus Impedance matrix in fault calculations, A bus impedance matrix Equivalent network, The selection of circuit breakers. Symmetrical Components: Synthesis of Unsymmetrical phasors from their symmetrical components, The symmetrical components of unsymmetrical phasors, Phase shift of symmetrical components in Star Delta Transformer Banks [2], Power in terms of symmetrical components, Sequence circuits of Y and Δ impedances, Sequence circuits of the synchronous machine, Sequence circuits of a Y- Δ transformer, Unsymmetrical series impedances, Sequence networks	16	35 %
III	Unsymmetrical Faults: Single line to ground fault on an unloaded generator, Line to Line fault on an unloaded generator, Double Line to Ground fault on an unloaded generator, Unsymmetrical faults on power systems, Single line to Ground fault on a power system, Line to Line fault on a power system, Double Line to Ground fault on a power system, Interpretation of the interconnected sequence networks, Analysis of unsymmetrical faults using the bus impedance matrix, Faults through impedance, Computer calculations of fault currents	8	20 %
IV	Transients in Power Systems: Transients in Simple Circuits, 3-phase Sudden Short Circuit of an Alternator, The Restriking Voltage after Removal of Short Circuit, Travelling Waves on Transmission Lines, Attenuation of Travelling Waves, Capacitance Switching, Overvoltage due to Arcing Ground. Corona:	12	30 %



Hansaba College of Engineering & Technology





Critical Disruptive Voltage, Corona Loss, Line Design based on	te oniversity Act 4 o	
Corona, Disadvantages of Corona, Radio Interference, Inductive		
interference between Power and Communicationlines.		

Reference Books:

- 1. Power System Analysis: John J. Grainger, William D. Stevenson Jr., Tata McGraw Hill [1, 2, 3]
- 2. Elements of Power Systems Analysis: W. D. Stevenson Jr., 4th Edition, McGraw Hill International. [4]
- 3. Electrical Power systems: C. L. Wadhwa, 5th Edition, New Age International Publishers. [5, 6]
- 4. Modern Power system Analysis by I J Nagrath, D P Kothari, 4th Edition Tata McGraw Hill.
- 5. Power System Analysis by Hadi Saadat, Tata McGraw Hill.

Suggested Readings:

- 1. IEEE research paper on power system
- 2. Power Failure case studies
- 3. MATLAB, C/C++, SciLabsoftware application

Online Resources:

- 1. www.nptel.com/powersystem
- 2. http://nptel.iitm.ac.in/coursecontents_elec.php

Practical / Activities:

- 1. To obtain voltage regulation and efficiency of a short transmission line for different specified set of receiving end quantities (different load at leading, unity and lagging power factor).
- 2. To write computer program for voltage regulation and efficiency of short transmission line for different specified set of receiving end quantities (different load at leading, unity and lagging power factor).





- 3. To obtain voltage regulation and efficiency of a medium transmission line for different specified set of receiving end quantities (different load at leading, unity and lagging power factor).
- 4. To write computer program to calculate voltage regulation and efficiency of a Medium transmission line (using p model& T model) for different specified set of receiving end quantities (different load at leading, unity and lagging power factor).
- 5. To write computer program to calculate voltage regulation and efficiency of a Long transmission line using equivalent p model for different specified set of receiving end quantities (different load at leading, unity and lagging power factor).
- 6. To plot sending end power circle diagram and receiving end power circle diagram of a transmission line on a graph paper with some suitable scale.
- 7. Dynamic simulation of three phase fault on terminal of unloaded synchronous generator. The simulation should show the waveforms of all three line current for fault at different instant on voltage wave of phase A.
- 8. To analyze L-G fault of a small system (containing generator, transformer and lines) using interconnection of sequence networks.
- 9. To analyze L- L-G and L- L fault of a small system (containing generators, transformers and lines) using interconnection of sequence network
- 10. Calculation of symmetrical components for three to four different set of unbalanced three phase phasors.
- 11. Calculation of fault current for a three phase fault in a small power system.

After completion of the course, the students will be able to:

CO-1: Analyse the performance of Short and Medium transmission line.

CO-2: Describe the symmetrical components and its applications

CO-3: Analyse Symmetrical and Unsymmetrical faults in power systems

CO-4: Describe transients in power systems.

CO-5: Describe corona effect.

CO-6: Evaluate the impact of disturbances on stability of power system.

Course				Expe	cted Maj	pping wi	th Progr	ammed	Outcom	es				
Outcomes		(1- Weak Correlation; 2- Medium correlation; 3- Strong Correlation)												
Outcomes	PO-1	PO-2	PO-3	PO-4	PO-5	PO-6	PO-7	PO-8	PO-9	PO-10	PO-11	PO-12		
CO-1	3	3	2	-	3	3	2	-	2	-	1	1		
CO-2	3	3	1	1	2	-	-	1	-	1	-	-		
CO-3	3	2	2	2	2	1	-	-	1	-	2	-		
CO-4	3	3	2	1	2	-	1	3	-	-	-	-		
CO-5	3	3	3	-	3	1	-	-	1	-	-	-		
CO-6	3	3	2	-	3	1	2	-	-	-	3	-		







FEB160302: ELECTRICAL MEASUREMENTS

Sr No.	Subject Content	Teaching Hours	Weightage (%)
1	Philosophy Of Measurement- Methods of Measurement, Measurement System, Classification of instrument system, Characteristics of instruments & measurement system, Errors in measurement & its analysis, Standards.	2	10
2	Analog Measurement of Electrical Quantities Electro dynamic, Thermocouple, Electrostatic & Rectifier type Ammeters & Voltmeters, Electro dynamic Wattmeter, Three Phase Wattmeter, Power in three phase system, errors & remedies in wattmeter and energymeter. Instrument Transformer and their applications in the extension of instrument range, Introduction to measurement of speed, frequency and power factor.	10	20
3	Measurement of Parameters Different methods of measuring low, medium and high resistances, measurement of inductance & capacitance with the help of AC Bridges, Q Meter. Digital Measurement of Electrical Quantities Concept of digital measurement, block diagram Study of digital voltmeter, frequency meter Power Analyzer and Harmonics Analyzer; Electronic Multimeter.	16	30
4	Transducers: Definition different types of transducers – criteria for selection – general characteristics—dynamic characteristics – transducers for measurement of displacement (RVDT &LVDT), speed, angular rotation, altitude, force, torque, humidity and moisture, pressure, strain and temperature (Thermocouple and RTD method), Hall Effect transducer and applications Instrumentation amplifiers – differential amplifiers –Data transmission and telemetry – methods of data transmission, General telemetry systems – Digital methods of frequency, phase, time and period measurements. Display methods, recorders: Display methods and devices – different types of recorders – galvanometric recorders – pen driving system— magnetic recorders – digital recorders, digital storage oscilloscope (Block Diagram, theory and applications only)	17	40







Reference Books:

- 8. A.K.Sawhney, A course in Elect. & Electronic Measurement and Instrumentation, Dhapat Rai & Co.
- Golding &Widis, Electrical Measurement and Measurement instrument, Wheelar Books
- 10. H.S. Kalsi, Electronic Instruments, Tata Mc-Graw hill.
- 11. Carr, Elements of Electronic Instrumentation and Measurement, Pearson Education.
- 12. D. Patranabis, Sensors & Transducers, PHI.
- 13. A.J. Bouwens, Digital Instrumentation, Tata Mc-Graw hill.
- 14. A.D. Heltric& W.C. Copper, Modern Electronic instrumentation & Measuring instruments, Wheeler Publication.

Suggested Readings:

- 4. IEEE research paper on Electrical Instruments
- 5. LTSpice for circuit simulation,
- 6. KiCAD for CAD application

Online Resources:

- A. Open source Math Tools:
 - 1. http://maxima.sourceforge.net/
 - 2. http://www.sagemath.org/
 - 3. http://www.scilab.org/
 - 4. http://www.gnu.org/software/octave/
- B. Learning website
 - 3. http://www.electrical-engineering-portal.com/
 - 4. http://nptel.iitm.ac.in/courses.php

Practical / Activities:

- 14. Measurement of resistance using Wheastone's Bridge and Kelvin Double bridge.
- 15. Extension of range of wattmeter using CT & PT
- 16. Measurement of displacement using LVDT
- 17. Measurement of current/voltage using Hall effect transducer.
- 18. Thermocouple based ON OFF controller





- 19. Measurement of physical quantities strain, torque and angle
- 20. Measurement of temperature by RTD method
- 21. Measurement of low resistance by Kelvins double bridge
- 22. Measurement of voltage, current and resistance using dc potentiometer
- 23. Measurement of inductance by Maxwells bridge, Hays bridge, Andersons bridge
- 24. Measurement of capacitance by Owens bridge, De Sauty bridge, Schering bridge
- 25. Measurement of flow rate by anemometer

- **CO-1:** Understand the working principal and construction of the measuring instruments and recorders.
- **CO-2:** Measure various electrical and physical quantities and parameters using meters and transducers
- **CO-3:** Calibrate the measuring devices such as meters and transducers
- **CO-4:** Develop the knowledge of theoretical and mathematical principles of electricalmeasuring instruments.
- **CO-5:** Assess fault conditions in electrical installations and identify necessary remedialmeasures.
- **CO-6:** Design new sensing and measuring schemes for various electrical and electronicapplications.

Course				Expe	cted Maj	pping wi	th Progr	ammed	Outcom	es			
Outcomes		(1- Weak Correlation; 2- Medium correlation; 3- Strong Correlation)											
Outcomes	PO-1	PO-2	PO-3	PO-4	PO-5	PO-6	PO-7	PO-8	PO-9	PO-10	PO-11	PO-12	
CO-1	3	3	3	-	2	3	2	-	2	-	-	1	
CO-2	3	2	3	2	2	-	-	-	-	-	-	-	
CO-3	3	3	2	1	3	2	-	-	-	-	-	-	
CO-4	3	3	2	1	2	-	2	2	-	-	-	-	
CO-5	3	2	3	-	3	1	-	-	1	1	-	-	
CO-6	3	2	2	-	2	1	1	-	-	-	3	-	





FEB160303: ELECTRICAL DRIVES

Sr No.	Subject Content	Teaching Hours	Weightage (%)
1	 Introduction: History Of Dc Drive -Electronic Control -Solid State Control State Of Art Of Dc Drive Block Diagram Of Drive - Part Of Electrical Drive Dynamics of Electrical Drives Types of Load-Quadratal diagram of speed -torque characteristics - Types and Characteristics of load torque - Dynamics of motor- load combination - steady state & transient stability of an electrical drive - Determination of moment of inertia. 	7	17
2	Converters and control a. Phase controlled converters b. Four quadrant operation c. Choppers d. AC to DC converters e. Inverters and PWM Techniques. Adaptive control techniques for Electric Drives a. Self-tuning control b. Model Referencing Adaptive Control (MRAC) c. Sliding Mode Control	14	30
3	DC motor drives a. Speed-torque characteristics DC shunt, PMDC and series motors b. Dynamic model c. Speed and position control methods AC motor drives a. d-q model of induction motor b. constant flux speed control structure c. vector control model d. vector control structure e. Synchronous motor and BLDC machine drive-Introduction	16	40
4	Applications of Electric Drives a. Introduction to Solar and battery powered Drives b. Introduction to traction Drives c. Servo motor drive requirement – control and implementation	4	13

Reference Books:

1. Bimal K. Bose, Modern Power Electronics and AC Drives, Pearson Education





- 2. Vedam Subrahmanyam, Electric Drives, TMH (I)
- 3. G..K. Dubey, Fundamentals of Electrical Drives, Narosa Publishing House
- 4. Ned Mohan, Undeland and Robbins, Power Electronics Converters, Applications and Design, John Willey & sons
- 5. R.Krishnan, Electric Motor Drives–Modeling, Analysis and Control, PHI
- 6. Theodore Wildi, Electrical Machines, Drives and Power Systems, Pearson.

Suggested Readings:

- 1. IEEE research paper on Electrical Drives
- 2. MatLab for Electrical Machine simulation,

Online Resources:

- 1. http://electrical-engineering-portal.com/download-center/books-and-guides/siemens-basics-ofenergy/basics-of-dc-drives
- 2. https://www.joliettech.com/products/dc-variable-speed-drives/dc-drive-fundamentals/
- 3. http://www.eetimes.com/
- 4. http://www.ohioelectricmotors.com/a-guide-to-electric-drives-and-dc-motor-control-688
- 5. http://www.slideshare.net/psksiva13/63814075-electricaldrivesandcontrollecturenotes
- 6. http://metalab.uniten.edu.my

Practical / Activities:

- 1. To study the fundamental and block diagram of Electric drive.
- 2. To study different methods of speed control of D.C. Motor.
- 3. To study and simulate 1- F Semi Control of D.C. separately excited Motor.
- 4. To study and simulate 1- F Fully Controlled converter of separately excited Motor.
- 5. To study the control techniques used in D.C. chopper.
- 6. To study control of D.C. motor for (a) Current limit control (b) Closed loop torque control(c) Closed loop speed control.
- 7. To study chopper control of D.C. Motor for motoring and generating control.
- 8. To study D.C. Motor drive using PLL.
- 9. To study and simulate AC voltage controller based speed control of AC motor.
- 10. To study and simulate Inverter based speed control of Induction/Synchronous motor.
- 11. To study and simulate Cycloconverter based speed control of synchronous motor.
- 12. To study and simulate AC voltage controller based speed control of AC motor.
- 13. To study solar and battery powered drives.

To study traction drives







- **CO-1:** Understand the basics of electric drives and fundamentals of drive dynamics.
- CO-2: Learn and analyze DC drive.
- CO-3: Learn and analyze different steady state speed control methods for Induction motors,
- **CO-4:** Get introduced to modern synchronous motors and drives.
- **CO-5:** Identify the critical areas in application levels, and derive typical solutions.
- **CO-6:** Design and justify new control and power conversion schemes for implementing alternative solutions considering the critical and contemporary issues.

Course	Expected Mapping with Programmed Outcomes (1- Weak Correlation; 2- Medium correlation; 3- Strong Correlation)											
Outcomes	PO-1	PO-2	PO-3	PO-4	PO-5	PO-6	PO-7	PO-8	PO-9	PO-10	PO-11	PO-12
CO-1	3	3	2	2	3	3	2	-	2	-	-	1
CO-2	3	3	1	1	2	-	-	-	-	-	-	-
CO-3	3	2	2	2	2	2	-	-	2	-	-	-
CO-4	3	2	2	1	2	-	2	-	-	-	-	-
CO-5	3	3	1	2	2	2	-	-	1	1	-	-
CO-6	3	2	1	2	3	2	2	-	-	-	3	-



FEB160304: HIGH VOLATGE ENGINEERING

Sr No	Subject Content	Teaching Hours	Weightage (%)
1.	Breakdown of Gaseous, Liquid & Solid Dielectrics: - Introduction to insulation materials, Breakdown in gas and gas mixtures, Breakdown in uniform and non-uniform fields, Paschen's law, Townsends criterion, Streamer mechanism, Corona discharge, Breakdown in electro negative gases, Breakdown in liquid dielectrics, Suspended particle mechanism, Breakdown in solid dielectrics-intrinsic, Thermal breakdown, tracking breakdown of solid dielectrics in practice,	09	25%
2.	DC High Voltages Generation: Half wave and full wave circuits, Ripple voltages in HW and FW rectifiers, Voltage doubler circuits, Simple voltage doubler, Cascade voltage doubler, Voltage multiplier circuits, Crockroft Walton voltage multiplier circuits, Ripple and regulation, Electrostatic machines, Principles, Van de Graff generator. AC High Voltages Generation: Cascade transformers, Resonant transformers, Parallel and series resonant test systems, Generation of high frequency high voltages, Tesla coil.	13	30%
4.	Impulse Voltages Generation: Standard impulse wave shape, Basic circuits for producing impulse waves, Analysis of commercial impulse generator circuits, Wave shape control, Multi-stage impulse generators, Marx circuit, Modified Marx impulse generator circuit, Components of multi stage impulse generator, Generation of switching surges, Generation of impulse current, Definition of impulse current waveform, Circuit for producing impulse current waves.	09	20%
5.	Measurement of high voltages: High direct voltage measurement, peak voltage measurements by spark gaps, sphere gaps, reference measuring systems, uniform field gaps, rod gaps, factors affecting sphere gap measurements, examples - electrostatic voltmeters - ammeter in series with high ohmic resistors and high ohmic resistor voltage dividers - generating voltmeters and field sensors - the measurement of peak voltages, the Chubb–Fortescue method, high-voltage capacitors for measuring circuits - voltage dividing systems and impulse voltage measurements, digital recorders, errors inherent in digital recorders. High Voltage Testing: Testing of insulators and bushings, testing of isolators and circuit breakers Testing of cables, testing of transformers - testing of surge diverters - radio interference measurements - design, planning and layout of high voltage laboratory	14	25%

Reference Books:







- 1. L. L. Alston, "High voltage Technology", BS Publications, 2007.
- 2. M. S. Naidu, V. Kamaraju, "High voltage engineering", TMH, 2nd edition, 2001.
- 3. Kuffel, E., Zaengl W.S., Kuffel J., "High Voltage Engineering: Fundamentals" Butterworth- Heinmann (A division of Reed Educational & Profession Publishing Limited), 2nd Edition, 2000.
- **4.** Naidu M. S. and Kamaraju V., "High Voltage Engineering", fourth Edition, Tata McGraw- Hill Publishing Company Limited, New Delhi, 2009.
- **5.** Rakosh Das Begamudre, "High Voltage Engineering, Problems and Solutions", New Age International Publishers, New Delhi, 2010.
- **6.** Wadhwa C.L., "High Voltage Engineering", third edition, New Age publishers, New Delhi, 2010.
- 7. Hugh M. Ryan, "High Voltage Engineering and Testing", 2nd edition, The Institution of Electrical Engineers, London, United Kingdom, 2001.

Suggested Readings:


- 1. IEEE research paper on High Voltage Engineering
- 2. Virtual Lab,

Online Resources:

- 1. Finite Element Method Magnetics FEMM
- 2. LTSpice for circuit simulation,
- 3. KiCAD for CAD application

Practical / Activities:

- 1. Study Of Impulse Voltage Generator
- 2. Parametric Analysis Of Impulse Voltage Waveform
- 3. Study Of Impulse Current Generator
- 4. Parametric Analysis Of Impulse Current Waveform
- 5. Critical Flashover of a Sphere Gap using IVG
- 6. Study of Rectangular Pulse Current Generator
- 7. Functioning of Voltage Doubler
- 8. 3-Stage Cockroft Walton Voltage Multiplier





- **CO-1:** Understand the basic generation and measurement of High voltage and High current for testing purposes
- **CO-2:** Describe the principles behind generating high DC AC and impulse voltages.
- **CO-3:** Develop equivalent circuit models of the different high voltage generators
- **CO-4:** Perform a dynamic response analysis of high voltage measurement systems.
- **CO-5:** Transient voltages and their propagation characteristics.
- **CO-6:** Insulation life and accelerated tests.

Course	Expected Mapping with Programmed Outcomes (1- Weak Correlation; 2- Medium correlation; 3- Strong Correlation)											
Outcomes	PO-1	PO-2	PO-3	PO-4	PO-5	PO-6	PO-7	PO-8	PO-9	PO-10	PO-11	PO-12
CO-1	3	3	2	-	3	3	2	-	2	-	1	1
CO-2	3	3	1	1	2	-	-	1	-	1	-	-
CO-3	3	2	2	2	2	1	-	-	1	-	2	-
CO-4	3	3	2	1	2	-	1	3	-	-	-	-
CO-5	3	3	3	-	3	1	-	-	1	-	-	-
CO-6	3	3	2	-	3	1	2	-	-	-	3	-





FEB160305: ELECTRICAL MACHINE DESIGN-I

Sr No	Subject Content	Teachin g Hours	Weight age (%)
1.	DESIGN OF THREE PHASE TRANSFORMER: Types of transformers; Position of HV and LV windings and its importance; Relation between core and yoke cross section area and its significance; Different types of transformer windings; Different positions of taping; Window space factor; Factors affecting window space factor; Relation between emf per turn and transformer rating; Stacking factor. MAIN DIMENSIONS: Design of window dimensions, yoke dimensions and overall core dimensions; Numerical examples. DESIGN OF WINDINGS: Design of HV and LV windings (No. of turns and area of cross section); Selection of type of winding. PERFORMANCE PARAMETERS ESTIMATION: Primary and secondary winding resistance and Leakage reactance calculation; Calculation of no load current, losses and temperature rise of transformer; Design of tank with tubes; Calculation of dimension of tank; Numerical examples. Variation of output and losses in transformer with linear dimensions; Basic design aspects of dry transformer and high frequency transformers. Basic design aspects of welding transformers and instrument transformers.	21	50%
2.	DESIGN OF DC MACHINES: Introduction; Output equation; MMF calculation; Selection of number of poles; Design of core length and armature diameter; Carter's fringing curves and its significance; Design of length of air gap; Numerical examples. ARMATURE DESIGN: Choice of armature winding; Armature conductor; Number of armature slots; Slot dimensions; Slot loading; Design of armature core; Numerical examples. DESIGN OF FIELD SYSTEMS: Pole design; Design of field winding of shunt, series and compound machines; Design of inter poles; Effects and minimization of armature reaction; Design of commutator and brushes; Numerical examples. Performance parameters evaluation.	21	50%

Reference Books:

- 1. A course in electrical machine Design A. K. Sawhney.
- 2. Electrical Machine Design R. K. Agrawal





3. Design of Electrical Machine- V. N. Mittle

Suggested Readings:

- 3. IEEE research paper on Latest Electrical Machine
- 4. MatLab for Electrical Machine simulation,

Online Resources:


- 1. http://www.electrical-engineering-portal.com/
- 2. http://nptel.iitm.ac.in/courses.php
- 3. Virtual Lab Website www.vlab.co.in

Practical / Activities:

- 1. Draw sheet Parts of 3-Phase Transformer
- 2. Draw sheet parts of DC Machine.
- 3. Carry out the detailed design of a 63 kVA, 11 kV/440 V, 50 Hz, Three phase, Delta/Star, core type, oil immersed, and natural cooled distribution transformer. Maximum temperature rise should not exceed 45 degree centigrade. Prepare the drawings of designed transformer with appropriate scale. Prepare a list of accessories for this transformer
- 4. Carry out the detailed design of a 10 MVA, 66 kV/11 kV, 50 Hz, Three phase, Delta/Star, core type, oil immersed, Oil natural Air forced cooled power transformer. Maximum temperature rise should not exceed 45 degree centigrade. Prepare the drawings of designed transformer with appropriate scale. Prepare a list of accessories for this transformer.
- 5. Carry out the detailed design of a 100 MVA, 132 kV/66 kV, 50 Hz, Three phase, Star/Star, core type, oil immersed, Oil forced Air forced cooled power transformer. Maximum temperature rise should not exceed 45 degree centigrade. Prepare the drawings of designed transformer with appropriate scale. Prepare a list of accessories for this transformer.

After completion of the course, the students will be able to:

CO-1: Analyze and evaluate the cyber security needs of an organization..





- **CO-2:** Determine and analyze software vulnerabilities and security solutions to reduce the risk of exploitation.
- **CO-3:** Measure the performance and troubleshoot cyber security systems
- **CO-4:** Design and develop a security architecture for an organization..
- CO-5: Design operational and strategic cyber security strategies and policies.
- **CO-6:** Comprehend and execute risk management processes, risk treatment methods, and key risk and performance indicators.

Course		Expected Mapping with Programmed Outcomes (1- Weak Correlation; 2- Medium correlation; 3- Strong Correlation)													
Outcomes	PO-1 PO-2 PO-3 PO-4 PO-5 PO-6 PO-7 PO-8 PO-9 PO-10 PO-11 PO										PO-12				
CO-1	3	2	2	-	3	3	2	-	2	-	1	1			
CO-2	3	2	2	1	-	-	-	2	-	1	-	-			
CO-3	3	3	1	1	2	1	-	-	2	-	1	-			
CO-4	3	2	2	1	3	-	1	2	1	-	-	-			
CO-5	3	2	2	-	-	2	-	2	-	2	2	-			
CO-6	3	2	1	-	3	1	-	-	-	-	-	-			



FEB160001: CYBER SECURITY

Sr. No.	Торіс	Teaching Hrs.	Weightage
1	Systems Vulnerability Scanning: Overview of vulnerability scanning, Open Port / Service Identification, Banner / Version Check, Traffic Probe, Vulnerability Probe, Vulnerability Examples, OpenVAS, Metasploit. Networks Vulnerability Scanning - Netcat, Socat, understanding Port and Services tools - Datapipe, Fpipe, WinRelay, Network Reconnaissance - Nmap, THC-Amap and System tools. Network Sniffers and Injection tools - Tcpdump and Windump, Wireshark, Ettercap, Hping Kismet	10	15 %
2	Network Defense tools Firewalls and Packet Filters & Web Application Tools Scanning for web vulnerabilities tools: Firewall Basics, Packet Filter Vs Firewall, How a Firewall Protects a Network, Packet Characteristic to Filter, Stateless Vs Stateful Firewalls, Network Address Translation (NAT) and Port Forwarding, the basic of Virtual Private Networks, Linux Firewall, Windows Firewall, Snort: Introduction Detection System, Nikto, W3af, HTTP utilities - Curl, OpenSSL and Stunnel, Application Inspection tools – Zed Attack Proxy, Sqlmap. DVWA, Webgoat, Password Cracking and Brute-Force Tools – John the Ripper, L0htcrack, Pwdump, HTC-Hydra	30	40 %
3	Introduction to Cyber Crime and law Cyber Crimes: Types of Cybercrime, Hacking, Attack vectors, Cyberspace and Criminal Behavior, Clarification of Terms, Traditional Problems Associated with Computer Crime, Introduction to Incident Response, Digital Forensics, Computer Language, Network Language, Realms of the Cyber world, A Brief History of the Internet, Recognizing and Defining Computer Crime, Contemporary Crimes, Computers as Targets, Contaminants and Destruction of Data, Indian IT ACT 2000.	15	30 %
4	Introduction to Cyber Crime Investigation: Firewalls and Packet Filters, password Cracking, Keyloggers and Spyware, Virus and Warms, Trojan and backdoors, Steganography, DOS and DDOS attack, SQL injection, Buffer Overflow, Attack on wireless Networks	10	15 %





Reference Books:

- 7. Anti-Hacker Tool Kit (Indian Edition) by Mike Shema, Publication Mc Graw Hill.
- 8. Cyber Security Understanding Cyber Crimes, Computer Forensics and Legal Perspectives by NinaGodbole and SunitBelpure, Publication Wiley.

Practical / Activities:

- 7. TCP scanning using NMAP
- 8. Port scanning using NMAP
- 9. TCP / UDP connectivity using Netcat.
- 10. Network vulnerability using OpenVAS
- 11. Web application testing using DVWA
- 12. Manual SQL injection using DVWA
- 13. XSS using DVWA
- 14. Automated SQL injection with SqlMap

Course Outcome:

- **CO-1:** Analyze and evaluate the cyber security needs of an organization..
- **CO-2:** Determine and analyze software vulnerabilities and security solutions to reduce the risk of exploitation.
- **CO-3:** Measure the performance and troubleshoot cyber security systems.
- **CO-4:** Design and develop a security architecture for an organization.
- **CO-5:** Design operational and strategic cyber security strategies and policies.
- **CO-6:** Comprehend and execute risk management processes, risk treatment methods, and key risk and performance indicators.

Course				Expe	cted Maj	pping wi	th Progr	ammed	Outcom	es				
Outcomes		(1- Weak Correlation; 2- Medium correlation; 3- Strong Correlation)												
Outcomes	PO-1 PO-2 PO-3 PO-4 PO-5 PO-6 PO-7 PO-8 PO-9									PO-10	PO-11	PO-12		
CO-1	3	2	2	-	3	3	2	-	2	-	1	1		
CO-2	3	2	2	1	-	-	-	2	-	1	-	-		
CO-3	3	3	1	1	2	1	-	-	2	-	1	-		
CO-4	3	2	2	1	3	-	1	2	1	-	-	-		
CO-5	3	2	2	-	-	2	-	2	-	2	2	-		
CO-6	3	2	1	-	3	1	-	-	-	-	-	-		





FEB170301: Electrical Machine Design-II

Unit	Description in detail	Credit	Weightage
Unit	DESIGN OF THREE PHASE INDUCTION MOTOR: MAIN DIMENSIONS: Output equation, choice of specific loadings, separation of D and L. STATOR DESIGN: Stator winding design, Calculation of no. of turns per phase, Conductor's area, Shape of the stator slots, Area of stator slots, Stator teeth design, Depth of the stator core, Length of air gap, Numerical problems related to above topics. ROTOR DESIGN: A. Squirrel cage rotor – Selection of no. of rotor slots, Effect of harmonics and choice of rotor slots to minimize harmonics, vibration, noise and voltage ripples, Rules for selecting no. of rotor slots, Methods for reducing harmonic torque, Design of rotor bars and rotor slots. Design of end rings and rotor core. B. Wound rotor - Calculation of number of rotor slots, Number of turns, Cross sectional area of rotor conductors, Types of rotor windings, Check for rotor tooth density, Design of rotor slot and rotor core. PERFORMANCE PARAMETERS EVALUATION: No load current calculation, Stator and rotor resistance and reactance calculation, Circle diagram, Dispersion coefficient – effect on maximum output power factor Design aspects for large size machine, High voltage		Weightage 40 %
П	machine, High speed machine. DESIGN OF SINGLE PHASE INDUCTION MOTOR: Design of main dimensions, Design of stator, Design of rotor, Design of auxiliary winding. PERFORMANCE PARAMETERS EVALUATION: Rotor resistance, Stator resistance, Iron loss, Friction and Windage loss, Starting torque, Circle diagram, Calculation of capacitance for maximum torque.	1	20 %
III	DESIGN OF SYNCHRONOUS MACHINE: Output equation and design of main dimensions, Short Circuit Ratio (SCR) and its significance, Length of air gap and shape of pole face. ARMATURE DESIGN: Armature winding (Single layer and double layer), Number of armature slots, Slot dimensions, Length of mean turn, Calculation of armature resistance and reactance. DESIGN OF FIELD SYSTEM: Design of magnetic circuit, Open circuit characteristic, Determination of full load field MMF, Design of field winding,	1	40 %



Faculty of Engineeering —







 (Gujarat Frivate State Oniversity Act 4 of 2016)
Determination of direct and quadrature axis synchronous
reactance, Short circuit characteristics.
DESIGN OF TURBO ALTERNATORS:
Main dimensions, Length of air gap, Stator & Rotor design.
Design considerations for low speed alternators and vertically
operated alternator.

Reference Books:

- 8. A Course in electrical machine design A. K. Sawhney, Dhanpat Rai and Sons
- 9. Electrical machine design R. K. Agrawal, S.K. Kataria& Sons

Suggested Readings:

- 12. Design of Electrical machines V. N. Mittle, Standard Publishers Distributors
- 13. Design and Testing of Electrical Machines M V Deshpande, PHI

Online Resources:


- 1. http://www.electrical-engineering-portal.com/
- 2. http://nptel.iitm.ac.in/courses.php
- 3. Virtual Lab Website www.vlab.co.in
- 4. http://www.femm.info

Practical / Activities:

- (1) Design of three phase squirrel cage induction motor
- (2) Design of three phase slip ring induction motor
- (3) Design of single phase induction motor
- (4) Design of turbo alternator
- (5) Design of salient pole low speed alternator

COURSE OUTCOMES (ELECTRICAL MACHINE DESIGN-II - FEB170301)

- **CO-1:** Design the Induction and Synchronous machines of given specifications.
- **CO-2:** Prepare the detailed sketches of the designed machine
- CO-3: Understand the design of various parts of DC machines and solve the problems of design
- **CO-4:** understand the design concepts of transformers and know about how to design the parts.
- CO-5: understand the design concepts of synchronous machines and solve the problems related to design.
- **CO-6:** Student understands the importance of design of machines based on their applications.





Course Outcomes		Expected Mapping with Programmed Outcomes (1- Weak Correlation; 2- Medium correlation; 3- Strong Correlation)													
Outcomes	PO-1 PO-2 PO-3 PO-4 PO-5 PO-6 PO-7 PO-8 PO-9 PO-10 PO-11 PO-										PO-12				
CO-1	3	3	2	-	3	3	2	-	2	-	1	1			
CO-2	3	3	1	1	-	-	-	2	-	1	-	-			
CO-3	3	3	2	1	3	1	-	-	2	-	1	-			
CO-4	3	3	2	1	2	-	1	-	-	-	-	-			
CO-5	3	3	2	-	-	1	-	2	-	2	2	-			
CO-6	3	3	2	-	3	1	-	-	-	-	-	-			





FEB170302: Power System Protection

Unit	Description in detail	Credit	Weightage
I	Introduction to Protective Relaying and Electromagnetic Relays: Faults, Causes and Effects, Protective Zones, Primary and Backup Protection, Desirable Qualities and Terms of Protective Relaying, Basic Connection of Trip Circuit, Types of Relay Units, Relay Pick up, Reset or Drop out, pick up/Drop off Ratio, Construction and Working of Different Electromagnetic Relays. Over Current Protection of Transmission Line: Introduction, Fuse, Thermal Relays, Over Current Relays, Application of Definite Time & IDMT O.C. Relays for Protection of Feeder, Directional Over Current Relay, Limitations of O.C. Relays. Differential Protection: Simple Differential Protection, Zone of Protection and Actual Behavior of Simple Differential Protection. Transformer Protection: Types of Faults, Over Current Protection, Percentage Differential Protection, Inrush Phenomenon, High Resistance Ground Faults in Transformers,	12	25%
II	Generator Protection: Various faults & abnormal operation conditions, stator & rotor faults, transverse differential protection, unbalanced loading, overspeeding, loss of excitation, loss of prime mover. Induction Motor Protection: Various faults & abnormal operation conditions, starting of induction motor, protection of small & large induction motor. Distance Protection of Transmission Line: Drawbacks of O.C. Protection, Introduction to Distance Protection, Types of Distance Relay, Impedance, Reactance, MHO Relay, Performance of Distance Relay During Normal Load and Power Swing, Effect of Arc Resistance on Reach of Distance Relays, Comparison of Distance Relays, Distance Protection of Transmission line, Reasons for Inaccuracy of Distance Relay Reach, Three Step Protection, Trip contact configuration, 3-step protection of double and fed lines.	14	30%
III	Carrier Aided Protection of Transmission Lines: Need for carrier-aided protection of transmission lines, various options for the carrier, Coupling and trapping the carrier into the desired line section, single line to ground coupling, line to line coupling, unit type carrier aided directional comparison relaying, carrier aided distance scheme for the acceleration of zone II, transfer trip or inter trip, permissive inter trip, acceleration of zone II, pre-	13	20%



Hansaba College of Engineering & Technology





	(Gujarat Private State	University Act 4 o	f 2018)
	acceleration of zone II, phase comparison relaying (unit		
	scheme).		
	Numerical Protection: Introduction, a block diagram of		
	numerical relay, numerical over current protection, numerical		
	transformer protection, numerical distance protection of		
	transmission line.		
	Theory of Circuit Interruption: Introduction, Physics of arc		
	phenomena, Maintenance of the arc, Losses from plasma,		
	Essential properties of arc, Arc interruption theories.		
	Circuit Constant in Relation to Circuit Breaking:		
	Introduction, Circuit breaker rating, Circuit constants & circuit		
	conditions Restriking voltage transient Characteristics of re-		
	striking voltage, Interaction between the breaker & circuit,		
TT 7	Current chopping, duties of switchgear.		
IV	Theory & Practice of Conventional Circuit Breaker and		
	Modern Circuit Breakers: Automatic switch, Air-break circuit		
	breakers, Oil circuit breakers, Single and multi-break		
	Construction, Air-blast circuit breaker, Performance of circuit		
	breakers and system requirements, Modification of circuit		
	breaker duty by shunt resistors, Power factor correction by series		
	resistance, Comparative merits of different types of conventional		
	circuit breakers, Modern trends, Vacuum circuit breakers,	11	25%
	Sulphur hexafluoride (SF6) circuit breakers, DC circuit breaker,		
	auto-reclosing - definitions & features, 3-Phase versus 1-Phase		
	auto-reclosing.		
	Protective Current Transformer and Potential Transformer:		
	Magnetization curve of CT, Difference between measurement &		
	protective CT, CT errors, calculation of CT accuracy, selection		
	of CT, CT requirements for differential protection, specifications		
	of CT, specifications of PT, CVT.		

Reference Books:

- 5. Fundamentals Of Power System Protection Y. G. Parithankar&S. R. Bhide, 2 editions, PHI
- 6. Power system protection and switchgear by Oza, Nair, Mehta
- 7. Switchgear and Protection **S. S. Rao**, Khanna publication
- 8. Power System Protection and Switchgear **B. Ravindranath** and **M. Chander**
- 9. Modern Power System Protection **DivyeshOza**, TMH Publication
- 10. Power System Protection **B. Ram**, TMH Publication
- 11. Art And Science of Protective Relaying **Masson**
- 12. A Web Course on Digital protection of power system by **Prof. Dr. S.A.Soman**, IIT Bombay





13. Protection of power systems by **Blackburn**

Suggested Readings:

- 14. Electrical India *magazine*: https://www.electricalindia.in/
- 15. Video Lectures by Prof. Bhaveshkumar R. Bhalja (IIT Roorkee): https://www.youtube.com/watch?v=QsGn7H 14VY&list=PLLy 2iUCG87BIJ6ZliVIRCx2Crf9_fJMB

Online Resources:

- 1) https://en.wikipedia.org/wiki/Power_system_protection
- 2) https://www.scimagojr.com/journalsearch.php?q=21100900364&tip=sid&clean=0

Practical / Activities:

- 18. To study Micro controller based 3-Phase Differential Relay.
- 19. To study Micro controller based over current Relay.
- 20. To study the Numerical Protection of induction motor.
- 21. To obtain the operating characteristics of an IDMT relay.
- 22. To study the operating characteristics of directional over current relay.
- 23. To study the operating characteristics of the transformer percentage differential relay.
- 24. To study the magnetic inrush current in a transformer and its protection.
- 25. To study radial feeder protection using two over current and one Earth fault relay.
- 26. To obtain and study the magnetization characteristic of CT.
- 27. To study transformer differential protection.
- 28. To study the protection schemes for different abnormal conditions in an alternator.
- 29. To study Buchholz relay for transformer protection.
- 30. To study generalized block diagram of Numerical Relay.

COURSE OUTCOMES (POWER SYSTEM PROTECTION - FEB170302)

- **CO-1:** Explain the purposes of protection, in relation to major types of apparatus.
- **CO-2:** Identify the challenges and solutions to industrial power system protection problems
- **CO-3:** Analyze and compare specified protection systems Compare merits of various principles
- **CO-4:** Compare the different type of circuit breakers performance based on which selection of circuit breaker can be made for a given application.





CO-5: Analyze power system faults for balanced and unbalanced conditions.

CO-6: Understand the main functions of Supervisory Control and Data Acquisition (SCADA) and Energy management System (EMS).

Course		Expected Mapping with Programmed Outcomes (1- Weak Correlation; 2- Medium correlation; 3- Strong Correlation)													
Outcomes	PO-1	PO-1 PO-2 PO-3 PO-4 PO-5 PO-6 PO-7 PO-8 PO-9 PO-10 PO-11 PO-1										PO-12			
CO-1	3	3	2	-	3	3	2	-	2	-	1	1			
CO-2	3	2	1	1	2	-	-	-	-	1	-	-			
CO-3	3	2	2	1	3	1	-	-	1	-	2	-			
CO-4	3	2	2	1	2	-	1	3	-	-	-	-			
CO-5	3	2	2	-	3	1	-	-	1	2	-	-			
CO-6	3	2	2	-	3	1	2	-	-	-	3	-			



FEB170302: Signals & Systems

Unit	Description in detail	Hours	Weightage
I	Introduction Signal and System: Introduction, Classification of Signals, Multichannel and Multidimensional signal, Continuous time and discrete time signals, continuous-valued and discrete-valued signals, Deterministic and random signals, symmetrical and anti-symmetrical (odd) signals, Energy signal andpower signal, characteristics of continuous time and discrete time signal, discrete time signal representation, standard test signals, operating upon signals, Classification of Systems, static and dynamic systems, Time invariant/ time-invariant systems, Linear and non-linear system, Casual and non-casual system, stable and unstable system, inevitability, symbols used in discrete time system for block schematic representation.	7	20%
П	Linear time-invariant (LTI) System (Convolution): Introduction, Convolution sum, tabulation method, Commutative Law, Associative Law, Distributive Law, Stability criteria for Linear time-invariant system, causality criteria for LTI system. Fourier Series representation of Periodic signals: Introduction, Representation of Fourier series, the existence of Fourier series, trigonometric form of Fourier series, cosine representation, Fourier spectrum, power representation using the Fourier series, Gibbs phenomena, properties of continuous time Fourier series.	12	30%
III	Fourier Transforms: Introduction, Fourier transform representation of non-periodic functions, Magnitude, and phase representation of Fourier transforms, Existence of Fourier transforms, Fourier transforms of standard signals, Properties of continuous time Fourier transforms, Fourier transforms of periodic signals, system analysis of periodic signals, system analysis with Fourier transforms, introduction to Hilbert transforms, inverse Fourier transform.	6	15%
IV	Discrete Fourier Transform and Fast Fourier Transform: Discrete Fourier Transform (DFT), its properties; DFT errors and their minimization; Fast Fourier Transform (FFT), FFT algorithm (Radix-2), Decimation in Time and Decimation in Frequency, Related problems Z-Transforms: Introduction, the relation between DTFT and Z-transforms, Z-transforms of some common equation, Z-transforms and ROC of finite duration sequences, Properties of ROC, Properties of Z-transforms, Inverse Z-transforms, Transfer analysis of LTI systems, stability, and causality, solution of difference equation using Z-Transforms.	10	35%

Hansaba College of Engineering & Technology





Reference Books:

- 14. Signals and Systems by A.Anand Kumar, PHI Publication.
- 15. N. G. Palan, "Digital Signal Processing", Tech Max Publication
- 16. J. Nagrath, S. N. Sharan, "Signals and Systems", Tata McGraw Hill Publication
- 17. **Alan V Oppenheim**, **Alan S Willsky** and **A Hamid Nawab**, "Signal and Systems", Pearson Education Asia/PHI
- 18. Ganesh Rao and SatishTunga, "Signals and Systems", Sanguine Technical Publishers
- 19. Electronics Devices and circuits by **David A.Ball** by Oxford publishing.
- 20. **A. G. Phadke**, "Power System Relaying" **B. P. Lathi**, "Linear Systems and Signals", Oxford University Press

Suggested Readings:

- 16. Electrical India magazine: https://www.electricalindia.in/
- 17. Video Lectures by Ankursharma:
 https://www.youtube.com/watch?v=8U9XFupRGQ0&list=PL6Hn dJKTVOks2X-GgiEmBGg_nFgBota4

Online Resources:

- 7. https://en.wikiversity.org/wiki/Signals and systems
- 8. http://ajss.univ-boumerdes.dz/

Practical / Activities:

- 1. Generations and capturing various continuous time signals from sensors.
- 2. Generation and capturing of discrete time signals and plot them.
- 3. Discretization using different sampling rate and observing aliasing effect.
- 4. Observing the effects of lower sampling rate and higher sampling rate on CT signal.
- 5. Performing various operations on the signal using circuits and computational software.
- 6. Using digital circuit building block to perform operations on signals.
- 7. Simulation of continuous time LTI system.
- 8. Simulation of discrete time LTI systems.
- 9. Obtaining impulse response of the systems.
- 10. Computing FT and DTFT of the CT signals and DT sequences.

COURSE OUTCOMES (SIGNALS AND SYSTEMS - FEB170303)

After completion of the course, the students will be able to:

CO-1: Understand about various types of signals, classify them, analyze them, and perform various operations on them.





CO-2: Understand about various types of systems, classify them, analyze them and understand their response behavior

CO-3: Appreciate use of transforms in analysis of signals and system

CO-4: Carry simulation on signals and systems for observing effects of applying various properties and operations.

CO-5: Understand and resolve the signals in frequency domain using Fourier series and Fourier.

CO-6: Understand the limitations of Fourier transform and need for Laplace transform and develop.

Course		Expected Mapping with Programmed Outcomes (1- Weak Correlation; 2- Medium correlation; 3- Strong Correlation)													
Outcomes	PO-1 PO-2 PO-3 PO-4 PO-5 PO-6 PO-7 PO-8 PO-9 PO-10 PO-11 PO										PO-12				
CO-1	3	2	3	-	3	3	2	-	2	-	-	1			
CO-2	3	2	3	2	2	-	-	-	-	-	-	-			
CO-3	3	2	2	1	2	2	-	-	2	-	-	-			
CO-4	3	2	2	1	2	-	1	2	-	-	-	-			
CO-5	3	2	3	-	2	1	-	-	1	1	-	-			
CO-6	3	2	2	-	3	1	2	-	-	-	3	-			



FEB170304: Interconnected Power System

Unit	Description in detail	Credit	Weightage
I	Introduction: Concept of Interconnection, Hierarchical Grid arrangements, Cascade Tripping, Islanding, Load dispatch Centre, Power Generation Scenario in Gujarat and India Power System Matrices: Brief explanation of Graph theory, Primitive Network, Ybus formation methods, Singular transformation method, Direct method, Removal of elements, Algorithm for the formation of Zbus matrix addition of branch and link, Numericals [4]	1	20%
II	Load Flow Studies: Introduction, Static Load Flow Equations, Bus Classifications, Approximate method, Gauss-Seidel Method, Newton Raphson Method, Fast Decoupled Load Flow Method, Comparison of different methods, Numericals[1]	10	15%
III	Economic Operation of Power Systems: Generator operating cost, Economic operation of generators within the thermal plant, Optimal operation by co-ordination equation, Penalty factor, Derivation of transmission loss formula (Kron's method), Unit commitment problem solution by dynamic programming, Numericals[5] Frequency and Voltage Control Methods: Speed governing mechanism, Mathematical modeling, Adjustment of Governor characteristics, Single area control, Flat frequency control, Selective frequency control, Tie line load bias control, Methods of voltage control, Numericals[3]	12	25%
IV	Power System Stability: Introduction, Mechanics of angular motion, The swing Education, transfer reactance, power relations, Steady state stability, Synchronizing power coefficient, Analysis of steady state stability, steady state stability with automatic voltage regulators, the concept of shunt fault, transfer reactance during a fault, reduction of the power system to one machine connected to the infinite bus, Transient stability, simplified transient generator model, The equal area stability criterion, solution of swing equation, Numericals [2]	12	30%

Reference Books:

- 21. Modern Power System Analysis by **D. P. Kothari** and **I. J. Nagrath**: Fourth Edition: McGraw Hill
- 22. Power System Analysis and Stability, S.S. Vadhera, Khanna Publication
- 23. Power System Analysis, HadiSaadat, Tata McGraw-Hill Education
- 24. Computer Aided Power System Analysis, G.L. Kusic, © 1986
- 25. Elements of Power System Analysis by William D. Stevenson McGraw-Hill





Suggested Readings:

- 18. Electrical India *magazine*: https://www.electricalindia.in/
- 19. Video Lectures by Himanshu Joshi (SLTIET):

 https://www.youtube.com/watch?v=n8lJMqDCDE8&list=PLO19U_957yLy9Z0rf0JISBNebqe_AFJ7

Online Resources:


- 9. https://en.wikipedia.org/wiki/Electrical grid
- 10. https://www.sciencedirect.com/topics/engineering/electric-power-system-interconnection

Practical / Activities:

- 31. Formation of Primitive, incidence Ybus and Zbus matrix for a given network.
- 32. Solution of static load flow equation using the approximate method of Load Flow.
- 33. Solution of static load flow equation using Gauss-Seidel Method of Load Flow.
- 34. Solution of static load flow equation using Newton Raphson Method of Load Flow.
- 35. Find the most economical generation on the generator of a given power system.
- 36. Find the penalty factor for the given system.
- 37. Find (Beta) coefficient for the given system.
- 38. Find the steady state/transient stability of the system for various disturbances in the power system.
- 39. Find critical clearing time using equal area criterion.
- 40. Solution of swing equation using a step-by-step method.
- 41. To study LDC.
- 42. To study Ice landing.

COURSE OUTCOMES (INTER CONNECTED POWER SYSTEM - FEB170304)

- **CO-1:** Model modern power system network.
- **CO-2:** Solve the problem of power flow through any power system network
- **CO-3:** Optimal Ordering & Sparse Matrix Techniques
- CO-4: Power Flow Methods, Available Transfer Capability.
- **CO-5:** Fault Analysis Two Bus Construction.
- CO-6: Voltage Stability & Compensation Circuits





								(Guja	arat Private :	state Universit	y ACT 4 01 2018)	
Comman	Expected Mapping with Programmed Outcomes												
Course Outcomes	(1- Weak Correlation; 2- Medium correlation; 3- Strong Correlation)												
Outcomes	PO-1 PO-2 PO-3 PO-4 PO-5 PO-6 PO-7 PO-8 PO-9 PO-10 PO-11										PO-12		
CO-1	3	3	2	1	3	3	2	-	2	-	-	1	
CO-2	3	3	1	2	2	-	-	-	-	-	-	-	
CO-3	3	2	2	1	2	2	-	-	2	-	-	-	
CO-4	3	2	1	1	2	-	1	-	-	-	-	-	
CO-5	3	3	2	-	2	1	-	-	2	1	-	-	
CO-6	3	2	2	-	3	2	2	-	-	-	3	-	





FEB170302: Project work, Seminar and internship

Content:

Content: Student will select a topic for project work in consultation with the guiding teacher and/or expert from industries. The student will have to do literature survey & experimental work on that topic. At the end of the semester he/she will have to submit a report on his/her works. The student will present his/her topic in front of experts and staff. His/her performance will be assessed on the basis of his/her project report and presentation.

The assignment to normally include:

- 1. Survey and study of published literature on the assigned topic;
- 2. Working out a preliminary Approach to the Problem relating to the assigned topic;
- 3. Conducting preliminary Analysis/Modelling/Simulation/Experiment/Design/Feasibility;
- 4. Preparing a Written Report on the Study conducted for presentation to the Department;
- 5. Final Seminar, as oral Presentation before a departmental committee.

List of Open Source Software/learning website:

http://nptel.iitm.ac.in, World Wide Web, Google Search Engine etc.

COURSE OUTCOMES_FEB170305_PROJECT- I

- **CO-1:** student manager will be able to choose an appropriate topic for study and will be able to clearly formulate& state a research problem.
- **CO-2:** For a selected research topic, student manager will be able to compile the relevant literature and frame hypotheses for research as applicable.
- **CO-3:** For a selected research topic, student manager will be able to plan a research design including the sampling, observational, statistical and operational designs if any.
- **CO-4:** For a selected research topic, student manager will be able to compile relevant data, interpret analyze it and test the hypotheses wherever applicable.
- **CO-5:** Based on the analysis and interpretation of the data collected, student manager will be able to arrive at logical conclusions and propose suitable recommendations on the research problem.





CO-6: Student manager will be able to create a logically coherent project report and will be able to defend his / her work in front of a panel of examiners.

Course	Expected Mapping with Programme Outcomes (1- Weak Correlation; 2- Medium correlation; 3- Strong Correlation)												
Outcomes	PO-1 PO-2 PO-3 PO-4 PO-5 PO-6 PO-7 PO-8 PO-9 PO-10 PO-11 I											PO-12	
CO-1	3	3	-	-	2	2	-	2	-	-	-	-	
CO-2	3	3	2	1	1	-	2	-	2	2	1	-	
CO-3	2	3	2	2	2	-	-	-	2	3	2	-	
CO-4	2	3	3	2	2	2	-	2	2	2	-	-	
CO-5	3	2	2	1	2	-	-	-	2	3	-	-	
CO-6	3	2	2	-	-	-	1	-	1	1	-	1	





FEB180301: POWER QUALITY AND FACTS

Sr No.	Subject Content	Teaching Hours	Weightage (%)
1.	Transmission Lines and Series/Shunt Reactive Power Compensation Basics of AC Transmission. Analysis of uncompensated AC transmission lines. Passive Reactive Power Compensation. Shunt and series compensation at the mid-point of an AC line. Comparison of Series and Shunt Compensation. Description and Characteristics of Thyristor-based FACTS devices: Static VAR Compensator (SVC), Thyristor Controlled Series Capacitor (TCSC), Thyristor Controlled Braking Resistor and Single Pole Single Throw (SPST) Switch. Configurations/Modes of Operation, Harmonics and control of SVC and TCSC. Fault Current Limiter.	10	22
2.	Voltage Source Converter based (FACTS) controllers Voltage Source Converters (VSC): Six Pulse VSC, Multipulse and Multi-level Converters, Pulse-Width Modulation for VSCs. Selective Harmonic Elimination, Sinusoidal PWM and Space Vector Modulation. STATCOM: Principle of Operation, Reactive Power Control: Type I and Type II controllers, Static Synchronous Series Compensator (SSSC) and Unified Power Flow Controller (UPFC): Principle of Operation and Control. Working principle of Interphase Power Flow Controller. Other Devices: GTO Controlled Series Compensator. Fault Current Limiter.	8	12
3.	Application of FACTS Application of FACTS devices for power-flow control and stability improvement. Simulation example of power swing damping in a single-machine infinite bus system using a TCSC. Simulation example of voltage regulation of transmission mid-point voltage using a STATCOM.Power Quality problems in distribution systems: Transient and Steady state variations in voltage and frequency. Unbalance, Sags, Swells, Interruptions, Wave-form Distortions: harmonics, noise, notching, dc-offsets, fluctuations. Flicker and its measurement. Tolerance of Equipment: CBEMA curve.	10	22
4	DSTATCOM Reactive Power Compensation, Harmonics and Unbalance mitigation in Distribution Systems using DSTATCOM and Shunt Active Filters. Synchronous Reference Frame Extraction of Reference Currents. Current Control Techniques in for DSTATCOM.Voltage Sag/Swell	14	18



Hansaba College of Engineering & Technology





(Odjalat i i	vate State Offiver Sit	y ACT 4 01 2010)
mitigation: Dynamic Voltage Restorer Working Principle		
and Control Strategies. Series Active Filtering. Unified		
Power Quality Conditioner (UPQC): WorkingPrinciple.		
Capabilities and Control Strategies		

References Books: -

- 1. N. G. Hingorani and L. Gyugyi, "Understanding FACTS: Concepts and Technology of FACTS Systems", Wiley-IEEE Press, 1999.
- 2. K. R. Padiyar, "FACTS Controllers in Power Transmission and Distribution", New Age International (P) Ltd. 2007.
- 3. T. J. E. Miller, "Reactive Power Control in Electric Systems", John Wiley and Sons, New York, 1983.
- 4. R. C. Dugan, "Electrical Power Systems Quality", McGraw Hill Education, 2012.
- 5. G. T. Heydt, "Electric Power Quality", Stars in a Circle Publications, 1991

Course Outcomes: -

After learning the course, the students should be able to:

- 1. Explain the characteristics of ac transmission and the effect of shunt and series reactive compensation.
- 2. Describe the working principles of FACTS devices and their operating characteristics.
- 3. Know the basic concepts of power quality.
- 4. Understand the working principles of devices to improve power quality.

List of Suggested study Practical: -

- 1. To study Transmission Lines and Series/Shunt Reactive Power Compensation.
- 2. To study Thyristor-based Flexible AC Transmission Controllers (FACTS).
- 3. To study Voltage Source Converter based (FACTS) controllers.
- 4. To Study Application of FACTS.
- 5. To Study Power Quality Problems in Distribution Systems.
- 6. To study DSTATCOM.
- 7. To study Dynamic Voltage Restorer and Unified Power Quality Conditioner.





List of open source software/learning Website: -

1. http://nptel.ac.in

Major Equipment:

- 1. Current probe for measuring current harmonics
- 2. True RMS meter
- 3. Spectrum analyzer
- 4. Oscilloscope with high sampling rate
- 5. Data loggers and chart recorders
- 6. Low frequency electromagnetic field meter
- 7. MATLAB for simulation of harmonics generated by non-linear loads

COURSE OUTCOMES_FEB18301_POWER QUALITY AND FACTS

- CO-1: Understand the basics and breath of Electrical Engineering as a field.
- **CO-2:** Explain the characteristics of ac transmission and the effect of shunt reactive compensation.
- CO-3: Explain the characteristics of ac transmission and the effect of series reactive compensation.
- **CO-4:** Describe the working principles of FACTS devices and their operating characteristics.
- **CO-5:** Know the basic concepts of power quality.
- **CO-6:** Understand the working principles of devices to improve power quality.

Course				Expe	cted Ma	pping w	ith Prog	ramme (Outcome	es			
		(1- Weak Correlation; 2- Medium correlation; 3- Strong Correlation)											
Outcomes	PO-1	PO-2	PO-3	PO-4	PO-5	PO-6	PO-7	PO-8	PO-9	PO-10	PO-11	PO-12	
CO-1	3	-	-	-	3	3	2	3	2	2	1	1	
CO-2	3	2	2	1	2	-	-	1	-	-	-	-	
CO-3	3	2	2	1	2	-	-	1	-	-	-	-	
CO-4	3	1	2	1	1	-	3	-	-	-	-	1	
CO-5	3	2	2	1	2	-	-	-	-	-	-	-	
CO-6	3	3	3	2	2	-	-	1	-	3	3	1	





FEB180302: INDUSTRIAL INSTRUMENTATION

Unit	Description in detail	Teaching Hours	Weightage
I	TRANSDUCERS: Introduction to instrumentation system, static and dynamic characteristics of an instrumentation system, Principles and classification of transducers, Electrical transducers, basic requirements of transducers, STRAIN GUAGE AND STRAIN MEASUREMENT: -Factors affecting strain measurements, Types of strain gauges, theory of operation of resistive strain gauge, gauge factor, types of electrical strain gauges, strain gauge materials, gauging techniques and other factors, strain gauge circuits and temperature compensation, applications of strain gauges	10	22%
II	DISPLACEMENT MEASUREMENT: Resistive potentiometer (Linear, circular and helical), L.V.D.T., R.V.D.T. and their characteristics, variable inductance and capacitance transducers, Piezo electrical transducers-output equations and equivalent circuit, Hall effect devices and Proximity sensors, Large displacement measurement using synchros and resolvers, Shaft encoders. FORCES AND TORQUE MEASUREMENT: Load cells and their applications, various methods for torque	11	22%
Ш	Pressure Measurement: Mechanical devices like Diaphragm, Bellows, and Bourdon tube for pressure measurement, Variable inductance and capacitance transducers, Piezo electric transducers, L.V.D.T. for measurement of pressure, Low pressure and vacuum pressure measurement using Pirani gauge, McLeod gauge, Ionization gauge, Pressure gauge calibration, Flow Measurement: Differential pressure meter like Orifice plate, Venturi tube, flow nozzle, Pitot tube, Rotameter, Turbine flow meter, Electromagnetic flow meter, hot wire anemometer, Ultrasonic flow meter	11	22%
IV	Level Measurement: Resistive, inductive and capacitive techniques for level measurement, Ultrasonic and radiation methods, Air purge system (Bubbler method). Temperature Measurement: Resistance type temperature sensors –RTD & Thermistor, Thermocouples & Thermopiles, Laws of thermocouple – Fabrication of industrial thermocouples –Signal conditioning of thermocouples output -Radiation methods of temperature measurement –Radiation fundamentals –Total radiation & selective radiation pyrometers –Optical pyrometer –Two color	16	34%



Hansaba College of Engineering & Technology





radiation pyrometers, Digital Data Acquisition systems &	
control:	
Use of signal conditioners, scanners, signal converters, recorders,	
display devices, A/D & D/A circuits in digital data acquisition.	
Instrumentation systems. Types of Instrumentation systems.	
Components of an analog Instrumentation Data -Acquisition	
system. Multiplexing systems. Uses of Data Acquisition systems.	
Use of Recorders in Digital systems. Digital Recording systems.	
Modern Digital Data Acquisition system. Analog Multiplexed	
operation, operation of sample Hold circuits.	

Reference Books:

- 10. Industrial Instrumentation & Control by S. K. Singh.TMH Publication
- **11.** Electrical and Electronics Measurement and Instrumentation, By A. K. Shawney, Dhanpatrai& sons' publications.
- 12. Measurement Systems Application and Design by E.O. Doebelin, TMH Publication
- 13. Principles of Industrial Instrumentation, D Patranabis, 3rd edition, Mc Graw hill

Suggested Readings:

20. Mechanical & Industrial Measurements by R. K. Jain, Khanna pub

Online Resources:

- 1. http://www.electrical-engineering-portal.com/
- 2. http://nptel.iitm.ac.in/courses.php
- 3. Virtual Lab Website www.vlab.co.in

Practical / Activities:

- 1. To study the measurement of weight using Strain gauge.
- 2. To study the measurement of linear displacement using Linear Variable Differential Transformer (LVDT).
- 3. To Study the measurement and control of temperature using Resistance Temperature Detector (RTD).
- 4. To Study the measurement and control of temperature using Thermocouple.
- 5. To Study the measurement and control of temperature using Thermistor.
- 6. To study the measurement of flow using Ultrasonic Flow meter.
- 7. To study the measurement of speed using Decoder.
- 8. To study the measurement of torque.
- 9. To study the measurement of force using Piezoelectric transducer.
- 10. To study Measurement of flow using Electromagnetic flow-meter.







COURSE OUTCOMES_FEB18302_ INDUSTRIAL INSTRUMENTATION

After completion of the course, the students will be able to:

CO-1: Understand the basics and breath of Electrical Engineering as a field.

CO-2: Select a transducer based on its operating characteristics for the required application.

CO-3: Check various available techniques available and select appropriate to obtain satisfactory task for the parameter to be measured.

CO-4: Know advantages and limitations of selected techniques.

CO-5: Interpret the measurement results and cause of any possible error.

CO-6: Understand the working principles of devices to industrial instrumentation.

Course Outcomes		Expected Mapping with Programme Outcomes (1- Weak Correlation; 2- Medium correlation; 3- Strong Correlation)											
Outcomes	PO-1 PO-2 PO-3 PO-4 PO-5 PO-6 PO-7 PO-8 PO-9 PO-10 PO-11										PO-12		
CO-1	3	-	-	-	2	2	2	3	1	2	-	1	
CO-2	2	2	1	-	1	-	-	-	-	-	1	-	
CO-3	3	-	2	2	2	-	-	1	-	-	-	-	
CO-4	2	1	2	1	3	-	3	-	-	-	-	1	
CO-5	3	-	2	-	2	-	-	-	-	-	-	-	
CO-6	2	2	3	2	2	-	-	1	-	3	3	1	





FEB180302: COMPUTER AIDED DESIGN & DESIGN FOR ELECTRICAL ENGINEERING

Unit	Description in detail	Teaching Hours	Weightage
I	CONCEPT OF COMPUTER-AIDED DESIGN AND OPTIMIZATION: Introduction; Computer Aided Design; Explanation of details of flow chart; Input data to be fed into the program; Applicable constraints Max or Minimum permissible limits; Output data to be printed after execution of program; Various objective parameters for optimization in an electrical machine; Selection of optimal design; Explanation of lowest cost and significance of "Kg/KVA"; Flowcharts	8	18%
П	BASIC CONCEPTS OF DESIGN Introduction; Specification; Output coefficient; Importance of specific loadings; Electrical Materials: Conducting Materials, Insulating Materials and Magnetic Materials; Magnetic circuit calculations; General procedure for calculation of Amp-Turns; Heating and Cooling; Modes of heat dissipation; Standard ratings of Electrical machines; Ventilation schemes in static machines (Transformers) and in rotating machines; Quantity of cooling medium; Types of enclosures; General design procedure; Steps to get optimal design	06	16%
III	APPLICATION OF FINITE ELEMENT METHOD IN DESIGN: Introduction; Basics of Finite element, Shape functions, Single element computation. Assembly of elemental coefficient matrix, Global coefficient matrix, Application of FEM technique for design problems. Use of open source FEM software for 2D design. Computation of Capacitance of capacitor, cable, multi dielectric cable through FEM, Computation of electrostatic field for various geometry, skin and proximity effect in conductors	08	22%
IV	COMPUTER AIDED DESIGN OF ELECTRICAL APPARATUS: Introduction; Flowcharts and programs for computer aided design of Starters, field regulators, small transformers, choke coils. 2D FEM open source software based electrical apparatus design. COMPUTER AIDED DESIGN OF DC MACHINES: Introduction; Flowcharts and programs for computer aided design of DC machines. 2D FEM open source software-based DC machine part design COMPUTER AIDED DESIGN OF TRANSFORMERS: Introduction; Flowcharts and programs for computer aided design of transformers. 2D FEM open source software-based transformer part design	20	44%



Hansaba College of Engineering & Technology





Reference Books:

- 14. Computer aided design of electrical machines K M Vishnu Murthy, B S Publications
- **15.** Computer aided design of electrical machines Maurya, Jallan, Shukla, Kataria publication

Suggested Readings:


21. An Introduction to the Finite Element Method – J Reddy, TMH Publication

Online Resources:

- 1. http://www.electrical-engineering-portal.com/
- 2. http://nptel.iitm.ac.in/courses.php
- 3. Virtual Lab Website www.vlab.co.in

Practical / Activities:

- 1. Prepare a flow chart and computer program for optimum design of a small transformer with given specifications and constraints. Use of GUI (Graphical User Interface) may be a better choice.
- 2. Prepare a flow chart and computer program for optimum design of starter for a DC motor with given specifications and constraints. Use of GUI may be a better choice.
- 3. Prepare a flow chart and computer program for optimum design of field regulator for a DC motor with given specifications and constraints. Use of GUI may be a better choice. Various geometry, skin and proximity effect in conductors
- 4. prepare a flow chart and computer program for optimum design of a choke coil with given specifications and constraints. Use of GUI may be a better choice.
- 5. prepare a flow chart and computer program for optimum design of a distribution transformer with given specifications and constraints. Use of GUI may be a better choice.
- 6. Prepare a flow chart and computer program for optimum design of a power transformer with given specifications and constraints. Use of GUI may be a better choice.
- 7. Prepare a flow chart and computer program for optimum design of a DC motor to be used for industrial applications with given specifications and constraints. Use of GUI may be a better choice.
- 8. Prepare a flow chart and computer program for optimum design of a small DC motor to be used for a lab with given specifications and constraints. Use of GUI may be a better choice.
- 9. Prepare a small transformer model using finite element technique.
- 10. Do a survey and prepare a report on application softwares being used for computer aided design of electrical equipments. List their relative merits and demerits.
- 11. Do a literature survey about the optimization techniques for design problems.
- 12. Find leakage inductance of transformer using FEM software





13. Find force on plunger using FEM software.

COURSE OUTCOMES_FEB18303_ COMPUTER AIDED DESIGN & DESIGN FOR ELECTRICAL ENGINEERING

- **CO-1:** Understand the basics and breath of Electrical Engineering as a field.
- **CO-2:** Explain the concepts related to computer aided design of electrical Induction motor.
- **CO-3:** Explain the concepts related to computer aided design of electrical Transformer.
- **CO-4:** Explain the concepts related to computer aided design of electrical synchronous motor.
- **CO-5:** Explain the concepts related to computer aided design of electrical generator.
- **CO-6:** Formulate and solve the optimum design problems with computers.

Course Outcomes		Expected Mapping with Programme Outcomes (1- Weak Correlation; 2- Medium correlation; 3- Strong Correlation)											
Outcomes	PO-1 PO-2 PO-3 PO-4 PO-5 PO-6 PO-7 PO-8 PO-9 PO-10 PO-11										PO-12		
CO-1	3	2	2	-	2	2	1	2	-	-	-	-	
CO-2	2	2	2	1	2	-	-	-	1	2	-	-	
CO-3	2	2	2	1	2	-	-	-	1	2	-	-	
CO-4	2	2	2	1	2	-	-	-	1	2	-	-	
CO-5	2	2	2	1	2	-	-	-	1	2	-	-	
CO-6	2	2	2	-	-	-	1	-	1	1	-	-	







FEB180304: PROJECT- II

Content:

Content: Student will select a topic for project work in consultation with the guiding teacher and/or expert from industries. The student will have to do literature survey & experimental work on that topic. At the end of the semester he/she will have to submit a report on his/her works. The student will present his/her topic in front of experts and staff. His/her performance will be assessed on the basis of his/her project report and presentation.

The assignment to normally include:

- 1. Survey and study of published literature on the assigned topic;
- 2. Working out a preliminary Approach to the Problem relating to the assigned topic;
- 3. Conducting preliminary Analysis/Modelling/Simulation/Experiment/Design/Feasibility;
- 4. Preparing a Written Report on the Study conducted for presentation to the Department;
- 5. Final Seminar, as oral Presentation before a departmental committee.

List of Open Source Software/learning website:

http://nptel.iitm.ac.in, World Wide Web, Google Search Engine etc.

COURSE OUTCOMES_FEB18304_ PROJECT- II

- **CO-1:** student manager will beable to choose an appropriate topic for study and will be able toclearly formulate& state a research problem.
- **CO-2:** For a selected research topic, student manager will be able tocompile the relevant literature and frame hypotheses for research asapplicable.
- **CO-3:** For a selected research topic, student manager will be able to plan aresearch design including the sampling, observational, statistical and operational designs if any.
- **CO-4:** For a selected research topic, student manager will be able to compile relevant data, interpret analyze it and test the hypotheses wherever applicable.





CO-5: Based on the analysis and interpretation of the data collected, student manager will be able to arrive atlogical conclusions and propose suitable recommendations on the research problem.

CO-6: Student manager will be able to create a logically coherent project report and will be able to defend his /her work in front of a panel of examiners.

Course	Expected Mapping with Programme Outcomes (1- Weak Correlation; 2- Medium correlation; 3- Strong Correlation)												
Outcomes	PO-1 PO-2 PO-3 PO-4 PO-5 PO-6 PO-7 PO-8 PO-9 PO-10 PO-11 F											PO-12	
CO-1	3	3	-	-	2	2	-	2	-	-	-	-	
CO-2	3	3	2	1	1	-	2	-	2	2	1	-	
CO-3	2	3	2	2	2	-	-	-	2	3	2	-	
CO-4	2	3	3	2	2	2	-	2	2	2	-	-	
CO-5	3	2	2	1	2	-	-	-	2	3	-	-	
CO-6	3	2	2	-	-	-	1	-	1	1	-	1	